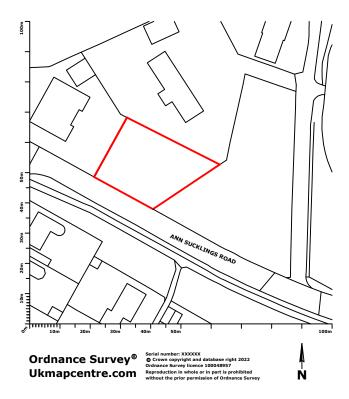
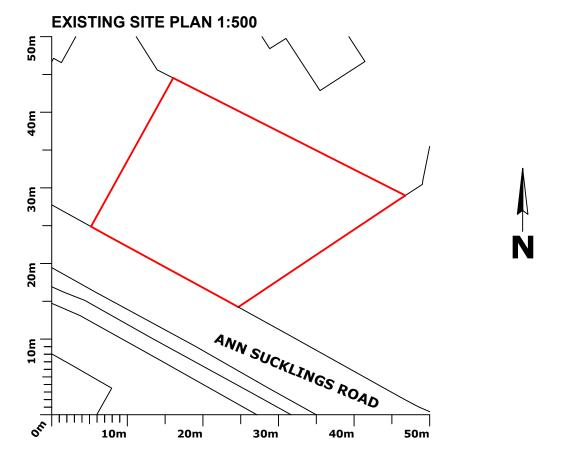
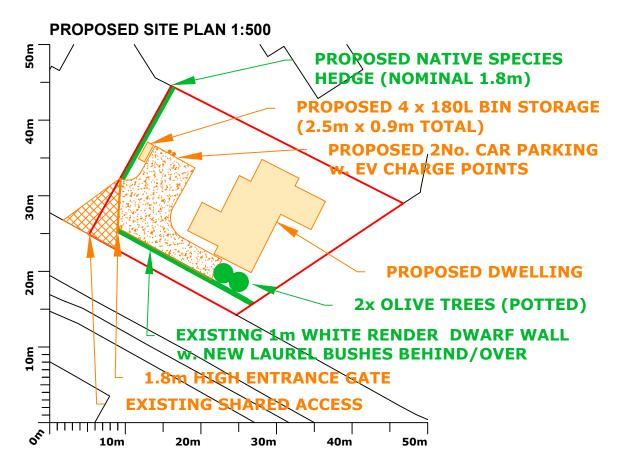
LOCATION PLAN 1:1250











The Furnace
The Maltings
Princes Street
Ipswich
Suffolk
IP1 1SB

t: 01473 407911

e: enquiries@planningdirect.co.uk w: planningdirect.co.uk

TITLE: Existing/Proposed: Site & Location Plans				
DATE: 20/10/23				
REF : 2717	DRAWING: 01			
SCALE: 1:1250/1:500		SHEET	SIZE: A3	
DRAWN BY: SH		CHECKED BY: NOH		
CONTACT: technical@planningdirect.co.uk				

self build dwelling (C3)

NOTES:

 Aerial map shown for reference only, scale is approximate to location plan @1:1250

OCCUPANCY: 2B/4P
GIFA: 193m² approx.
FOOTPRINT: 135m² approx.
SITE AREA: 648m² approx.