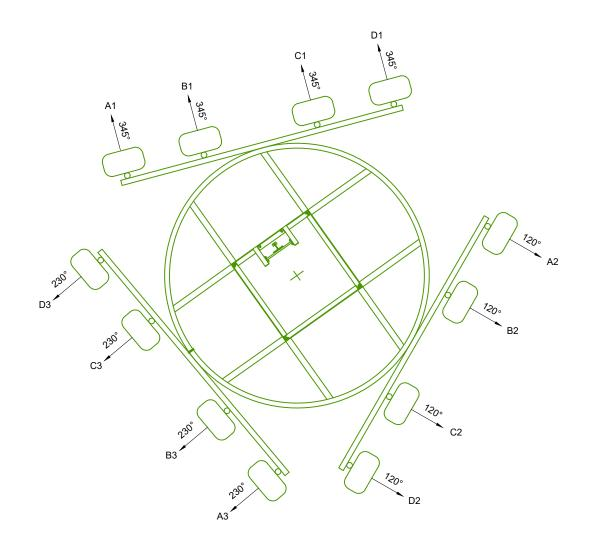


	,	a retrieval system or tra Mechanical, Photocop	©2020 Cellnex art of this publication may nsmitted in any form or b bying, Recording or other	y any means (E wise), without th	lectronic,
	$\sim$ L	writ	ten consent of the Comp	any.	
<u>^</u>	,		NOTES		
<u> </u>			JND SERVICE		
$/ 1$ N $\bigtriangledown$			ERVICES ARE IND		
		TO ANY DEVELOP			
	,	DRAINAGE			
	1	DUCTS			
		FEEDERS FENCE PLAN	^	~	
		GAS			
			ECTION - EARTHIN	G	
	,	POWER			
$\frown$	:	SERVICES UNKNO	WN		
		TELECOMS WATER			
$\sim$					
	$\sim$				
			RANGEMENTS	3	
	、  '	KEYS:- ARQIVA G	ATE KEY	A	
/	$\sim$				
/		B KEY		$\Delta$	
/		C KEY		3	
/				4	
		LEGGE KE	= 1	<u> </u>	
			D TO CONFIRM A		S FOR
/ / \	、 I'	REMAINING ROOM	IS AND SITE ENTR	ANCE	
/ _	> 1				
	/				
	/				
' _ /					
	Ì				
7					
/	_ /				
/					
	/				
/	′ ⊦	0	0		
/	!	CELL No.	S5_22a	1	
	/	PROJ No	_		
	/				
/ /	′ ŀ	PROJ No			+
		D STUB TO	WER	JI	м
/ ~	<_				+
/		PROJ № C STUB TC	WER	JI	м
/	L				
/	Г	PROJ No		Τ.	
/		B STUB TO	DVVER	JI	VI
/	F	PROJ No			+
/		A PLANNIN	IG	JI	м
/	L				
/		ISS RE	VISION	DATE DF	RN APP
< /	Г			-	
<u> </u>		0		201	
$\forall$			eline	A.	
/		driving	g telecom connectiv	ity	
/			CELLNEX UK		1 1 4 7
/		NT, 41H FLOOR, 2 E	BLAGRAVE STREET, F Tel. 020 4526 8553	LADING, RG	THT
/	F	SITE NO S5	22		
$\checkmark$			—		
/		HIGHCROF			
,	/  I	HIGHCROF	T VILLAS		
_ /	li	BRIGHTON			
<u> </u>		BN1 5PS			
	!'	DINI UFO			
$\sim$	Γ	NGR 5	30189 10599	95	
[	-	-			
	L	OS GRID			
		TITLE			
<u> </u>	$\sim 1$	SITE PLAN			
$\sim$		EXISTING			
$\sim$					
>					
/	F	SCALE 1:2	200		
				-	10.5
	L	DRAWN	JM	26/05	/22
	Г	APPROVED	JM	26/05	/22
		DRG No.	Sheet	1 of 1	Rev
/ /					_
/		S5_22 <i>-</i>	00-000 <b>-</b> N	ID001	D

A3



A3



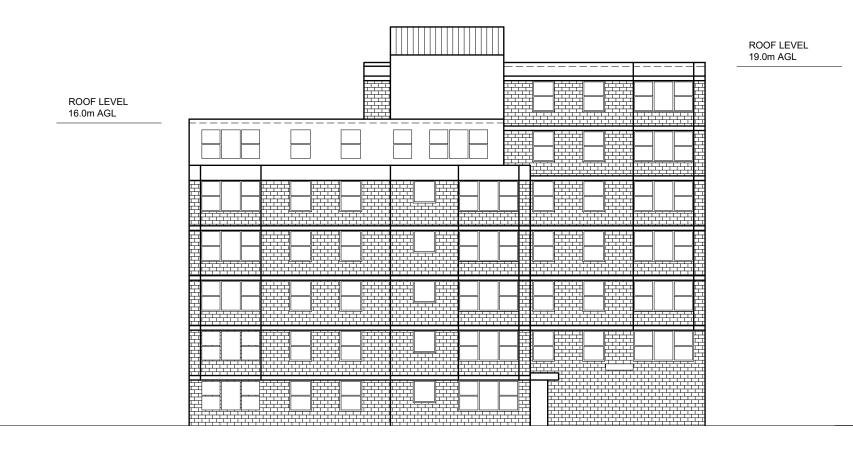
## PROPOSED ANTENNA PLAN AT +25.00m AGL SCALE 1:50

0 0.5m 1m 2m

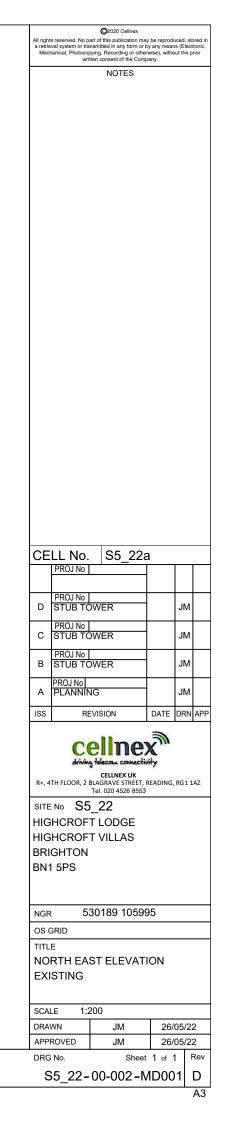
EQUIPMENT CABINET SCHEDULE							
ID No	EQUIPMENT	MANUFACTURER	DIMENSIONS (WxDxH) mm	COLOUR	LOCATION	STATUS	COMMENTS
CAB 1	PSU CABINET (x4)	TBC	770x770x2100	RAL 6009	ROOFTOP GRIILAGE	PROPOSED	
CAB 2	TX CABINET (x4)	TBC	770x770x2100	RAL 6009	ROOFTOP GRIILAGE	PROPOSED	
CAB 3	RADIO CABINET (x4)	TBC	770x770x2100	RAL 6009	ROOFTOP GRIILAGE	PROPOSED	-
CAB 4	RADIO CABINET (x4)	TBC	770x770x2100	RAL 6009	ROOFTOP GRIILAGE	PROPOSED	

THIS DRAWING HAS BEEN PRODUCED FROM INFORMATION OBTAINED FROM SITE SURVEY ON 30/03/22. PHOTOS ARE AVAILABLE.

©2020 All rights reserved. No part of this pub a retrieval system or transmitted in at Mechanical, Photocopying, Record written consent of	lication may be reproduced, stor ny form or by any means (Electro ing or otherwise), without the pri	onic.			
UNDERGROUND SE UNDERGROUND SERVICES	NOTES UNDERGROUND SERVICES UNDERGROUND SERVICES ARE INDICATIVE ONLY. POSITIONS SHOULD BE CONFIRMED ON SITE PRIOR				
DRAINAGE DUCTS FEEDERS					
POWER					
ACCESS ARRANGE	MENTS				
ARQIVA GATE KEY	A				
B KEY C KEY	<u>/2</u>				
LEGGE KEY	<u>/3</u>				
SURVEY REQUIRED TO COL	NFIRM ACCESS KEYS F	OR			
CELL No. S5	_22a				
PROJ No					
D STUB TOWER PROJ No C STUB TOWER	JM				
PROJ № B STUB TOWER	JM				
PROJ No A PLANNING	JM				
ISS REVISION	DATE DRN	APP			
CELINEX UK CELINEX UK R+, 4TH FLOOR, 2 BLAGRAVE STREET, READING, RG1 1AZ TEI. 020 4526 8553 SITE No S5_22 HIGHCROFT LODGE HIGHCROFT VILLAS BRIGHTON					
NGR 530189 105995 OS GRID					
TITLE SITE PLAN PROPOSED					
SCALE 1:50 DRAWN JN	1 26/05/22	2			
APPROVED JI					
DRG No. Sheet 2 of 2 Rev					
S5_22-00-00	01 <i>-</i> MD001  [	ן נ			

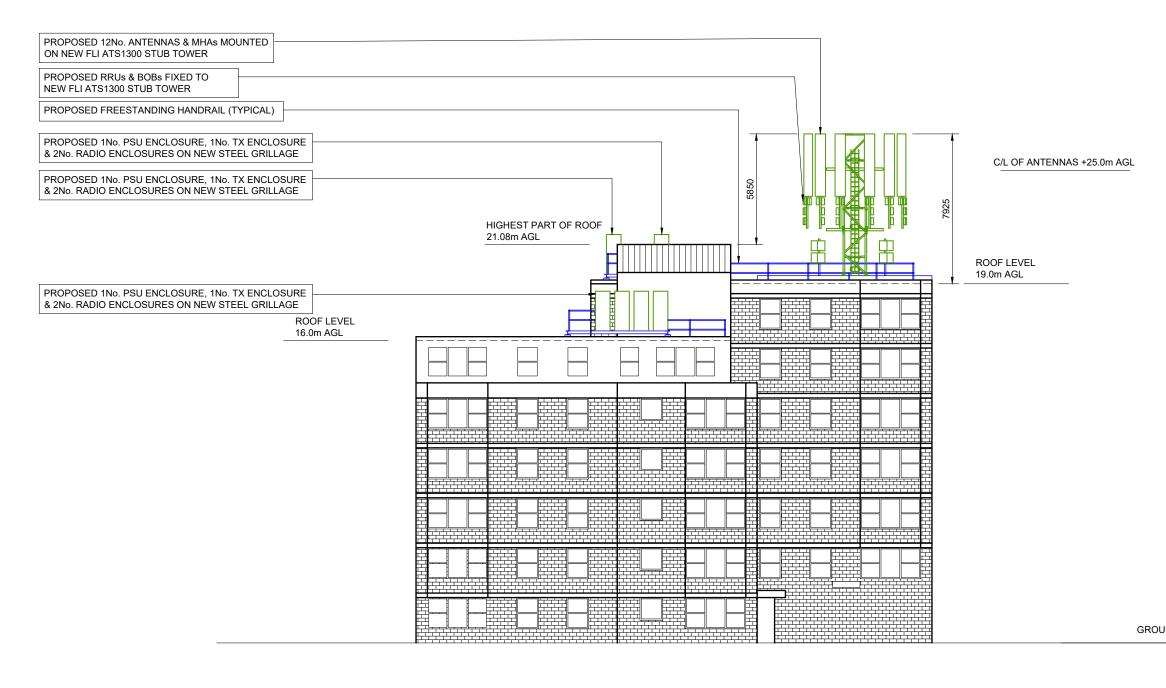


THIS DRAWING HAS BEEN PRODUCED FROM INFORMATION OBTAINED FROM SITE SURVEY ON 30/03/22. PHOTOS ARE AVAILABLE.



GROUND LEVEL

0 1m 5m 10m





uced, sto ns (Electric out the pr	ronic,
ns (Electric)	ronic, fior
] ]	
JM	
•	
JM	
JM	
JM	
DRN	APP
PC1 4	۸ <b>7</b>
, ngi 1	42
_	-
/05/22	2
/05/22	
/05/22	
/05/22 1 F	2





	©2020 Cellnex
	All rights reserved. No part of this publication may be reproduced, stored in a retrieval system or transmitted in any form or by any means (Electronic,
HIGHCROFT VILLAS	Mechanical, Photocopying, Recording or otherwise), without the prior written consent of the Company.
STROFT VILL	
, ILLAS	NOTES
)	
$1 \qquad \frown$	
	CRANE SET DOWN AREA
′	
/	
/	
/	
/	
/	
Ι ζ	
/ / /~	
/ /	
/ /	
1 5	
/	
. /	
$\sim$	
/	
/	
/	
/	
/	
/	CELL No. SE 22a
/	CELL No. S5_22a
/	PROJ No
/	PROJ No
/	D STUB TOWER JM
/	
/	
/	C STUB TOWER JM
/	PROJ No
/	B STUB TOWER JM
/	
/	PROJ No
/	A PLANNING JM
. /	
<u> </u>	ISS REVISION DATE DRN APP
7	
/	cellnex <sup>w</sup>
2	driving telecom connectivity
	CELLNEX UK R+, 4TH FLOOR, 2 BLAGRAVE STREET, READING, RG1 1AZ
	Tel. 020 4526 8553
	SITE No S5 22
	—
$\sim$	HIGHCROFT LODGE
<u> </u>	HIGHCROFT VILLAS
	BRIGHTON
$\sim$	BN1 5PS
$\sim$	
$\sim$	
$\rightarrow$	
/	NGR 530189 105995
/	OS GRID
/	
/	TITLE
/	LEASE PLAN
/	
/	
/	
	SCALE 1:200
DEMISE AREA	DRAWN JM 26/05/22
41.25m <sup>2</sup>	APPROVED JM 26/05/22
ACRES	DRG No. Sheet 1 of 1 Rev
HECTARES	S5_22-00-006-MD001 D
	A3
	A3