

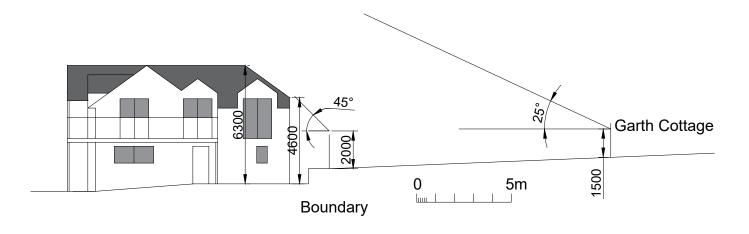
Materials:

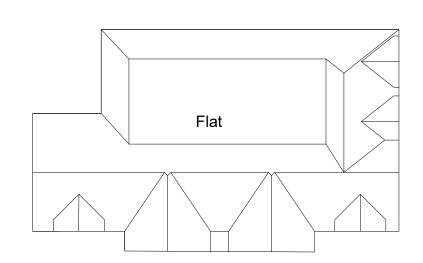
GF walls as ex stone and render FF extended walls in smooth render coloured to match stone

Roof in slate and flat section in GRP or EPDM

Door and Window Frames in timber and clear finish

Balcony main structure in steel, with timber handrail and glass panels



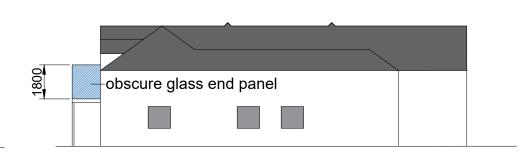


East Elevation 1:200 ref AC Householder Development PAN 2016

Roof Plan1:200







DO NOT SCALE FROM THIS DWG FOR CONSTRUCTION REV Α 2023.315.5 26.6.23

Proposed Elevations

Lochside Lodge, Forfar DD8 1PU

G.Bertie

DAVID WREN ARCHITECT LTD 07881 400919 info@davidwrenarchitect.co.uk

