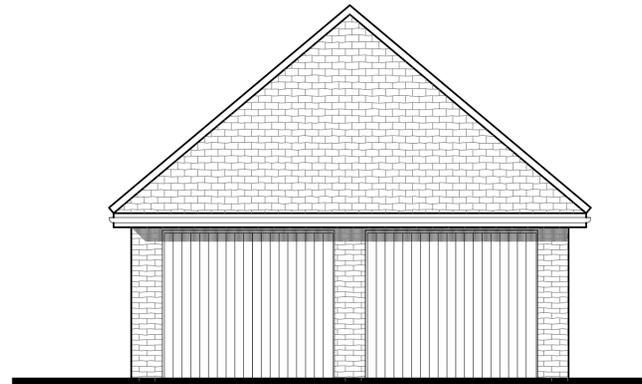


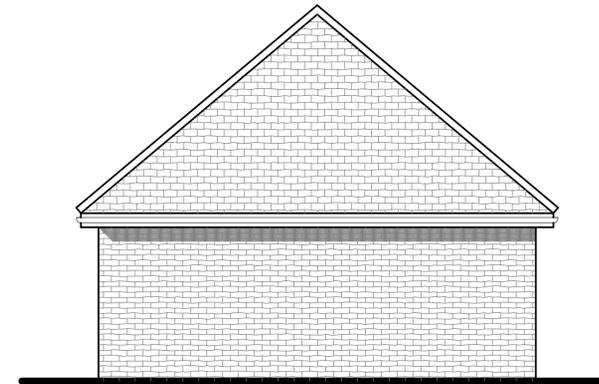
Elevational Materials
 Walls :- Facing bricks
 Roof :- Slate



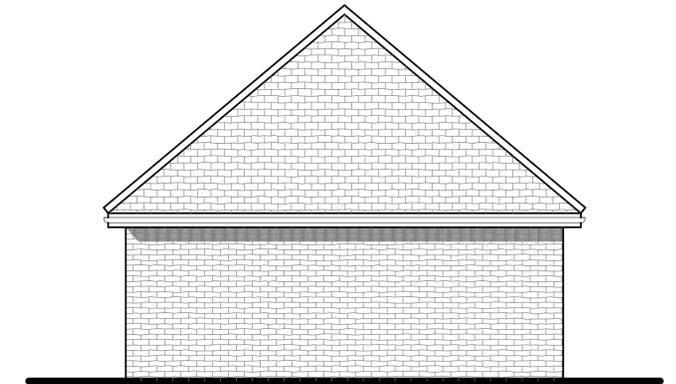
Front Elevation



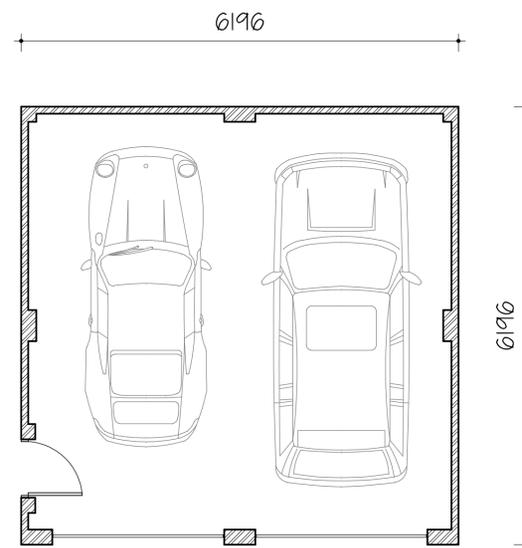
Side Elevation



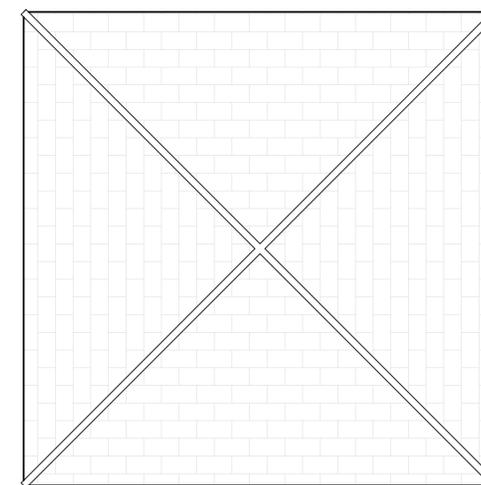
Rear Elevation



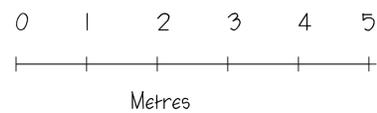
Side Elevation



Plan



Roof Plan



MONARCH
 Design and Build Ltd

9 Bury Lane
 Bramfield
 Hertfordshire
 SG14 2QL
 Tel: 01992 500008
 Mobile: 07812 243399
 Email: nethankins@hotmail.com

Project
 Proposed new dwelling
 Land adjacent to :-
 Little Ravenscourt
 Amwell Hill
 Great Amwell

Drawing Title
 Proposed Garage Plans
 and Elevations

Scale 1/50 @ A1	Date Nov 2023	Drawn by NH
--------------------	------------------	----------------

Drawing No. NH/1018/08	Rev.
---------------------------	------