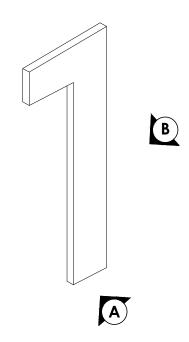
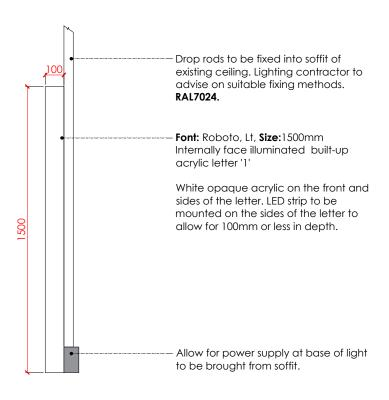


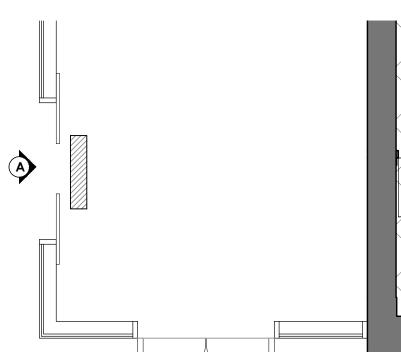
ILLUMINATED '1' SIGNAGE ELEVATION A @ 1:20



ILLUMINATED '1' SIGNAGE @ NTS



ILLUMINATED '1' SIGNAGE ELEVATION B @ 1:20



ILLUMINATED '1' SIGNAGE LOCATION PLAN @NTS



ILLUMINATED '1' SIGNAGE EXTERNAL VISUAL

NOTES:
This drawing is the property of Form Design
Consultants and should not be replicated without
their permission.
The Main Contractor is responsible for the
coordination of the construction on site. Contractors
must verify all dimensions before commencing and
seek clarification or notify Form Design Consultants if
site discrepancies are noted. Contractors must not
scale from this drawing.

Drawing Status	
Information	
Approval	
Warrant	
Planning	
Tender	
Contract	
Construction	
Record Drawing	

Patrizia, 166 Sloane Street London SW1X 9FQ

Apex 1 & 3 Receptions, Bike Stores and Parking and Terrace Areas

Apex 1 Illuminated Signage Elevations

Scale:		Date:	
1:20	@ A3	08.11.23	
Drawn By: KM		Checked By:	
Drawing No:			Revision:
13565.AD	.02		0



Tel: +44 (0)131 602 7003