


170 – Common Beech – Pollard tree to 10m for habitat




148 – Common Beech – Possible pollard to 10m for habitat



G13 – Fell three ash trees from group




169 – Common Beech – Pollard tree to 10m for habitat



185 – Common Ash – Pollard to 7m



145 – Monterey Pine – Branch to be removed as maintenance of works



175 – Common Ash – Pollard to 6 m






189 – Common Beech – 3m reduction, especially limb over road



143 – Monterey Pine – Branch to be removed as maintenance works



G5 – Ash – coppice if area is in general use- heavily used by walkers.



172- Common Ash – Pollard to 6m - I could not work out which tree this was, pictured is the only tree that seems to be at this location and not sure how could be pollarded to 6m, can we leave it out?



185a – Common ash – Fell as by road side



G9 – Common Ash – Fell 4 stems asap