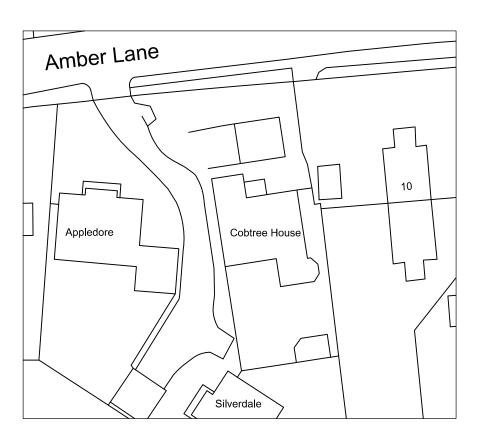
Metres 0 5 10 15 20 25 30 35 40 45 50 55 60 65 70 75 80 85 90 95 100

Metres 0 | 2 3 5 | 0 | 15 20 25 30 VISUAL SCALE (Metric) 1-500

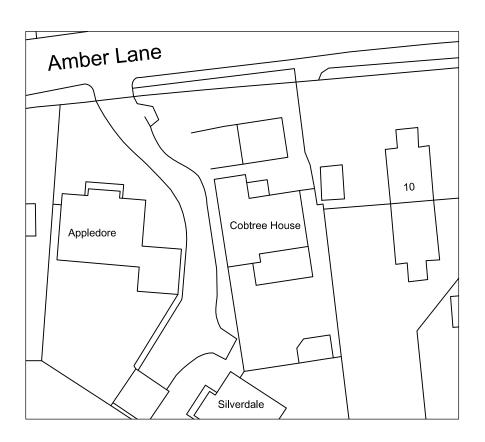


SITE LOCATION PLAN - Scale 1:1250





SITE BLOCK PLAN as existing - Scale 1:500



SITE BLOCK PLAN as proposed - Scale 1:500

## Notes

Do not scale for construction purposes.

Check all dimensions and levels on site before commencing work or preparing any shop drawings and report any discrepancies to avoid abortive work.

This drawing and design are the copyright of the Architects and must not be copied or reproduced either in whole or in part without prior permission from D C Hudson \$ Partner LLP.

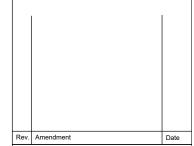
All materials, components and workmanship are to comply with the requirements of the latest relevant British Standard Code of Practice and appropriate manufacturer's' recommendations.

All work is to be carried out to the satisfaction of the Local Authority and to comply with the current Building Regulations.

This drawing is to be read in conjunction with the standard specification and preliminary items prepared by D C Hudson and Partner LIP together with the appropriate details.

## CDM Regulations 2015

It is assumed the information contained in this drawing will be constructed and carried out by a competent contractor or skilled person, familiar with this type of work and provided they have the skills, knowledge, experience and the organisational capability necessary to carry out those roles, in a way that secures health and safety and CDM complianace.



Drawing Title

SITE LOCATION PLAN EXISTING AND PROPOSED BLOCK PLANS

## Proj

COBTREE HOUSE AMBER LANE CHART SUTTON KENT. ME I 7 3SE

Client

Mr R & Mrs J PARKER

Scale AS NOTED @ A3

Date
DEC 2023

## D Galudson & Partner LLP Chartered architects



The Doctors House Royal British Legion Village Hall Road Aylesford Kent ME20 7QX

Tel: (01622) 791189

E-mail: info@dchudson.co.uk Web: www.dchudson.co.uk

Drawing Number

2431/01

THIS DRAWING IS COPYRIGHT