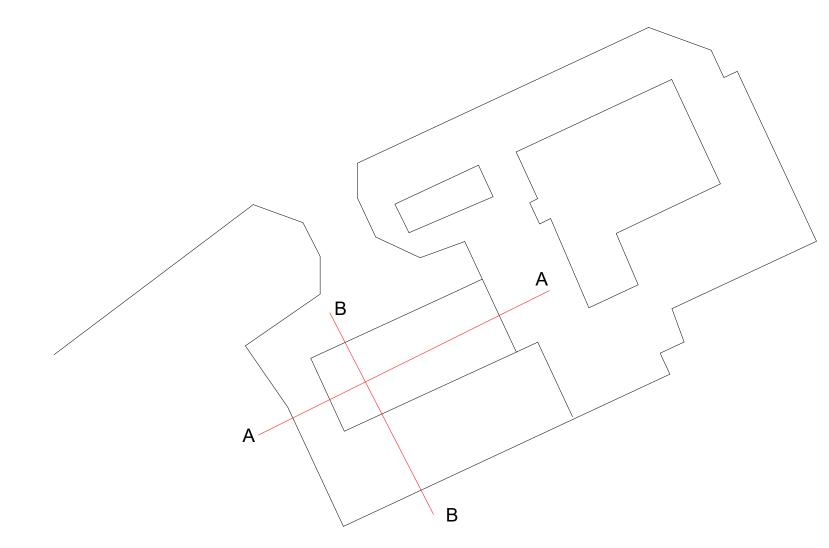


Section A 1: 100

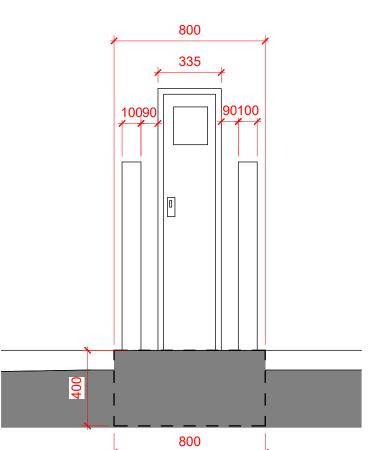
EV chargers, bollards and concrete bases not installed behind parking spaces on southern boundary.
Please see drawing LGNHB-HALSC-XX-DR-A-9015 to show site restrictions in this area and dimensions from back of car parking space to boundary fence for future installation 6000 4800 4800 6000 4800 Boundary Parking space Parking space Parking space

Section B

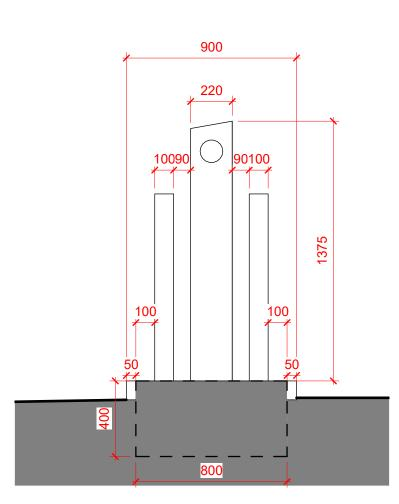
1:100



Key 1 : 500



Front Section 1:20



Side Section

1:20

As per supplier information

Copyright Halliday Clark Limited ©

The details shown on this drawing are confidential and the drawing is the exclusive property of Halliday Clark Limited. No use, copy or disclosure of the drawing may be made without our permission and it is to be returned to Halliday Clark Limited when required. Halliday Clark Limited take no responsibility for the use of this drawing for any purpose other than for that which it was intended.

All dimensions are in millimeters unless stated otherwise.

All dimensions should be verified on site prior to commencement of

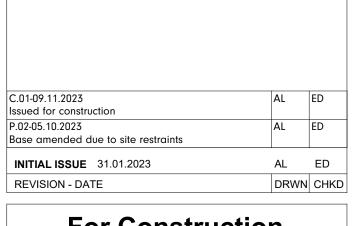
works.

Do not scale from this drawing.

All works must be in accordance with British Standards, EC Standards, Health & Safety at work act & all other relevant regulations & Bye Laws.

Any discrepancies should be brought to the attention of Halliday Clark Limited.

NOTES



For Construction

Seacroft Crescent Seacroft, Leeds LS14 6PG



EV charging section

Scale As indicated @ A1 Rev C.01 HALLIDAY CLARK ARCHITECTS T 01943 604 123 E info@hallidayclark.co.uk W hallidayclark.co.uk

Dwg. No. LGNHB-HAL-SC-XX-DR-A-9013