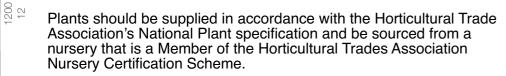
	1:50 & 1:500				1:1250 & 1:2500													
/	0	1	2	3	4	5m		10	20	30	40	50	60	70	80	90	100	110 120m
di i	0	10	20	30	40	50m	0	20	40	60	80	100	120	140	160	180	200	220 240m

## **Planting Specification**

## **Chosen Species:**

600 16

8m



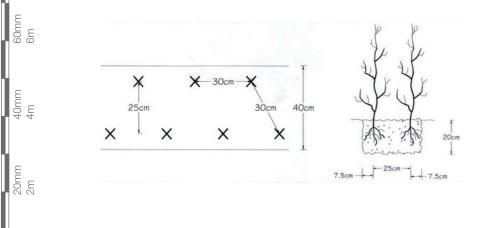
00000 Hedgerow to be 60-90cm high stock & tree planting specimens 'standard' size.

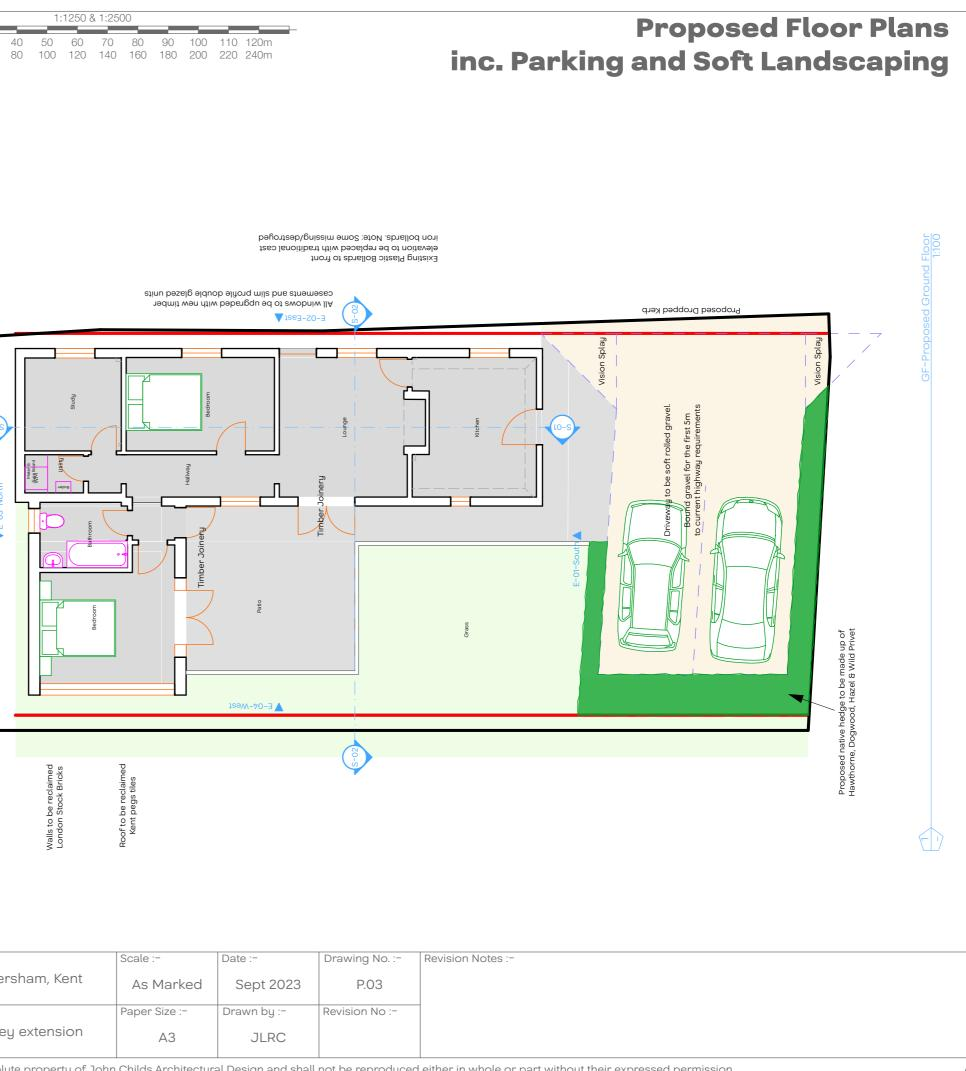
## **Ground Preparation & Planting Specification:**

6 4 Planting to take place between October and March at any time that ground condition is not frozen.

A 1m wide weed free strip is to be created through ploughing or digging (unless a specific need to use systemic herbicide is identified on site). Plant in trenches large enough to take full spread of roots (20cm depth x 40cm width). Back fill with a previously prepared mixture of topsoil excavated from the pit, together with suitable compost and additional topsoil as required. Plant in a double staggard row approximately 20cm apart in an even fachion 00 double staggered row approximately 30cm apart in an even fashion as per illustration below.

Mulch the base of the hedge with a 50-75mm layer of composted bark to stop weed growth and retain moisture in the soil and protect plants from damage by using protective rabbit guards (tubes or spiral).





	/Users/jonathanchilds/Documents/WORK/*JCA/*Projects/Current Jobs/Tollhouse Cottage, Faversham/Tollhous	se Cottage, Faversham inc. bathroom and utility 4.pln							
	$\frown$	Address :-	Scale :-	Date :-	Drawing No. :-	Revision Notes :-			
	J A ARCHITECTURAL	Tollhouse Cottage, North Street, Faversham, Kent	As Marked	Sept 2023	P.03				
		Project :-	Paper Size :-	Drawn by :-	Revision No :-				
	DESIGN	Addition of glass link and single storey extension	A3	JLRC					
www.johnchilds.com 01622 812868		The copyright in this plan shall be the absolute property of John Childs Architectural Design and shall not be reproduced either in whole or part without their *All measurements to be checked on site prior to any works undertaken*							