


Site Plan 1:500



This drawing is the copywright of KP & Co Ltd. and should not be copied or reproduced without written consent. All dimensions are to be checked on site prior to fabrication and KP & Co Ltd. to be notified of any discrepancy. Do not scale from this drawing.

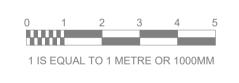
Revisions:



1:50

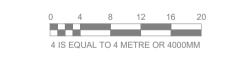


1:100



1:200 0 2 4 6 8 10 2 IS EQUAL TO 2 METRE OR 2000MM

1:50



1:1250



Pro

Glebe Croft Marley Road Harrietsham ME17 1BS

Mr P Russell

Title Site & Block Plans

Scales Paper Size
1:500 A1

Drawn Checked WH

Drawing No.