www.jinkosolar.com



Tiger Neo N-type 54HL4R-B 420-440 Watt

ALL-BLACK MODULE

N-Type

Positive power tolerance of 0~+3%

IEC61215(2016), IEC61730(2016)

ISO9001:2015: Quality Management System

ISO14001:2015: Environment Management System


ISO45001:2018 Occupational health and safety management systems

Key Features



SMBB Technology

Better light trapping and current collection to improve module power output and reliability.





Hot 2.0 Technology

The N-type module with Hot 2.0 technology has better reliability and lower LID/LETID.



PID Resistance

Excellent Anti-PID performance guarantee via optimized mass-production process and materials control.



Enhanced Mechanical Load

Certified to withstand: wind load (2400 Pascal) and snow load (5400 Pascal).



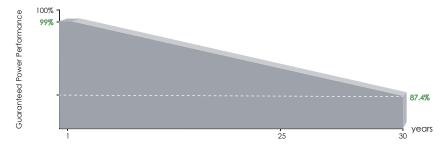
Durability Against Extreme Environmental Conditions

High salt mist and ammonia resistance.





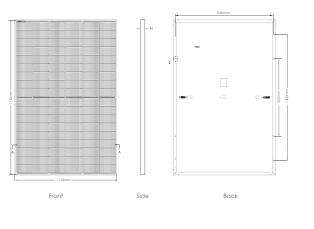
LINEAR PERFORMANCE WARRANTY

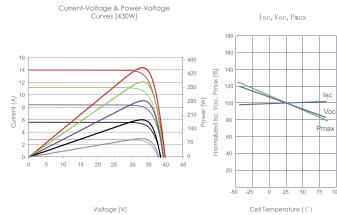


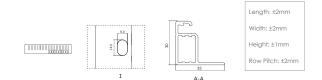
- 25 Year Product Warranty
- **30** Year Linear Power Warranty
- 0.40% Annual Degradation Over 30 years

Engineering Drawings

Electrical Performance & Temperature Dependence







*This tolerance range applies only to the four-angle distance of the module as indicated above

Packaging Configuration

(Two pallets = One stack)

4

36pcs/pallets, 72pcs/stack, 864pcs/ 40'HQ Container

Mechanical Characteristics							
Cell Type	N type Mono-crystalline						
No. of cells	108 (6×18)						
Dimensions	1762×1134×30mm (69.36×44.65×1.18 inch)						
Weight	22 kg (48.50 lbs)						
Front Glass	3.2mm,Anti-Reflection Coating, High Transmission, Low Iron, Tempered Glass						
Frame	Anodized Aluminium Alloy						
Junction Box	IP68 Rated						
Output Cables	TUV 1×4.0mm ⁺ (+): 400mm , (-): 200mm or Customized Length						

SPECIFICATIONS	

Module Type	JKM420N-54HL4R-B		JKM425N-54HL4R-B		JKM430N-54HL4R-B		JKM435N-54HL4R-B		JKM440N-54HL4R-B	
	STC	NOCT	STC	NOCT	STC	NOCT	STC	NOCT	STC	NOCT
Maximum Power (Pmax)	420Wp	316Wp	425Wp	320Wp	430Wp	323Wp	435Wp	327Wp	440Wp	331Wp
Maximum Power Voltage (Vmp)	32.16V	29.95V	32.37V	30.19V	32.58V	30.30∨	32.78V	30.50∨	32.99V	30.73V
Maximum Power Current (Imp)	13.06A	10.55A	13.13A	10.60A	13.20A	10.66A	13.27V	10.72A	13.34A	10.77A
Open-circuit Voltage (Voc)	38.74V	36.80V	38.95V	37.00V	39.16V	37.20V	39.36V	37.39V	39.57V	37.59V
Short-circuit Current (Isc)	13.51A	10.91A	13.58A	10.96A	13.65A	11.02A	13.72A	11.08A	13.80A	11.14A
Module Efficiency STC (%)	21.02%		21.27%		21.52%		21.77%		22.02%	
Operating Temperature(°C)	-40°C~+85°C									
Maximum system voltage	1000VDC (IEC)									
Maximum series fuse rating	25A									
Power tolerance	0~+3%									
Temperature coefficients of Pmax	-0.30%/°C									
Temperature coefficients of Voc	-0.25%/°C									
Temperature coefficients of lsc	0.046%/°C									
Nominal operating cell temperatu	ng cell temperature (NOCT) 45±2°C									

NOCT: Irradiance 1000W/m²

*STC: 👾 Irradiance 1000W/m² 🚺 Cell Temperature 25°C

Cell Temperature 25°C <</td>

Ambient Temperature 20°C

AM=1.5

AM=1.5

Wind Speed 1m/s