-Glazed top light

White painted frame

inserted and fixed

between existing stone arch

-Glazed panels

-Outline of proposed

Outward opening timber fire exit door

with push bar

wall lining

-----

—Glazed top light

White painted frame

inserted and fixed

between existing stone arch

—Glazed panels

—Timber Mullions

wall lining

—Timber panels

—Level access disable threshold

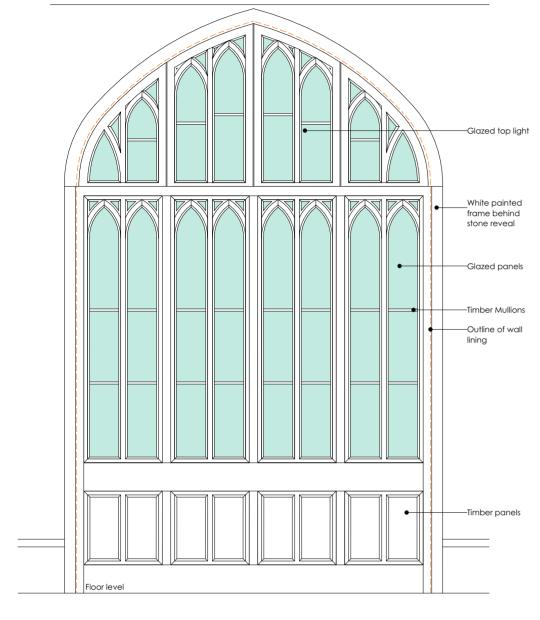
under fire door

Stone cill with drainage runoff to slot drain ant end of platt

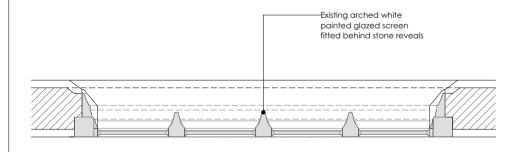
Door Threshold Detail

-Outline of proposed

Outward opening timber fire exit door

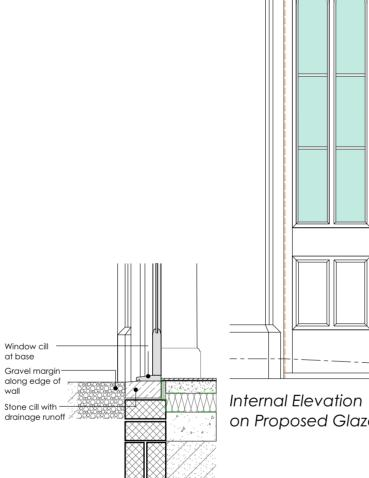


Internal Elevation on Existing GLazed Screen

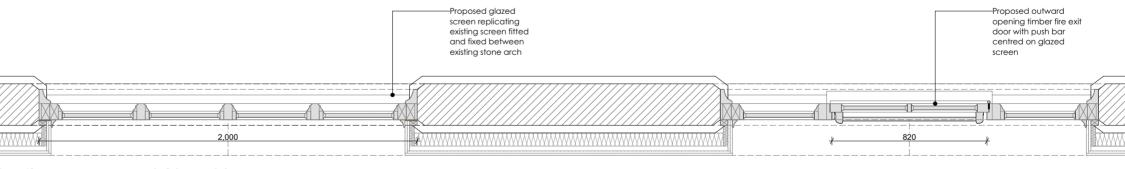


Section on Existing GLazed Screen





on Proposed Glazed Screens



Outline of extended ceiling over corridor

-Glazed top light

White painted frame

inserted and fixed

between existing stone arch

-Glazed panels

-Outline of proposed

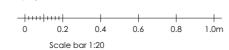
Proposed glazed screen replicating existing screen fitted and fixed between existing stone arch

wall lining

Finished Floor level

Section on Proposed Glazed Screens

Proposed Timber Glazed Screen Details 1:20



Threshold Detail

© This drawing, its contents, and all information contained therein is protected by copyright. It may be used once only for its intended purpose under a contract with McKenzie Strickland Associates, but specifically not for any other use or purpose. This drawing is for Planning/Warrant/Tender\* purposes only and does not constitute a construction issue drawing. All setting out dimensions and levels are indicative and are subject to detailed site survey and site conditions. The Client is responsible for ensuring that Building Control and construction drawings are carried out. All dimensions are to be checked on site.

23 Bank Street, Abe

dand Associates		e: info@msa-architects.com				
erfeldy PH15 2BB, T: 01887 829 228		159 Dunkeld Road, Perth, PH1 5AS, T: 01738 445 983		All Contents Copyright All Rights Reserved		
	JOB TITILE: Taymouth Castle - Main Tower and West Wing					
	DRAWING TITLE: Existing and Proposed Screen Details			DRAWING STATUS: PLANNING	DRAWN BY:	CHECKED BY:
	DRAWING NUMBER: 1172.010/PL/014		SCALE: 1:20 @A2	REVISION:	DATE: June 2022	

REV DATE DESCRIPTION
A 09/01/24 Scale bar added and text updated