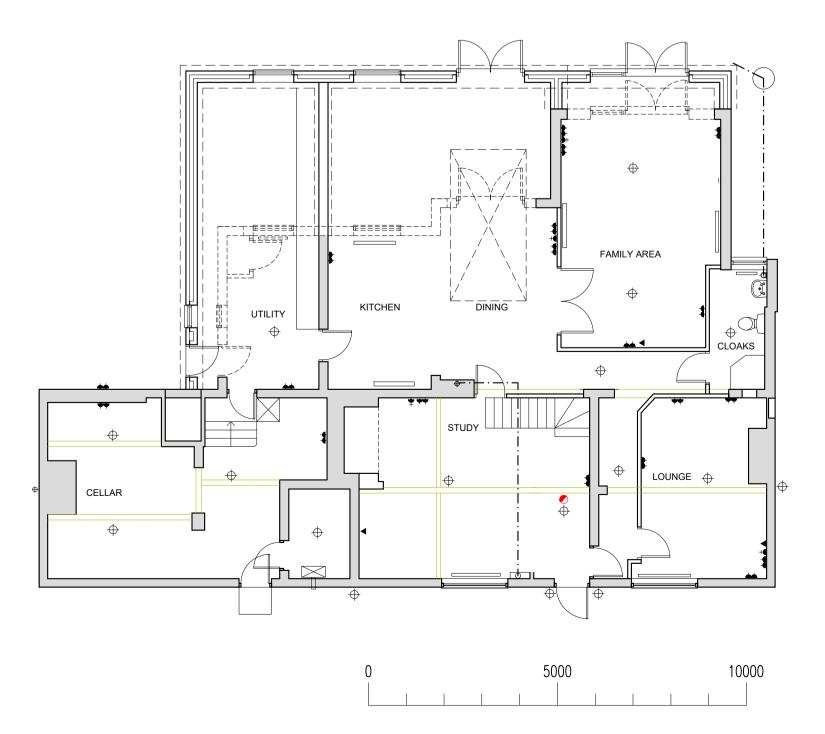


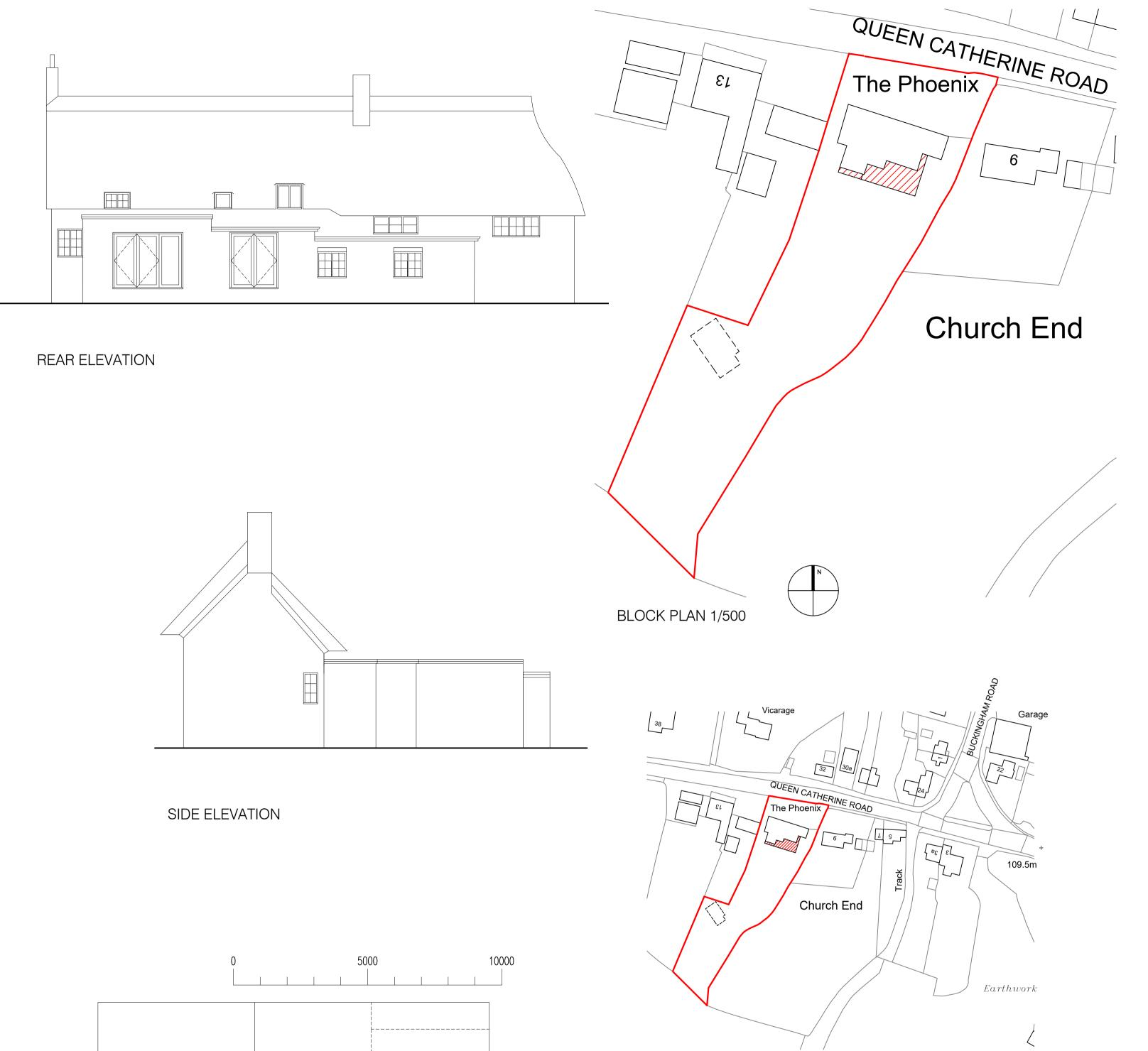
FRONT ELEVATION

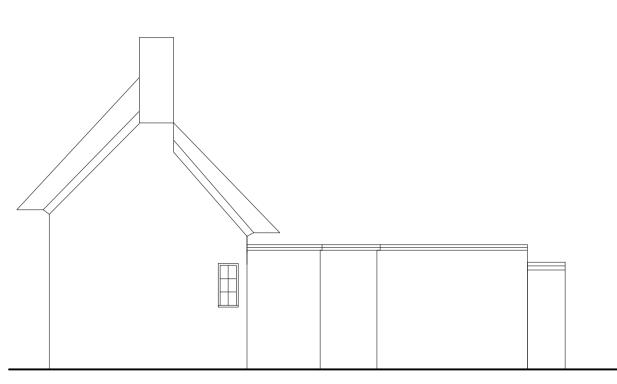


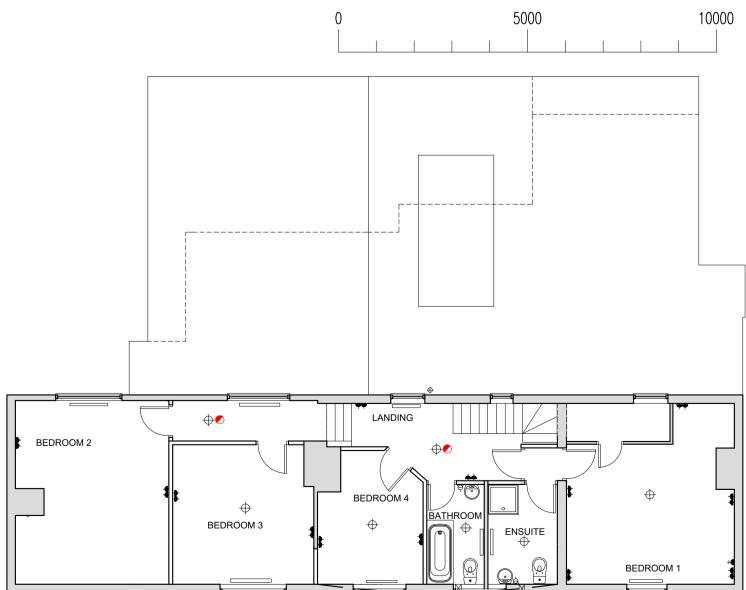
SIDE ELEVATION



GROUND FLOOR PLAN







## SITE LOCATION PLAN 1/1250

REV.	DATE	DRAW	N

## ANTONY THOMPSON

ARCHITECTURAL SERVICES

48, ST, JAMES CLOSE, hanslope, MILTON KEYNES, MK19 7LF. EMAIL:ATARCHSERV@GMAIL.COM MOB: 07740099717

I, installed, inspected TITLE: PLANS AND ELEVATIONS AS PROPOSED	A1
CLIENT DATE	DRAWN
MR M BAND 13.01.24	AT
PROJECT JOB No.	SCALE
PROPOSED SINGLE STOREY REAR EXTENSION 361	1:10
out of 4 to take low AT: THE PHOENIX	REV.
QUEEN CATHERINE ROAD, STEEPLE CLAYDON UWG NO. BUCKS	A

## NOTES:

1) All new electrical work is to be designed, and tested in accordance with BS7671:2008 (I.E.E Wiring Regulations 17th Edition)

2) Electrical layout to clients specification

3) Lighting layout to clients details and 3 out energy light bulbs.

Figured dimensions to be used in preference to scaled sizes. All dimensions must be checked by contractor before commencing work on site. No deviation from this drawing will be permitted without the written consent of the architect.