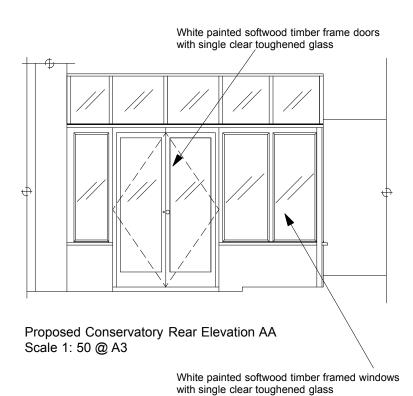
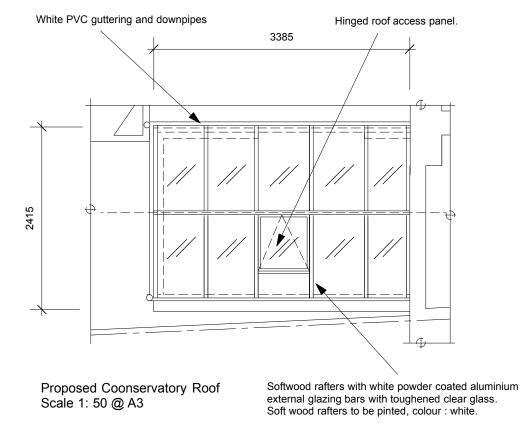
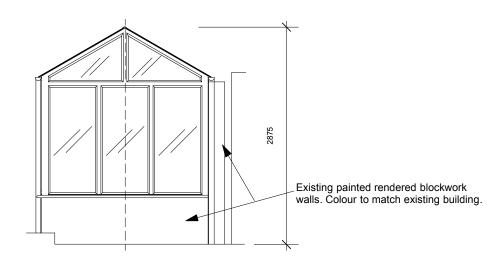


Proposed Conservatory Plan

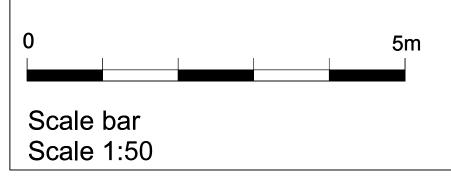
Scale 1: 50 @ A3








Proposed Coonservatory Rear Elevation BB Scale 1: 50 @ A3





COPYRIGHT

All site dimensions and levels to be verified by contractors and subcontractors on site prior to

contractors and subcontractors on site prior to manufacture
Do not Scale from this drawing
To be read in conjunction with all other drawings and contract documentation
Contractor to refer to all relevant consultants

Contractor to refer to all relevant consultants and engineers drawings throughout the course of the works All works to comply to local authority requirements Any errors, dimensional discrepancies or omissions to be reported to architect prior to manufacture Drawing is for design intent only