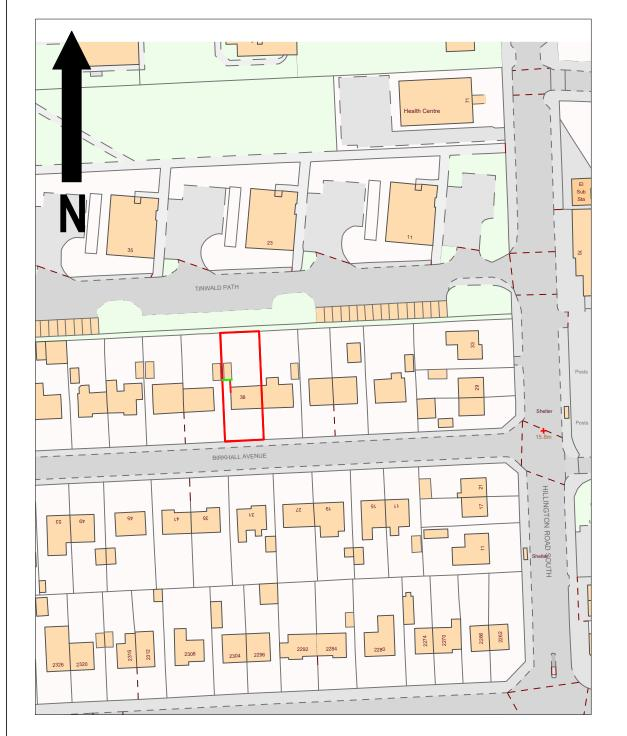
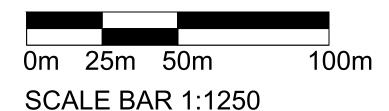
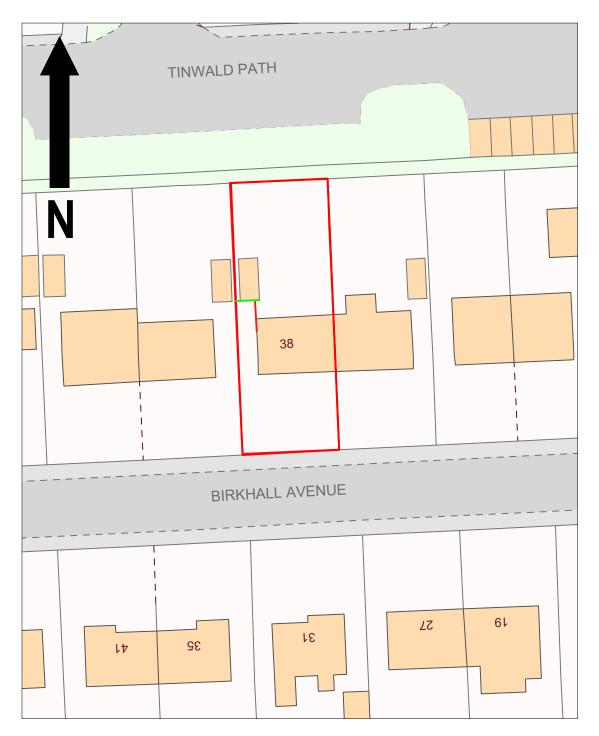
RED LINE DENOTES BOUNDARY




LOCATION PLAN - SCALE 1:1250





BLOCK PLAN - SCALE 1:500



The contractor/subcontractors and suppliers are to verify all dimensions and levels on site prior to making fabrication drawings or commencing manufacture.

2. Do not scale from this drawing, only use figured dimensions.

3. All works to conform to relevant British Standards.

 When required this drawing is to be read in conjunction with all relevant design drawings and specifications.

Mr R. McKelvie

38 Birkhall Avenue Glasgow G52 2PN

Location and block plans

Planning application

CAMLEM Date

CAMLEM Nov. 2023

Drawing No. Revision

101