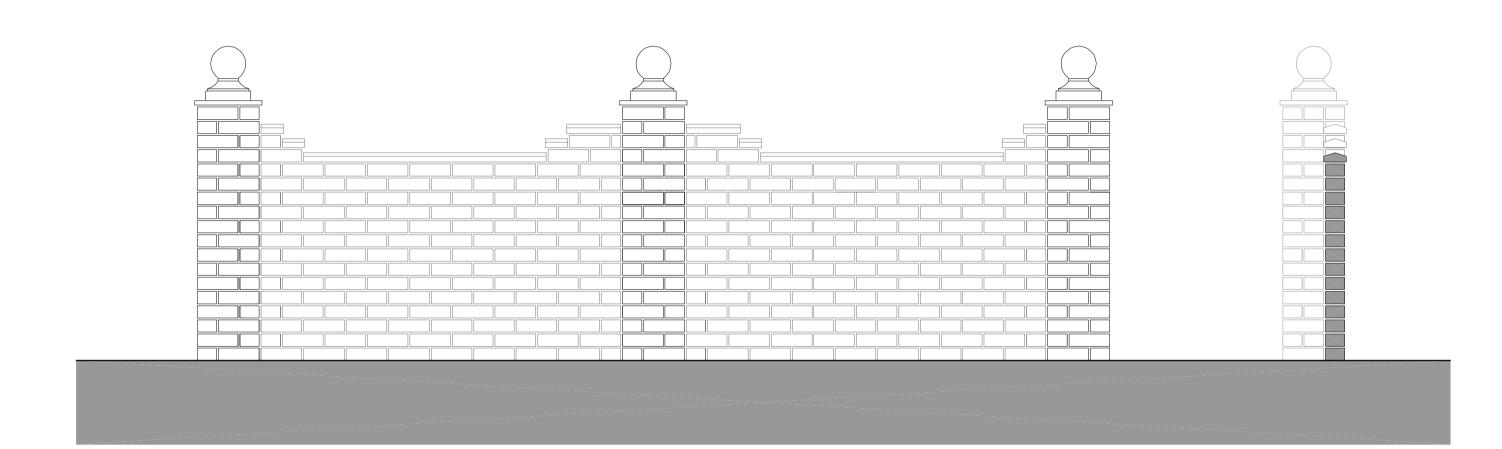
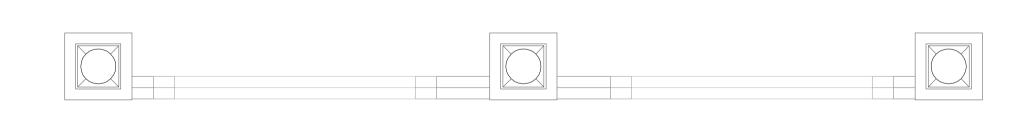


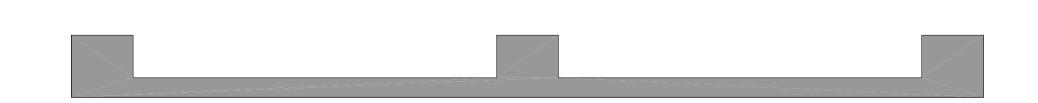
## EXISTING FRONT SIDE SIDE ELEVATIONS



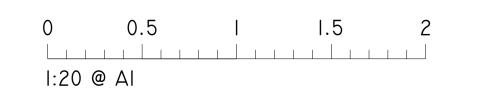
## EXISTING REAR ELEVATION AND SECTION A



## EXISTING PLAN



## EXISTING SECTION B



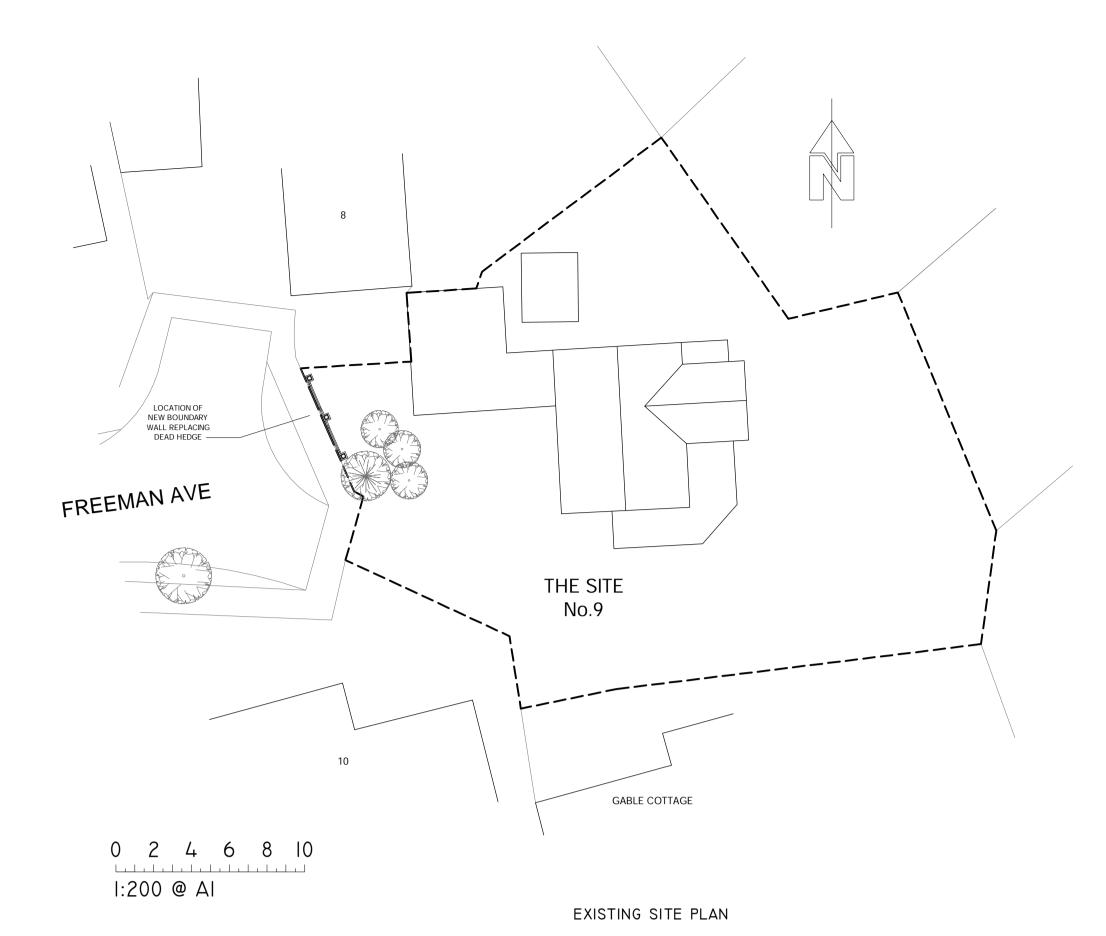






FIG. 1 - NEW WALL REPLACING HEDGE

FIG. 2 - ORIGINAL HEDGE DYING AND NOW REMOVED







FIG. 4 - NEW WALL FROM NO.9 DRIVE LOOKING NORTH



FIG. 5 - NEW WALL INFRONT OF NO.8 LOOKING EAST



FIG. 6 - NEW WALL INFRONT OF NO.8 LOOKING SOUTH-EAST



FIG. 7 - LOOKING DOWN FREEMAN AVE. FROM NO.9 DRIVEWAY



FIG. 8 - NEW WALL SHOWING NO.8 FREEMAN AVE. LOOKING NORTH-EAST

JOHN DENNY ASSOCIATES

ARCHITECTURAL DESIGNS

architecture - design - planning - surveying - feasibility

NO DIMENSIONS ARE TO BE TAKEN FROM THIS DRAWING

THIS DRAWING MUST NOT BE REPRODUCED IN PART OR IN FULL WITHOUT THE WRITTEN CONSENT OF THE DESIGNER

ALL DIMENSIONS ARE TO BE CHECKED ON SITE AND ANY DESCREPANCIES ARE TO BE REPORTED TO THE DESIGNER PRIOR TO ANY CONSTRUCTION WORK TAKING PLACE

THIS DRAWING IS TO BE READ IN CONJUNCTION WITH ALL OTHER RELEVANT DRAWINGS, SPECIFICATIONS & ENGINEERS DETAILS

ALL CONSTRUCTION & MATERIALS TO COMPLY WITH THE CURRENT BUILDING REGULATIONS AND BRITISH STANDARDS.

JOHN DENNY ASSOCIATES CAN NOT BE HELD RESPONSIBLE FOR CONSTRUCTION PRACTICE & QUALITY WHERE WE ARE NOT APPOINTED TO OVERSEE AND PROJECT MANAGE ON SITE CONSTRUCTION.



PROPOSED NEW BOUNDARY WALL FRONTING PROPERTY REPLACING EXISTING DEAD HEDGE

9 FREEMAN AVENUE, HENLEY, IPSWICH, SUFFOLK, IP6 0RZ

