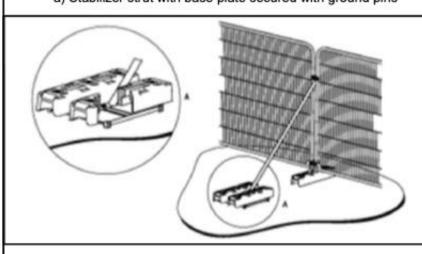
Tree Protection Fencing

a) Stabilizer strut with base plate secured with ground pins



b) Stabilizer strut mounted on block tray

Images taken from British Standard 5837:2012 - Trees in relation to design, demolition and construction - Recommendations

CONTRAVENTION OF TREE PRESERVATION ORDERS MAY LEAD TO CRIMINAL PROSECUTION

- THE FOLLOWING MUST BE OBSERVED BY ALL PERSONS:-
- THE PROTECTIVE FENCING MUST NOT BE REMOVED. NO PERSON SHALL ENTER THE PROTECTED AREA
- NO MACHINE OR PLANT SHALL ENTER THE PROTECTED AREA • NO MATERIALS SHALL BE STORED IN THE PROTECTED AREA
- NO SPOIL SHALL BE DEPOSITED IN THE PROTECTED AREA NO EXCAVATION SHALL OCCUR IN THE PROTECTED AREA

ANY INCURSION INTO THE PROTECTED AREA MUST BE WITH THE WRITTEN PERMISSON OF THE LOCAL PLANNING AUTHORITY

- All tree protection measures will be erected as agreed within the BS5837:2012 Arboricultural Survey, Implications Assessment and Arboricultural Method Statement;
- There will be access to foot or vehicular traffic within fenced off areas once development (including demolition) has commenced;
- Once development (including demolition) has commenced the tree protection must not be moved for any reason without the written consent of the local planning authority;
- There will be no excavations, storage of materials, mixing of materials or dumping of spoil within construction exclusion zones (CEZ) unless agreed in writing with the local planning authority;
- All caustic substances e.g. oil, diesel, cement etc will not be stored within 2m of CEZs;
- No fires will be lit within 10m of CEZs or tree canopies;
- Protection area signage will be displayed on protective barriers for the duration of

PLEASE BE AWARE - The tree protection specified on this tree protection plan and within the Arboricultural Survey, implications Assessment and Arboricultural Method Statement document are conditioned to be erected. Failure to protect trees in full accordance with the approved scheme is likely to result in local planning authority taking enforcement action, including prosecution.

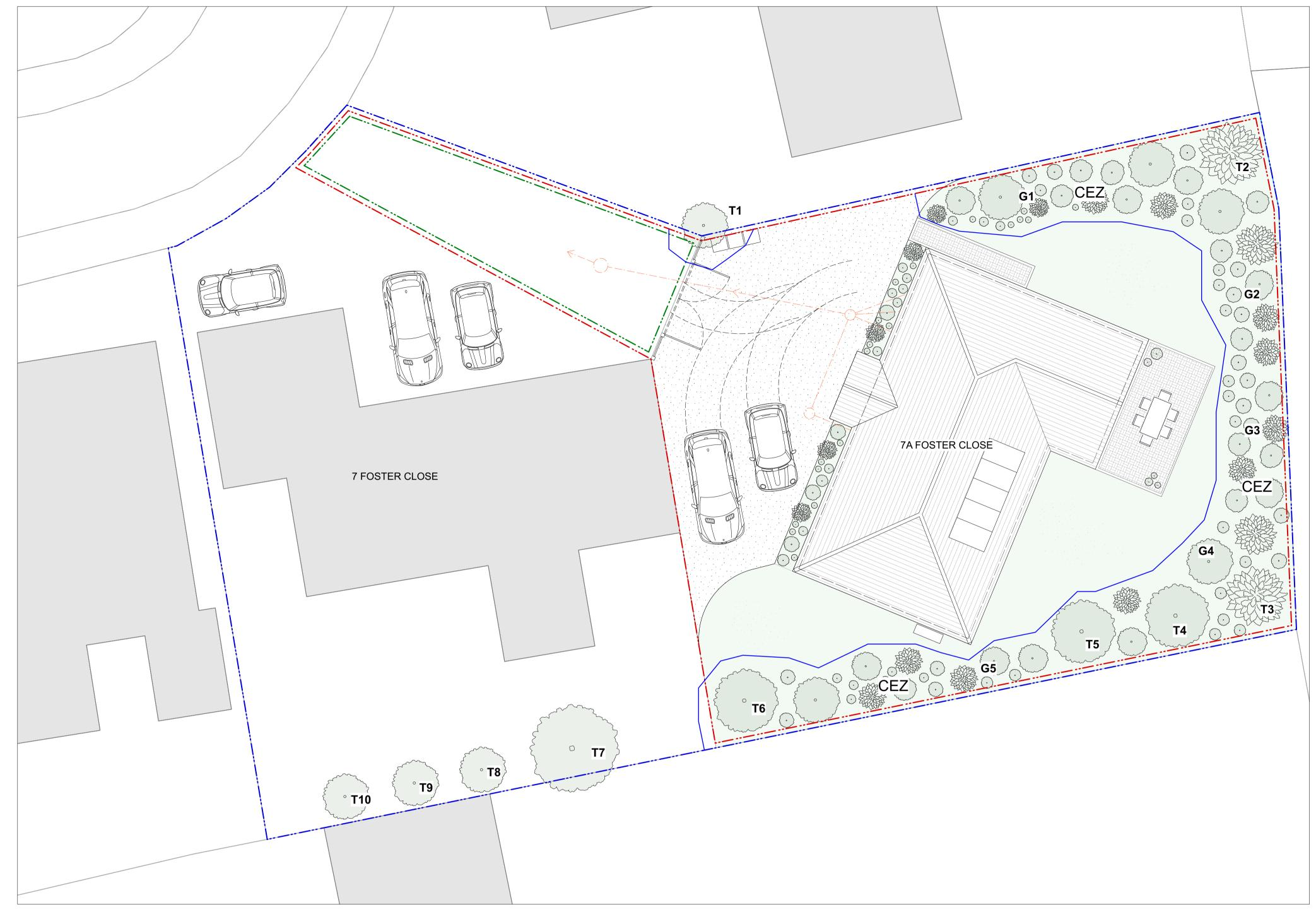
Ground Protection

Specification for ply board ground protection

Plywood sheeting used as ground protection









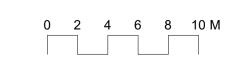


Tree Protection Fencing

CEZ Construction Exclusion Zone

Ground Protection

- TREE KEY:
- T1: Sycamore
- T2: Common Ash
- T3: Maple (Acer) T4: Maple (Acer)
- T5: Fruit Tree (Apple)
- T6: Fruit Tree (Apple)
- T7: Hawthorn
- T8: Fruit Tree (Plum)
- T9: Fruit Tree (Plum) T10: Fruit Tree (Plum)
- G1: Mixed Ornamental Planting
- G2: Mixed Ornamental Planting
- G3: Mixed Ornamental Planting
- G4: Mixed Ornamental Planting G5: Mixed Ornamental Planting



 All dimensions to be checked on site.
 All drawings to be read in conjunction with Structura Engineer's or other consulatnts drawings. Any discrepancies between consultants drawings to be reported to the Architect before any Work commences.

All drawings for building regulations approval only.

The Contractor's attention is drawn to the Health & Safety matters identified in the Health & Safety plan and on drawings as being potentially hazardous.

These items should not be considered as a full and

final list.

The Work Package Contractor's normal Health & Safety obligations still apply when undertaking constructional operations both on and off site.

SITE OWNERSHIP



SHARED ACCESS

EXISTING BUILDING

| P1 | 31.01.24 | CL | PLANNING | C | 16.01.24 | CL | DRAFT PLANNING | B | 18.10.23 | CL | Pre-Application Advice A 11.10.23 CL For Comment

TREE PROTECTION PLAN

rev date initials description

project: LAND ADJACENT TO FOSTER CLOSE drawing no:

1:250 /1:500

0023-160 status: PLANNING scale @ A1/A3:

OCTOBER 2023