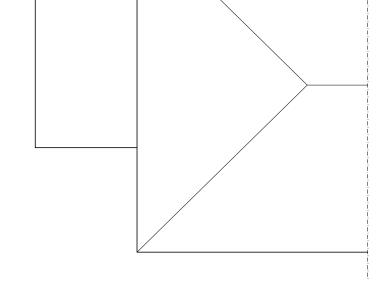
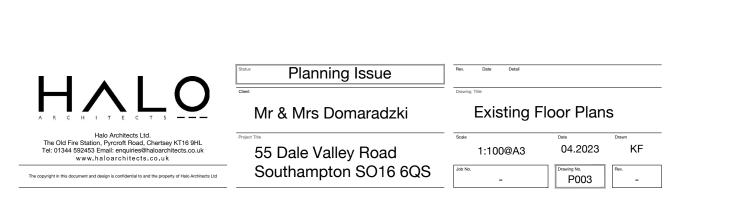
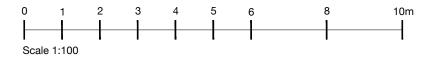


Ground Floor Plan



Roof Plan





This drawing is scaled for core and ender the scale bar for planning purposes only. Do not scale for any other purposes. Use figured dimensions only. Subject to site survey and all necessary consents, All dimensions to be checked by user and any discrepancies to be reported to the scale bar for planning and the