


Application property relationship with neighbouring property with established tall planting along boundary line





Neighbouring property projecting bay window and external paved area



Application property in context with both neighbouring properties



Flank elevation of 20 Selborne Road



