

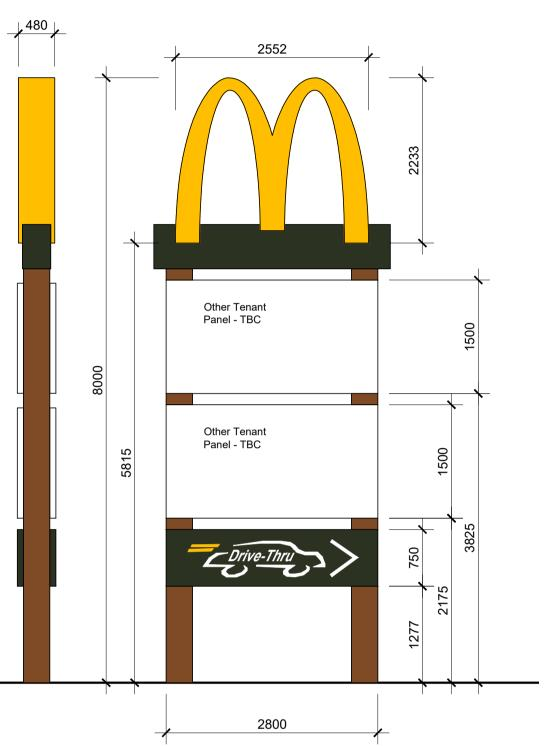




scur

All drawings to be read in conjunction with all other drawings as noted on issue sheet.

	COLOUR	HEIGHT (mm) ABOVE GROUND	EXTENT (mm) OF PROJECTION	```	ILLUMINATION
Sign in RAL 6015 and Timber effect, with internally illuminated "Golden Arch" to both sides. is internally illuminated.	Khaki Green RAL 6015, Timber, Yellow, White & Red	6500	N/A	N/A	(STATIC - Max. 600cd/m²)
Sign in RAL 6015 and Timber effect, with internally illuminated "Golden Arch" to both sides. is internally illuminated.	Khaki Green RAL 6015, Timber, Yellow, White & Red	8000	N/A	N/A	(STATIC - Max. 600cd/m²)
Sign in RAL 6015 and Timber effect, with internally illuminated "Golden Arch" . appendages internally illuminated.	Khaki Green RAL 6015, Timber, Yellow, White & Red	8000	N/A	N/A	STATIC - Max. 600cd/m²




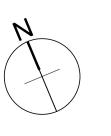
Steel frame clad in timber effect PCC aluminium with internally illuminated (static / 600cd/m2 (Max):
Golden Arch - yellow (2252 perspex) sign faces and

returns.

Other tenant logos TBC
Drive Logo - fret cut green folded aluminium panel with white & yellow acrylic inserts.

SHARED TOTEM (5m) @ 1:50







© Copyright McDonald's Restaurants & Scurr Architects