

EXISTING ROOF PLAN

- Notes
 1- This drawing is not for construction
 2- All Dimension are in millimeters
 3- Dimensions are not to be scaled directly from
- 3- Dimensions are not to be scaled unedly from drawings
 4- All dimensions are to be checked on site and the Architect is to be inform of any discrepancies before construction commences
 5- All references to drawings refer to current revision of that drawing
 6- The Copyright of this drawing belongs to Architectural Design Point Limited.



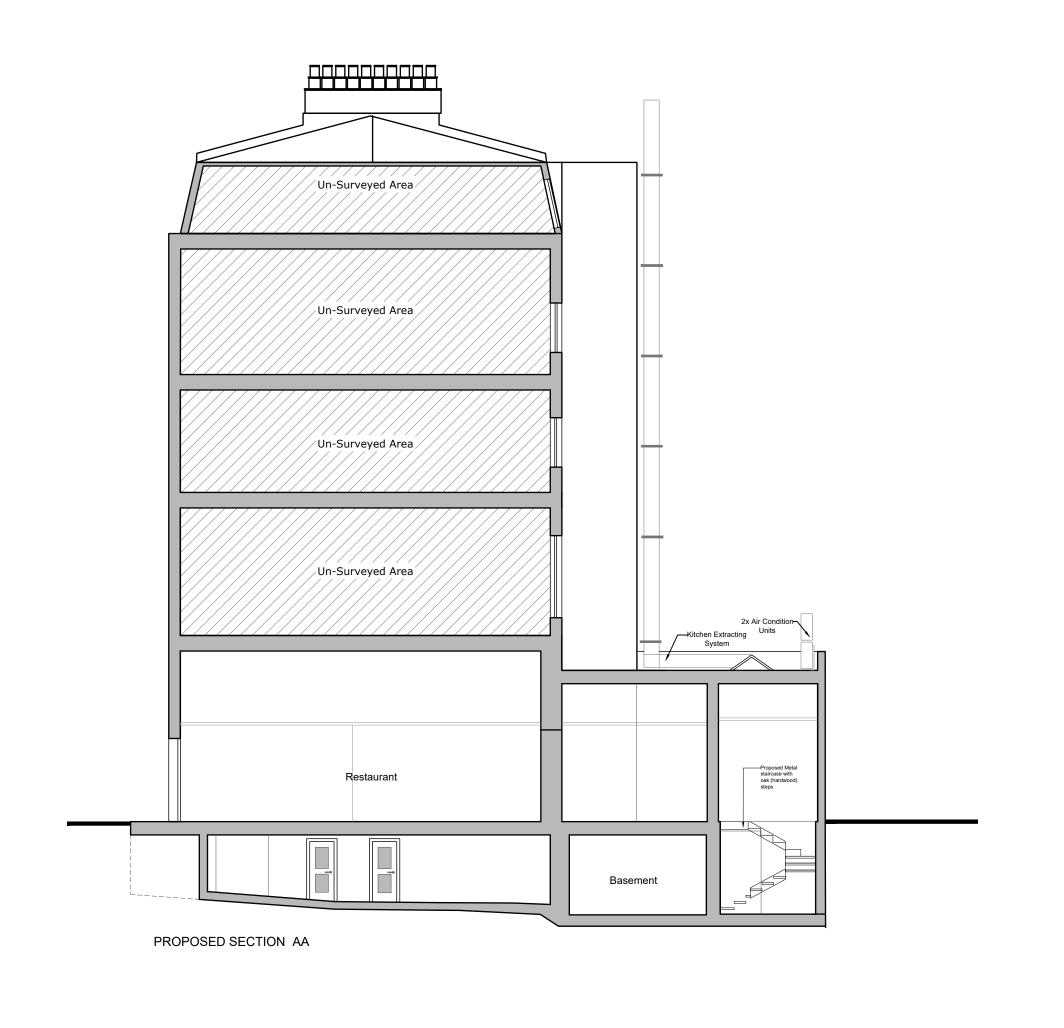




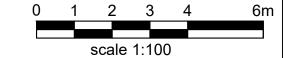
Office: 0208 367 7479
Tel: 0796 029 9656 Email: info@adplondon.co.uk Restaurant Company Limited

| Project | 9 Craven Road, W2 3BP | | | |
|------------------|-----------------------|--|-----------------------|---------|
| Scale | 1/100@A3 | | Date | 02/2024 |
| Drawn By | I.C | | Checked By | H.C |
| Project No. 1950 | | | ng No. . 04 | Revisio |
| | | | • | • |

Proposed Floor Plans



- Notes
 1- This drawing is not for construction
 2- All Dimension are in millimeters
 3- Dimensions are not to be scaled directly from
- 3- Dimensions are not to be scaled directly from drawings
 4- All dimensions are to be checked on site and the Architect is to be inform of any discrepancies before construction commences
 5- All references to drawings refer to current revision of that drawing
 6- The Copyright of this drawing belongs to Architectural Design Point Limited.





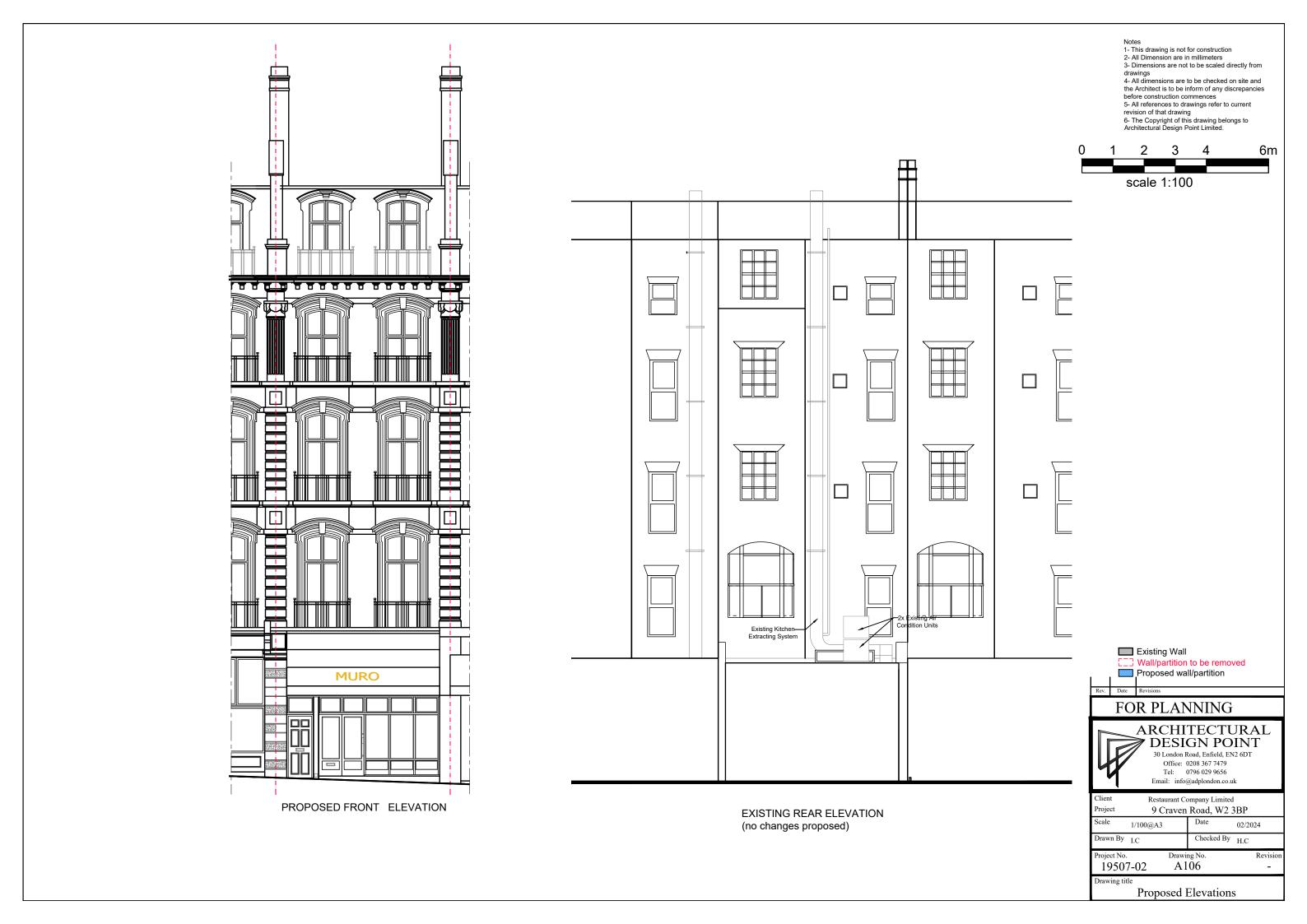


Office: 0208 367 7479
Tel: 0796 029 9656

Email: info@adplondon.co.uk Restaurant Company Limited

9 Craven Road, W2 3BP Scale Date 1/100@A3 02/2024 Drawn By I.C Checked By H.C A105 19507-02

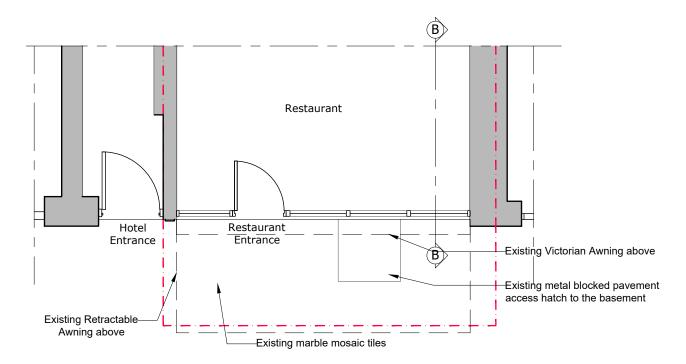
Proposed Section AA



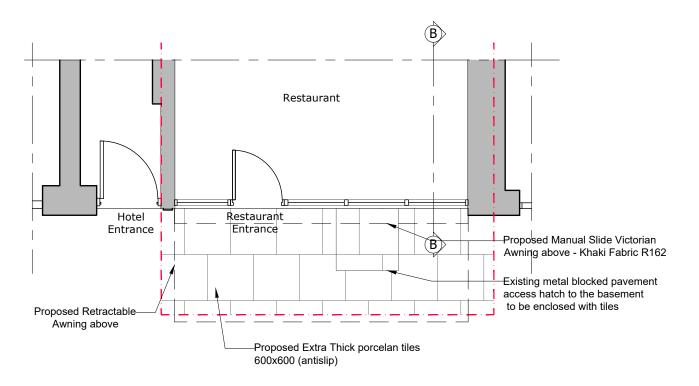


Notes
1- This drawing is not for construction
2- All Dimension are in millimeters
3- Dimensions are not to be scaled directly from drawings
4- All dimensions are to be checked on site and the Architect is to be inform of any discrepancies before construction commences
5- All references to drawings refer to current revision of that drawing
6- The Copyright of this drawing belongs to Architectural Design Point Limited.


scale 1:50




EXISTING GROUND FLOOR PLAN GIA: 77.8m²

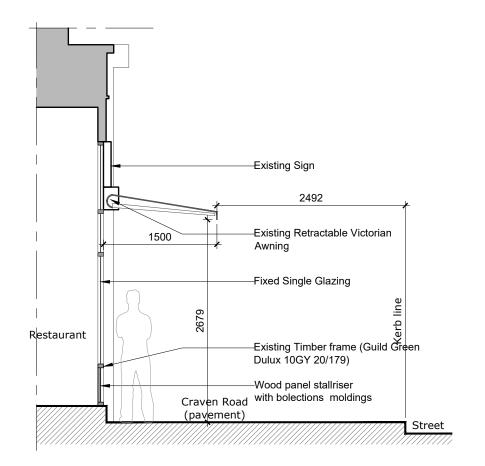


PROPOSED GROUND FLOOR PLAN GIA: 77.8m²

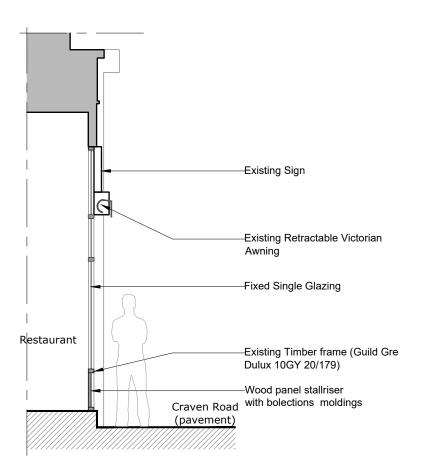





EXISTING FRONT ELEVATION



EXISTING SECTION BB /showing extended Awning/



EXISTING SECTION BB /showing retracted Awning/

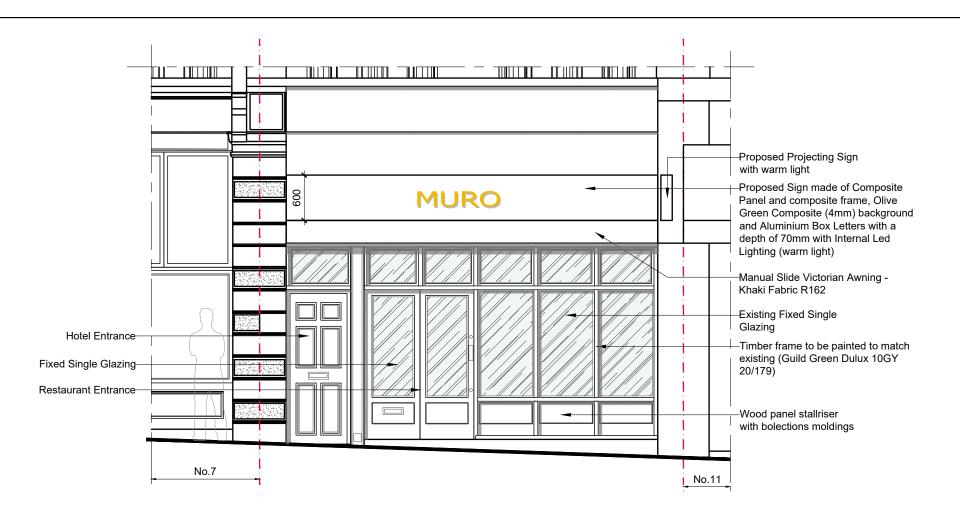


1- This drawing is not for construction
2- All Dimension are in millimeters
3- Dimensions are not to be scaled directly from drawings
4- All dimensions are to be checked on site and the Architect is to be inform of any discrepancies before construction commences

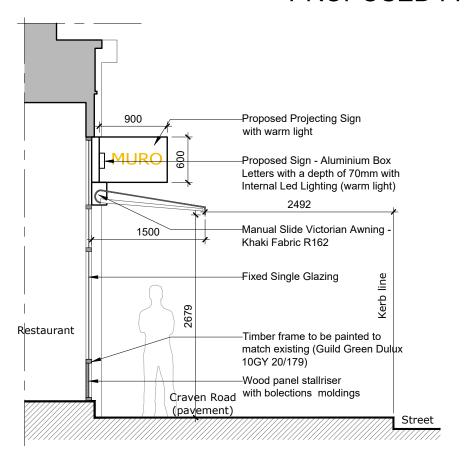
before construction commences
5- All references to drawings refer to current revision of that drawing
6- The Copyright of this drawing belongs to Architectural Design Point Limited.

scale 1:50

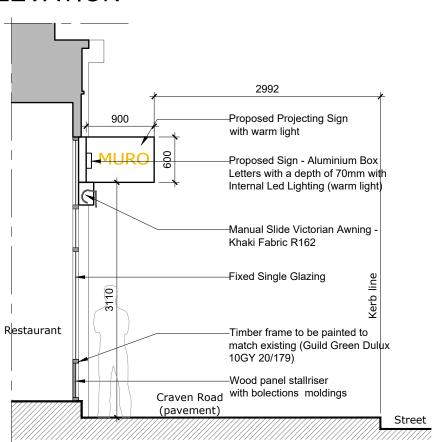
3m



PROPOSED FRONT ELEVATION



PROPOSED SECTION BB /showing extended Awning/



PROPOSED SECTION BB /showing retracted Awning/

Notes
1- This drawing is not for construction
2- All Dimension are in millimeters
3- Dimensions are not to be scaled directly from drawings
4- All dimensions are to be checked on site and the Architect is to be inform of any discrepancies before construction commences
5- All references to drawings refer to current revision of that drawing
6- The Copyright of this drawing belongs to Architectural Design Point Limited.

scale 1:50



A109

Proposed Section BB & Front Elevation

19507-02