



CASEMENT WINDOWS

Smooth to open and beautiful to the touch, the Timber Windows range of Casement Windows provide an appearance that can only be achieved with genuine timber.

With a wide range of designs available, we are confident you will find the perfect Casement Windows for your home - whether you are after a traditional look or something sharper and more contemporary.


Warm, quiet and secure, with timber guaranteed for decades, our casement windows incorporate a host of technical innovations for absolute peace of mind.

The range is presented in a wide variety of colours and stains, including shades complementary to Farrow & Ball or Fired Earth palettes.

Working closely with our customers, we ensure that the designs suit the character, age and construction of their homes; tailoring proportions, sightlines and paint colours to suit.

All of our windows use engineered multi-layered, warp and twist resistant timber throughout their construction.

Beautiful handles and fasteners, in a range of finishes and styles can be selected for the perfect accompaniment to your new Casement Windows.



QUOTATION OVERVIEW FOR: Ali Temenos QUOTE REF: 4697/1 V1



QUOTE PREPARED FOR Ali Temenos Midi Cote Bank Street Bishops Waltham Southampton	SITE ADDRESS (Same as quote address)	PREPARED BY Ian Regan Sales Advisor Showroom:	LEAD TIME Approximately 18-20 weeks from sign off of final detail.	TERMS Deposit with Order 50%. Stage payment approximately two weeks prior to installation 40%. Balance on day of
Hampshire SO32 1AN		Winchester		completion 10%.

SCOPE OF PROJECT

Replacement - Carefully remove existing items, prepare openings and supply and fit replacements. To include all making good of aperture ready for final decoration by others. All installed in full compliance with Building Regulations Document L (2010 Edition) by our trained and experienced installers.

TECHNICAL SPECIFICATION

All products in multi-layer Engineered European Redwood sections for added stability. Factory glazed with krypton gas filled double glazed units featuring soft-coat energy saving glass. Fully factory finished with high performance, micro-porous paint treatments. Flush casement windows with high security multi-point locking systems and locking handles. Conventional Cottage Casement windows with high security multi-point locking systems and locking handles.

PRICE

Net Price:	£10,709.74
VAT (20%):	£2,141.95
Total Purchase Price:	£12,851.69

Your quotation is valid for 30 days from Monday 7th August 2023

Your project is covered by:



Your deposit guarantee and insurance backed warranty policy Valid upon registration. Ask for full details.

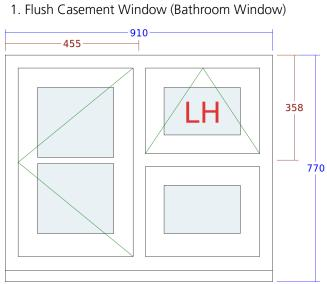
GUARANTEES

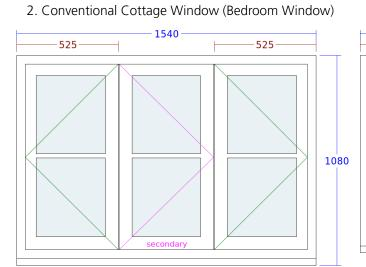


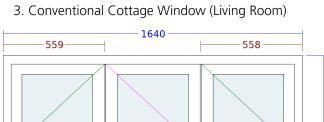


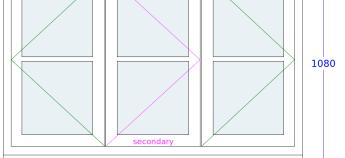
ITEM	QTY	ITEM REFERENCE	PRODUCT	REMARKS
1	1	Bathroom Window	Flush Casement Window	Peardrop - Black handle. Horizontal Astragal Bars. White Finished.
2	1	Bedroom Window	Conventional Cottage Window	Peardrop - Black handle. Horizontal Astragal Bars. White Finished.
3	1	Living Room	Conventional Cottage Window	Peardrop - Black handle. Horizontal Astragal Bars. White Finished.
4	1	Master Bedroom	Flush Casement Window	Peardrop - Black handle. Astragal Squares. White Finished.
5	12	Finishing Trims	Trim: Cover Strip - 8x20 3000mm	White Finished. European Redwood FSC. Profile: 🥅
6	4	External Cheeks (Master Bed)	Trim: Flat - 20x150 2350mm	White Finished. European Redwood FSC. Profile:



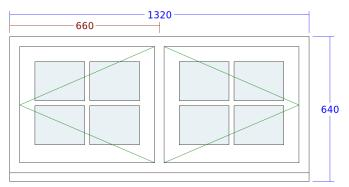








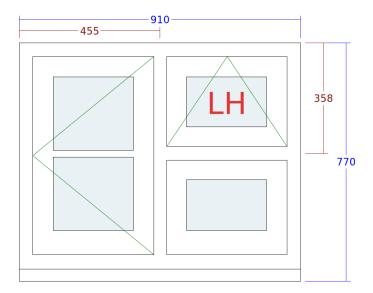
4. Flush Casement Window (Master Bedroom)



FLUSH CASEMENT WINDOW ENGINEERED EUROPEAN REDWOOD



QUOTE REF: 4697/1 V1 ITEM REFERENCE: Bathroom Window



Drawing Notes: Viewed from outside. Point of arrow denotes hinge position.

IRONMONGERY OPTIONS

Peardrop - Black Handle

COLOUR CHOICES

(RAL 9003)

Colour

White



Glass Pattern Kathedral (Obscure Glass)

GLASS & FRAME CHOICES

SIZE SPECIFICATIONS Cill 145mm x 3 Frame Head Size

145mm x 38mm (inc. in overall ht) 60mm 770mm 22mm (True Bar) 910mm

TECHNICAL SPECIFICATIONS

Add Ons Required Cill Horns Cill Species Dummy Hinges Equal Height Squares Equalise Glass Widths Feature Mould Glass Type Glazing Features Head Drip Hinge System Peg Stay Alignment Style Option Trickle Vents Required Window Board Required

Height Size Of Bar

Width

No No Engineered European Redwood None Below Transom Yes Ovolo 4mm Tgh/6mm Krypton/4mm Tgh LowE (Putty Glazed) Horizontal Astragal Bars None Pivot with Seigenia locks Opening end pointing to handle Dummy Sash No No

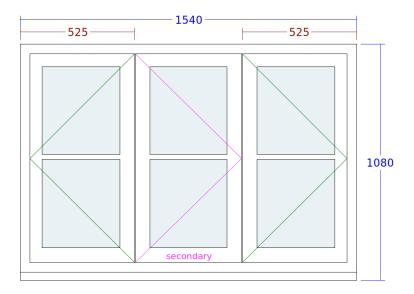
Peardrop - Bla

Peardrop - Black Pegstay

CONVENTIONAL COTTAGE WINDOW ENGINEERED EUROPEAN REDWOOD



QUOTE REF: 4697/1 V1 ITEM REFERENCE: Bedroom Window



Drawing Notes: Viewed from outside. Point of arrow denotes hinge position.



SIZE SPECIFICATIONS		
Cill	145mm x 38mm (inc. in overall ht)	
Frame Head Size	60mm	
Height	1080mm	
Size Of Bar	22mm (True Bar)	
Width	1540mm	

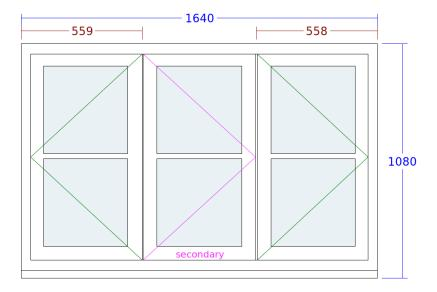
TECHNICAL SPECIFICATIONS

Add Ons Required	No
Cill Horns	No
Cill Species	Engineered European Redwood
Dummy Hinges	None
Feature Mould	Ovolo
Glass Pattern	Clear
Glass Type	4mm Anl/6mm Krypton/4mm Anl
	LowE (Putty Glazed)
Glazing Features	Horizontal Astragal Bars
Head Drip	None
Hinge System	Pivot with Kenrick locks
Peg Stay Alignment	Opening end pointing to handle
Swept Heads	No
Trickle Vents Required	No
Window Board Required	No

CONVENTIONAL COTTAGE WINDOW ENGINEERED EUROPEAN REDWOOD



QUOTE REF: 4697/1 V1 ITEM REFERENCE: Living Room



Drawing Notes: Viewed from outside. Point of arrow denotes hinge position.



SIZE SPECIFICATION	٧S
Cill	145mm x 38mm (inc. in overall ht)
Frame Head Size	60mm
Height	1080mm
Size Of Bar	22mm (True Bar)
Width	1640mm

TECHNICAL SPECIFICATIONS

Add Ons Required	No
Cill Horns	No
Cill Species	Engineered European Redwood
Dummy Hinges	None
Feature Mould	Ovolo
Glass Pattern	Clear
Glass Type	4mm Anl/6mm Krypton/4mm Anl
	LowE (Putty Glazed)
Glazing Features	Horizontal Astragal Bars
Head Drip	None
Hinge System	Pivot with Kenrick locks
Peg Stay Alignment	Opening end pointing to handle
Swept Heads	No
Trickle Vents Required	No
Window Board Required	No

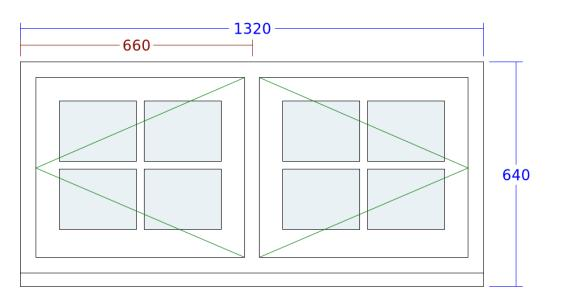
COLOUR CHOICES

Colour White (RAL 9003)

FLUSH CASEMENT WINDOW ENGINEERED EUROPEAN REDWOOD



QUOTE REF: 4697/1 V1 ITEM REFERENCE: Master Bedroom



Drawing Notes: Viewed from outside. Point of arrow denotes hinge position.



SIZE SPECIFICATIONS	
Cill	145mm x 38mm (inc. in overall ht)
Frame Head Size	60mm
Height	640mm
Size Of Bar	22mm (True Bar)
Width	1320mm

TECHNICAL SPECIFICATIONS

Add Ons Required Cill Horns	No No
Cill Species	Engineered European Redwood
Dummy Hinges	None
Equalise Glass Widths	Yes
Feature Mould	Ovolo
Floating Mullion	No
Glass Pattern	Clear
Glass Type	4mm Anl/6mm Krypton/4mm Anl LowE (Putty Glazed)
Glazing Features	Astragal Squares
Head Drip	None
Hinge System	Pivot with Seigenia locks
Peg Stay Alignment	Opening end pointing to handle
Trickle Vents Required	No
Window Board Required	No



WHAT MAKES OUR PRODUCTS SPECIAL?

All of our windows and doors are bespoke; this means they are made to the exact requirements of you the customer and of your home. They combine traditional or contemporary appearance with 21st century advances in security and insulation.



Frames are manufactured using quality, seasoned engineered timber – which provides resistance against twisting and jamming as the opposing grains even out natural moisture movement.



Comprehensive insurance backed guarantees of up to 30 years – covering your deposits and your installation for added piece of mind.



Four stage factory sprayed micro-porous coatings – ensure a pristine, low maintenance finish with a guarantee to the term of 12 years on paint finishes and up to 6 years on stained without the need for redecoration.



Factory fitted energy saving double glazed units – which are almost twice as effective at retaining heat as regular double glazing. Heat reflective coatings and argon filled units provide a class leading U-value of $1.1 \text{ W/m}^2\text{K}$.



Internally beaded glass – means more secure windows and doors as the glazing cannot be removed from the outside. The bead of externally glazed products is always a point for water ingress, rot and can lead to premature unit failure.



Windows are fitted with perimeter locking systems – which pull the opening window tight against the seals for security, heat insulation and noise insulation. All window handles are key locking to meet current insurance requirements.



Doors are fitted with full height locking systems – and solid brass or stainless steel hinges for security and weather tightness. Cylinders are snapsafe, anti- bump, anti- pick and anti- drill to combat modern methods of burglary.



Vented and drained double glazed units – allow moisture to escape and air to flow around the seals to prevent premature misting and failure of the glass. Units carry a 10 year guarantee.



Dual colour and colour matching available – we are able to offer a range of colours that complement those from well-known paint brands such as Farrow & Ball, Fired Earth and RAL colours.



A huge choice of traditional and contemporary hardware – to suit all types of property. Choose from a purpose designed suite from Samuel Heath and a range of traditional ironmongery designed by 'Timber Windows'.



Selection of astragal glazing bar sizes – to choose from. Bars are manufactured as a separate cassette which is preassembled and jointed with screws and staples. It is then bonded to the glass, pinned into the frame and sealed with a 'flexi-seal'. This avoids the problems associated with joinery products when bars are mitred and individually double-sided taped to the glass with no additional protection.

HIGH PERFORMANCE ENGINEERED TIMBER PRODUCTS