

Plate 4: Building 1, general view of NNW facing elevation - upper detail, looking southwest



Plate 5: Building 1, general view of NNW facing elevation - lower east detail, looking SSE



Plate 6: Building 1, general view of NNW facing elevation - upper east detail, looking SSE



Plate 7: Building 1, general view of NNW facing elevation - lower west detail, looking SSE



Plate 8: Building 1, general view of NNW facing elevation - upper west detail, looking SSE



Plate 9: Building 1, detail view of upper stonework on northwest corner of NNW facing elevation, looking SSE



Plate 10: Building 1, detail view of pillar decoration on southeast corner of ENE facing elevation, looking WSW



Plate 11: Building 1, general view of southeast corner on ENE facing elevation - upper detail, looking south



Plate 12: Building 1, detail view of blocked opening (003) on ENE facing elevation, looking WSW



Plate 13: Building 1, general view of blocked openings (004), (005), (006) and (007) on ENE facing elevation, looking WSW



Plate 14: Building 1, general view of northeast corner on ENE facing elevation, looking north



Plate 15: Building 1, general view of roof detail above blocked openings (004) and (006) showing skylights on ENE facing elevation, looking west



Plate 16: Building 1, general view of blocked openings (008) and (009) adjacent to modern fire exit on ENE facing elevation, looking WSW



Plate 17: Building 1, general view of timber detail of south gable on ENE facing elevation, looking WSW



Plate 18: Building 1, detail view of steel roof beam on southern edge of south gable on ENE facing elevation, looking WSW



Plate 19: Building 1, detail view of converging stop on column between gables on ENE facing elevation, looking south



Plate 20: Building 1, general view of north gable on ENE facing elevation - lower detail, looking WSW



Plate 21: Building 1, general view of north gable on ENE facing elevation - upper detail, looking WSW



Plate 22: Building 1, general view of northeast corner, looking south



Plate 23: Building 1, general view of SSE facing elevation, looking NNW



Plate 24: Building 1, general view of SSE facing elevation - upper west detail, looking NNW



Plate 25: Building 1, general view of SSE facing elevation - upper east detail, looking NNW



Plate 26: Building 1, detail of stone decoration on intersection of SSE facing elevation and adjoining building - upper detail, looking WSW



Plate 27: Building 1, Room 0/1, general view of SSE facing wall, looking NNW



Plate 28: Building 1, Room 0/1, detailed view of window on WSW facing wall - (008), looking southeast



Plate 29: Building 1, Room 0/2, general view of entrance on NNW facing wall, looking SSE



Plate 30: Building 1, Room 0/2, general view of WSW facing wall, looking ENE



Plate 31: Building 1, Room 0/2, general view of entrance on NNW facing wall, looking SSE



Plate 32: Building 1, Room 0/2, general view of entrance on ENE facing wall - south end, looking WSW



Plate 33: Building 1, Room 0/2, detailed view of cast iron column fixing plate, looking ENE



Plate 34: Building 1, Room 0/2, detailed view of fixtures on cast iron column, looking NNW



Plate 35: Building 1, Room 0/2, general view of northern area of ENE facing wall, looking southwest



Plate 36: Building 1, general view of northeast corner of Room 0/2, looking northeast



Plate 37: Building 1, Room 0/3, general view of under stair detail on NNW facing wall, looking SSE



Plate 38: Building 1, Room 0/3, general view of ENE facing wall, looking WSW




Plate 39: Building 1, Room 0/4, general view of SSE facing wall, looking NNW



Plate 40: Building 1, Room 0/5, general view of SSE facing wall, looking NNW



Plate 41: Building 1, Room 0/5, detailed view of window (014) on WSW facing wall, looking ENE



Plate 42: Building 1, Room 1/1, general view of NNW facing wall - west end, looking SSE



Plate 43: Building 1, detailed view of windows to east of entrance in Room 1/1, looking southwest



Plate 44: Building 1, Room 1/1, detailed view of display windows on NNW facing section - west end, looking southwest



Plate 45: Building 1, Room 1/1, general view of window display area on NNW facing wall - east end, looking SSE



Plate 46: Building 1, Room 1/1, general view of SSE facing wall, looking NNW



Plate 47: Building 1, Room 1/1, general view of WSW facing wall, looking ESE



Plate 48: Building 1, Room 1/2, general view of SSE facing wall, looking NNW



Plate 49: Building 1, Room 1/2, general view of NNW facing wall, looking SSE



Plate 50: Building 1, Room 1/2, detailed view of recess on WSW facing wall, looking ENE



Plate 51: Building 1, Room 1/3, general view of WSW facing wall - lower detail, looking ENE



Plate 52: Building 1, Room 1/3, general view of ENE facing wall - lower detail, looking WSW



Plate 53: Building 1, Room 1/3, detailed view of door on NNW facing wall - upper detail, looking SSE



Plate 54: Building 1, Room 1/4, general view of WSW facing wall showing blocked opening (007), looking northeast



Plate 55: Building 1, Room 1/4, detailed view of WSW facing wall showing blocked opening (006), looking



Plate 56: Building 1, Room 1/4, detailed view of WSW facing wall showing blocked opening (007), looking northeast



Plate 57: Building 1, Room 1/4, general view of door on NNW facing wall, looking SSE



Plate 58: Building 1, Room 2/1, general view of SSE facing wall, looking NNW



Plate 59: Building 1, Room 2/1, general view of exposed roof timbers and skylights running along SSE facing wall, looking WSW



Plate 60: Building 1, Room 2/1, general view of ENE facing wall, looking WSW



Plate 61: Building 1, Room 2/1, general view of exposed roof timbers, looking WSW



Plate 62: Building 1, Room 2/1, general view of NNW facing wall, looking SSE



Plate 63: Building 1, Room 2/1, detailed view of stone cladded column - upper detail, looking SSE



Plate 64: Building 1, Room 2/1, general view of WSW facing wall, looking ENE



Plate 65: Building 1, Room 2/1, general view of exposed roof timbers and skylights, looking northeast



Plate 66: Building 1, Room 2/1, general view of ENE facing wall - south end, looking WSW




Plate 67: Building 1, Room 2/1, general view of NNW facing wall, looking SSE



Plate 68: Building 1, Room 2/2, general view of ENE facing wall, looking WSW



Plate 69: Building 1, Room 2/2, detailed view of skylight, looking NNW



Plate 70: Building 1, Room 2/2, detailed view of door on WSW facing wall, looking ENE



Plate 71: Building 1, Room 2/3, general view of SSE facing wall - upper detail, looking NNW



Plate 72: Building 1, general view of NW corner of Room 2/3 - upper detail, looking northwest



Plate 73: Building 1, Room 2/4, general view of NNW facing wall - upper window detail, looking SSE



Plate 74: Building 1, Room 2/4, general view of NE corner of Room 2/4, looking northeast




Plate 75: Building 1, general view of Room 2/5 looking towards NNW facing wall, looking SSE



Plate 76: Building 1, general view of Room 2/5 looking towards NNW facing wall, looking SSE



Plate 77: Building 1, general view of Room 2/5 looking towards NNW facing wall - upper detail, looking SSE



Plate 78: Building 1, Room 2/6, general view of NNW facing wall - east end, looking SSE



Plate 79: Building 1, Room 2/6, detailed view of exposed stone in centre of NNW facing wall, looking WSW



Plate 80: Building 1, Room 2/6, general view of NNW facing wall - west end, looking SSE




Plate 81: Building 1, Room 2/6, general view of ENE facing wall - south end, looking WSW



Plate 82: Building 1, Room 2/6, detailed view of central skylight - west, looking WSW



Plate 83: Building 1, Room 2/6, detailed view of central skylight - east, looking ENE



Plate 84: Building 1, Room 2/6, general view of SSE facing wall - upper detail, looking NNW



Plate 85: Building 1, Room 2/6, general view of Room 2/6, looking northeast



Plate 86: Building 1, Room 2/6, general view of Room 2/6, looking southeast



Plate 87: Building 1, Room 2/6, detailed view of beams above stairs, looking WSW



Plate 88: Building 1, general view of Room 2/7 looking towards SSE facing wall, looking NNW



Plate 89: Building 1, general view of Room 2/7 looking towards SSE facing wall - upper detail, looking NNW




Plate 90: Building 1, general view of Room 2/7 looking towards SSE facing wall - lower detail, looking NNW




Plate 91: Building 1, general view of Room 2/7 looking towards SSE facing wall, looking NNW



Plate 92: Building 1, Room 3/1, general view of roof space, looking NNW



Plate 93: Building 3, general view of entrance on SSE facing elevation, looking NNW



Plate 94: Building 3, general view of triumphal arched entrance on SSE facing elevation, looking NNW



Plate 95: Building 3, general view of SSE facing elevation to east of arch, looking NNW



Plate 96: Building 3, general view of SSE facing elevation, looking NNW



Plate 97: Building 3, general view of SSE facing elevation to west of arch, looking NNW



Plate 98: Building 3, detailed view of projecting stonework between buildings, looking NNW



Plate 99: Building 3, general view of NNW facing elevation, looking northwest



Plate 100: Building 3, general view of Room 0/1, looking SSE



Plate 101: Building 3, Room 0/2, general view of SSE facing wall, looking NNW



Plate 102: Building 3, general view of NE corner of Room 0/2, looking northeast



Plate 103: Building 3, Room 0/2, detailed view of north window on WSW facing wall, looking northeast



Plate 104: Building 3, Room 0/2, general view of NNW facing wall - east end, looking SSE



Plate 105: Building 3, Room 0/2, detailed view of exposed steel column, looking ENE



Plate 106: Building 3, Room 0/2, general view of NNW facing wall showing Room 0/1, looking SSE



Plate 107: Building 3, Room 0/2, detailed view of stone column, looking NNW



Plate 108: Building 3, Room 0/2, detailed view of pipework set within ENE facing wall, looking WSW




Plate 109: Building 3, Room 1/1, detailed view of skylight through removed ceiling tile, looking NNW



Plate 110: Building 3, Room 1/1, general view of NNW facing wall, looking SSE




Plate 111: Building 3, Room 1/1, general view of SSE facing wall, looking NNW



Plate 112: Building 3, general view of SE corner of Room 1/1, looking southeast



Plate 113: Building 3, Room 1/1, detail of exposed pipe located on ENE facing wall, looking WSW



Plate 114: Building 3, Room 1/2, general view of NNW facing wall, looking SSE




Plate 115: Building 3, detailed view of exposed stone in SE corner of Room 1/2, looking southeast



Plate 116: Building 3, detailed view of exposed stone in SW corner of Room 1/2, looking SSE



Plate 117: Building 3, Room 1/3, general view of NNW facing wall, looking south



Plate 118: Building 3, Room 1/3, detailed view of window on NNW facing wall, looking SSE



Plate 119: Building 3, Room 1/3, general view of door on SSE facing wall, looking NNW



Plate 120: Building 3, Room 1/3, general view of corridor running along WSW facing wall, looking NNW



Plate 121: Building 3, Room 1/3, general view of corridor running along WSW facing wall - showing change in material, looking N



Plate 122: Building 3, Room 1/3, general view of opening to Room 1/4 on SSE facing wall, looking NNW



Plate 123: Building 3, Room 1/3, general view along lower WSW-ESE aligned corridor, looking WSW



Plate 124: Building 3, Room 1/3, detail of exposed stonework on ENE facing wall of lower corridorr, looking west



Plate 125: Building 3, Room 1/3, detail of toolmarks on exposed stonework on ENE facing wall of lower corridor, looking north



Plate 126: Building 3, general view of NE corner of Room 1/4, looking north



Plate 127: Building 3, general view of Room 1/4 , looking SSE



Plate 128: Building 3, Room 1/4, detailed view of window on WSW facing wall, looking east



Plate 129: Building 3, Room 1/5, general view of NNW facing wall, looking SSE




Plate 130: Building 3, Room 1/5, general view of SSE facing wall, looking NNW



Plate 131: Building 3, general view of Room 1/6, looking WSW



Plate 132: Building 3, general view of southeast corner of Room 1/6, looking southeast



Plate 133: Building 3, Room 1/7, general view of SSE facing wall - west end, looking NNW



Plate 134: Building 3, Room 1/7, general view of WSW facing wall - north end, looking ENE



Plate 135: Building 3, Room 1/7, general view of skylight visible through removed tiles, looking SSE



Plate 136: Building 3, Room 1/8, general view of SSE facing wall of toilet, looking NNW



Plate 137: Building 3, Room 1/8, general view of WSW facing wall - north end, looking ENE



Plate 138: Building 3, Room 1/8, detailed view of door on NNW facing wall, looking SSE



Plate 139: Building 3, general view of NW corner of Room 1/9, looking northwest



Plate 140: Building 3, general view of NE corner of Room 1/9 - lower detail, looking northeast



Plate 141: Building 3, Room 1/9, detailed view of door on NNW facing wall, looking SSE



Plate 142: Building 3, Room 1/10, general view of SSE facing wall, looking NNW



Plate 143: Building 3, Room 1/10, general view of SSE facing wall - lower detail, looking NNW



Plate 144: Building 3, general view of NE corner of Room 1/11 - lower detail, looking northeast



Plate 145: Building 3, general view of SW corner of Room 1/11, looking southwest



Plate 146: Building 3, Room 1/12, general view of NNW facing wall, looking SSE



Plate 147: Building 3, general view of NW corner of Room 1/12, looking northwest



Plate 148: Building 4, detailed view of south door on ENE facing elevation , looking WSW



Plate 149: Building 4, detailed view of north door on ENE facing elevation , looking WSW



Plate 150: Building 4, detailed view of stairs behind north door on ENE facing elevation, looking WSW




Plate 151: Building 4, general view of interface between ENE and NNW facing elevations, looking southwest



Plate 152: Building 4, general view of ENE facing elevation - north end, looking northwest



Plate 153: Building 4, general view of ENE facing elevation, looking southwest



Plate 154: Building 4, general view of NNW facing elevation, looking SSE



Plate 155: Building 4, Room 0/1, general view of cellar from access hatch, looking NNW




Plate 156: Building 4, general view of Room 1/1 from entrance, looking SSE



Plate 157: Building 4, general view of Room 1/1 from entrance - upper detail, looking SSE



Plate 158: Building 4, Room 1/1, general view of SSE facing wall - west end, looking NNW



Plate 159: Building 4, Room 1/1, general view of SSE facing wall - west end, upper detail, looking NNW



Plate 160: Building 4, general view of Room 1/1 from south, looking NNW



Plate 161: Building 4, Room 1/1, detailed view of entrance to Room 1/4 - upper detail, looking WSW



Plate 162: Building 4, Room 1/1, general view of ENE facing wall showing entrances to Rooms 1/2, 1/3 and 1/4, looking WSW



Plate 163: Building 4, Room 1/1, general view of ENE facing wall showing entrances to Rooms 1/2, 1/3 and 1/4 - upper detail, looking WSW



Plate 164: Building 4, Room 1/1, detailed view of floor remnants in southwest corner of Room 1/2 - upper floor area, looking WSW



Plate 165: Building 4, detailed view of ceiling remnants at southern end of Room 1/1, looking SSE



Plate 166: Building 4, Room 1/1, general view of NNW facing wall, looking SSE



Plate 167: Building 4, general view of SE corner of Room 1/1, looking southeast



Plate 168: Building 4, Room 1/1, general view of arches in front of Rooms 1/14 and 1/15 - upper detail, looking ENE



Plate 169: Building 4, Room 1/1, general view of arches leading to Room 1/14 - upper detail, looking ENE



Plate 170: Building 4, Room 1/1, general view of NNW facing wall, looking SSE



Plate 171: Building 4, Room 1/1, general view of NNW facing wall - upper detail, looking SSE



Plate 172: Building 4, general view of SW corner of Room 1/1, looking southwest



Plate 173: Building 4, Room 1/2, general view of ENE facing elevation, looking northwest



Plate 174: Building 4, Room 1/2, general view of NNW facing elevation, looking SSE



Plate 175: Building 4, Room 1/3, general view of NNW facing elevation - upper detail, looking SSE



Plate 176: Building 4, Room 1/3, detailed view of timber corbel on SSE facing wall, looking northwest



Plate 177: Building 4, Room 1/3, general view of ENE facing elevation, looking WSW



Plate 178: Building 4, Room 1/4, general view of ENE facing elevation, looking WSW



Plate 179: Building 4, Room 1/4, general view of opening leading to Room 1/5 on SSE facing wall - upper detail, looking NNW



Plate 180: Building 4, Room 1/5, general view of Room 1/5, looking NNW



Plate 181: Building 4, general view of SW corner of Room 1/6, looking southwest



Plate 182: Building 4, Room 1/7, general view of SSE facing wall - upper detail, looking northwest



Plate 183: Building 4, Room 1/8, detailed view of SSE facing wall , looking NNW



Plate 184: Building 4, Room 1/9, general view of SSE facing wall, looking NNW



Plate 185: Building 4, Room 1/9, general view of SSE facing wall - upper detail, looking NNW




Plate 186: Building 4, Room 1/9, general view of WSW facing wall - lower detail, looking ENE



Plate 187: Building 4, Room 1/10, general view of stairs, looking SSE



Plate 188: Building 4, Room 1/10, detailed view of south window on WSW facing wall, looking southeast



Plate 189: Building 4, Room 1/11, general view of WSW facing wall - lower detail, looking ENE



Plate 190: Building 4, Room 1/11, general view of NNW facing wall - upper detail, looking SSE



Plate 191: Building 4, Room 1/12, detailed view of south window on WSW facing wall, looking ENE



Plate 192: Building 4, Room 1/12, general view of WSW facing wall intersection with Room 1/13, looking southeast



Plate 193: Building 4, Room 1/12, detailed view of north window on WSW facing wall, looking ENE



Plate 194: Building 4, detailed view of window on WSW facing wall above Room 1/13, looking ENE



Plate 195: Building 4, Room 1/14, detailed view of window on WSW facing wall, looking ENE



Plate 196: Building 4, Building 4, Room 1/14, general view of NNW facing wall - upper detail, looking SSE



Plate 197: Building 4, Room 1/14, general view of WSW facing wall showing Room 1/13, looking ENE



Plate 198: Building 4, Room 1/15, detailed view of fire exit on WSW facing wall, looking ENE



Plate 199: Building 4, general view of NE corner of Room 1/15, looking northeast



Plate 200: Building 4, general view of Room 1/16, looking SSE



Plate 201: Building 4, general view of Room 1/17, looking SSE



Plate 202: Building 5, detailed view of windows on WSW facing elevation, looking ENE




Plate 203: Building 5, detailed view of door chamfered wall on WSW facing elevation, looking southeast



Plate 204: Building 5, detailed view of door chamfered wall on WSW facing elevation - upper detail, looking southeast



Plate 205: Building 5, Internal collapse detail taken from window on WSW facing elevation, looking northeast



Plate 206: Building 5, detailed view of west window on NNW facing elevation - oblique, looking east



Plate 207: Building 5, detailed view of coping stones on NNW facing elevation, looking southeast




Plate 208: Building 5, general view of NNW facing elevation, looking west



Plate 209: Building 5, detailed view of chamfered wall on northeast corner of NNW facing elevation - upper detail, looking SSW



Plate 210: Building 5, detailed view of chamfered wall on northeast corner of NNW facing elevation - roof detail, looking SSW




Plate 211: Building 5, detailed view of east window on NNW facing elevation - oblique, looking west



Plate 212: Building 5, general view of NNW facing elevation - lower detail on east building, looking southwest



Plate 213: Building 5, detail view of lower window on NNW facing elevation of east building, looking southwest



Plate 214: Building 5, detail view of upper window on NNW facing elevation of east building, looking SSE



Plate 215: Building 5, general view of NNW facing elevation - central building, looking southwest



Plate 216: Building 5, detail view of blocked lower window on NNW facing elevation of east building, looking southwest



Plate 217: Building 5, general view of interface between SSE and ENE facing elevations, looking northwest



Plate 218: Building 5, detailed view of upper southern opening on ENE facing elevation, looking WSW



Plate 219: Building 5, detailed view of upper central opening on ENE facing elevation, looking WSW



Plate 220: Building 5, detailed view of upper northern opening on ENE facing elevation, looking WSW



Plate 221: Building 5, detailed view of lower blocked opening on ENE facing elevation, looking WSW



Plate 222: Building 5, general view of east elevation , looking WSW



Plate 223: Building 1, ENE facing elevation of wall (007) in test pit 6