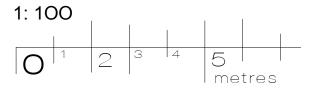




## PROPOSED FLOOR PLAN



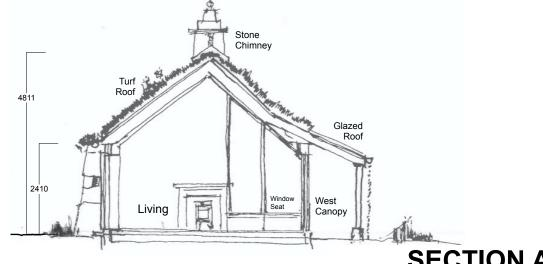
Rev B: 260224

Section A height dimension Added

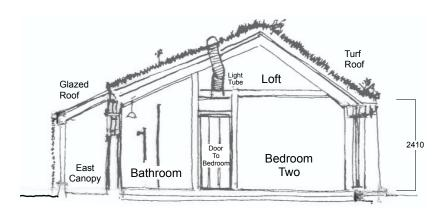
Rev A: 200224

Overall Length + Width + Eaves dimensioned

sba architects Itd Chartered Architects and designers	Project : New Dwelling Home Farm : Nether Kinmundy : Longside Peterhead AB42 4YX
Client : Jennifer Bain	Drawing Title: Proposed Floor Plan + Sections
	Job Number : SCO 065
Drawing No. SCO / 065 / 005 / B	Date: January 2024
	Rudha an Fhithich, 17 Laxdale, Isle of Lewis, HS2 0DS 01851 704 889 sba@sbaarchitectsonline.com

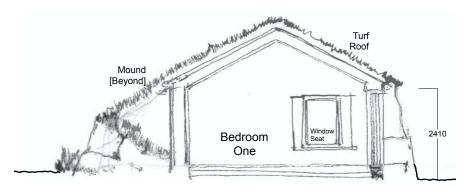


SECTION AA 1: 100



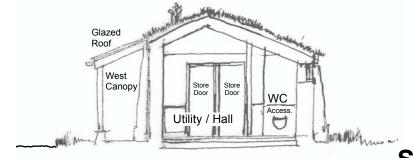
## **SECTION BB**

1: 100



## **SECTION CC**

1: 100



**SECTION DD** 

1: 100