DO NOT SCALE OFF THIS DRAWING - ALL DIMENSIONS AND SETTING OUT TO BE VERIFIED ON SITE. IF IN DOUBT CONTACT THE ORIGINATOR FOR CLARIFICATION.

THIS DRAWING IS THE PROPERTY OF FRAMEWORK, COPYRIGHT IS RESERVED BY THEM AND THE DRAWING IS ISSUED ON THE CONDITION THAT IT IS NOT COPIED, REPRODUCED, RETAINED OR DISCLOSED TO ANY UNAUTHORISED PERSON, EITHER WHOLLY OR IN PART WITHOUT THE CONSENT IN WRITING OF FRAMEWORK





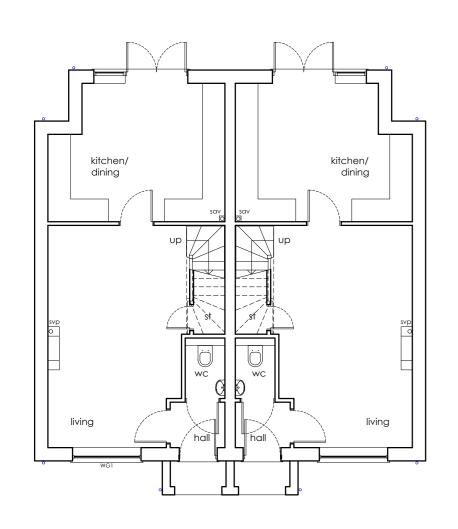


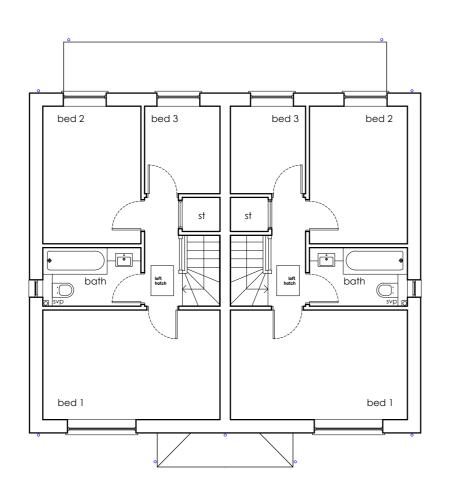
Front elevation

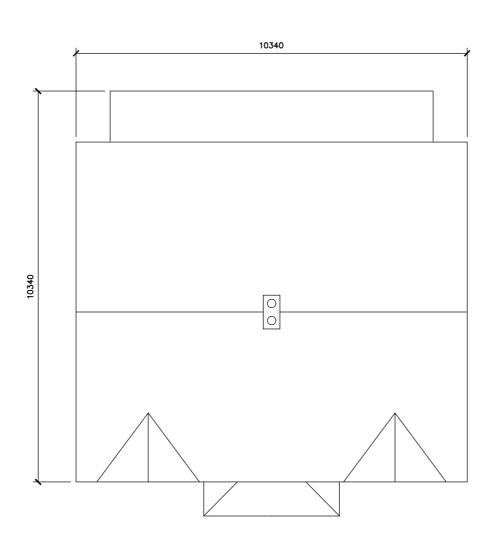


Rear elevation

Side elevation







Ground floor plan

GIFA 83.3 sq/m (896 sq/ft)

First floor plan

Roof plan

SECTION REMOVED AND DRAWING AMENDED 15.02.24 Revision note Date Drawn by PROPOSED RRESIDENTIAL DEVELOPMENT FOR STIRLIN DEVELOPMENTS LTD AT WOODBANK SKELLINGTHORPE Drawn by NOV 23 1:100 at A2 Framework HOUSE TYPE A AS/OP Architects J2141 00110

PLOTS 8-9,17-18,23-24,46-47,70-71,79-80

3 MARINE STUDIOS, BURTON LANE END, BURTON WATERS, LINCOLN, LN1 2UA T 01522 535383 E info@frameworklincoln.co.uk W frameworkarchitects.co.uk

Copyright © 2015 Framework All rights reserved