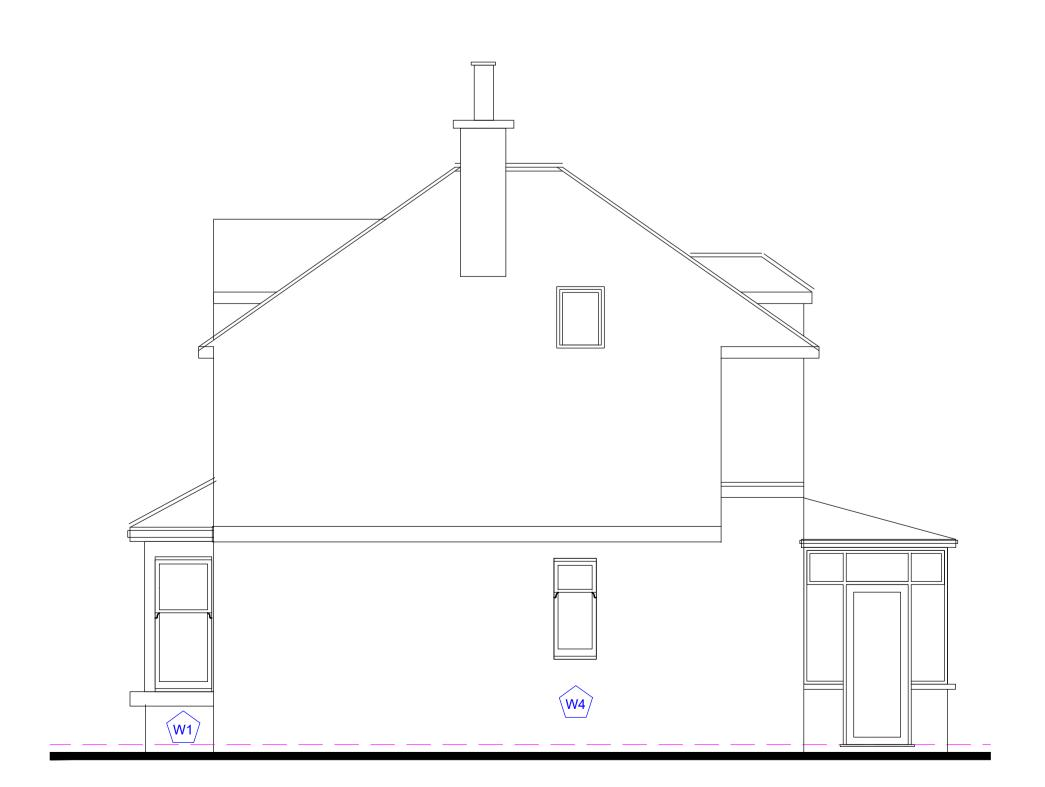


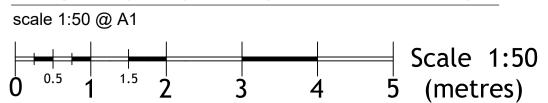


# **EXISTING LEFT SOUTH ELEVATION**





## **EXISTING RIGHT NORTH ELEVATION**



# **EXISTING FRONT EAST ELEVATION**





## **EXISTING REAR WEST ELEVATION**

scale 1:50 @	A1			
0 0.5 1	1.5 2	3	4	5 (metres)
				,




W: www.scshawdesigns.co.uk
E: info@scshawdesigns.co.uk

Axis:

#### **General Notes:**

ALL LEVELS, ANGLES AND DIMENSIONS TO BE CHECKED ON SITE PRIOR TO COMMENCEMENT OF WORKS.

THIS DRAWING IS TO BE READ IN CONJUNCTION WITH ALL RELEVANT STRUCTURAL ENGINEERS AND MECHANICAL AND ELECTRICAL ENGINEERS DRAWINGS, DETAILS AND SPECIFICATIONS.



## PLANNING

<u>Client</u>:



<u>Customer:</u> Miss Fiona Fisher

Proposed windows replacement

### Site Address:

The Birks George Street Blairgowrie, Perthshire P10 6HP

### Sheet Title:

- Existing Elevations

Scale:	Date:	<u>Drawn</u> :	Chec
As Shown @ A1	Feb 2024	scs	sc

Drawing Ref

NH1751BD

 $\Lambda \cap 1$ 

*)* |

Revision No.:

© THIS DRAWING IS A COPYRIGHT OF SC SHAW DESIGNS LTD.
© CROWN COPYRIGHT 2024. ALL RIGHTS RESERVED.
LICENCE NUMBER 0100031673