## 5.7 Appearance

#### Sauchiehall Street - Contextual Elevation



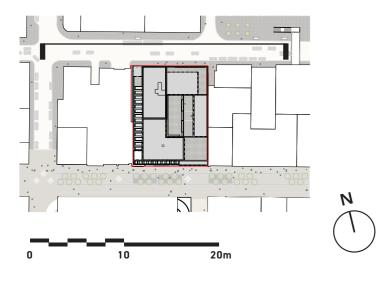
outline of Cambridge Street apart-hotel scheme (minded to grant)



#### Renfrew Street

#### Indicative materials:


- 1. GRC profiled horizontal band (every three storeys)
- 2. GRC square profile column cladding
- 3. Aluminium perforated panel to window head
- 4. Window with DGU floor-to-ceiling top-hung casement
- 5. GRC single skin profiled cladding panel
- 6. Curtain walling to ground floor
- 7. Glazed balustrade to roof terraces
- 8. Aluminium external glazed door for roof access
- 9. GRC profiled horizontal band along boundary edge
- 10. GRC square profile columns
- 11. Stainless steel cables for climbing plants



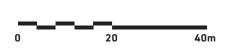


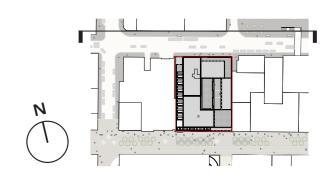
## 5.7 Appearance

Renfrew Street - Contextual Elevation



----- outline of Cambridge Street apart-hotel scheme (minded to grant)

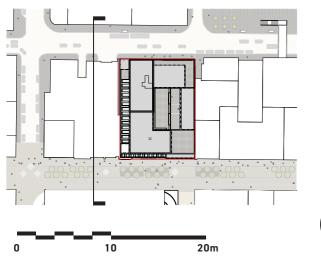




#### West Elevation

#### Indicative materials:

- 1. GRC profiled horizontal band (every three storeys)
- 2. GRC square profile column cladding
- 3. Aluminium perforated panel to window head
- 4. Window with DGU floor-to-ceiling top-hung casement
- 5. GRC single skin profiled cladding panel
- 6. Curtain Walling to ground floor
- 7. Glazed balustrade to roof terraces
- 8. Aluminium external glazed door for roof access
- 9. GRC profiled horizontal band along boundary edge
- 10. GRC square profile columns
- 11. Stainless steel cables for climbing plants




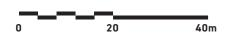


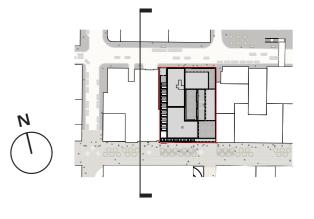


## 5.7 Appearance

West Elevation - Contextual Elevation



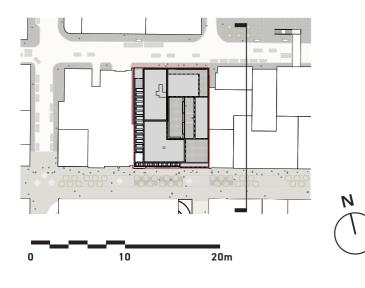




#### East Elevation

#### Indicative materials:

- 1. GRC profiled horizontal band (every three storeys)
- 2. GRC square profile column cladding
- 3. Aluminium perforated panel to window head
- 4. Window with DGU floor-to-ceiling top-hung casement
- 5. GRC single skin profiled cladding panel
- 6. Curtain Walling to ground floor
- 7. Glazed balustrade to roof terraces
- 8. Aluminium external glazed door for roof access
- 9. GRC profiled horizontal band along boundary edge
- 10. GRC square profile columns
- 11. Stainless steel cables for climbing plants

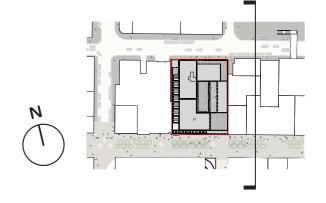


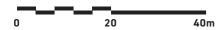


# 5.7 Appearance

East Elevation - Contextual Elevation







## 5.7.7 Bay Elevations

#### Sauchiehall Street

#### Key Elevation



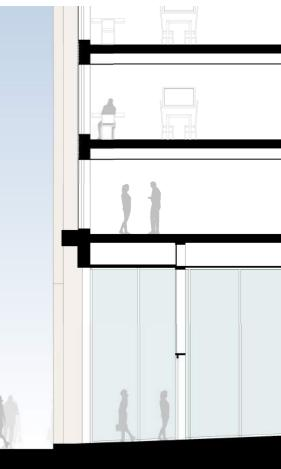
#### Perspective Visualisation



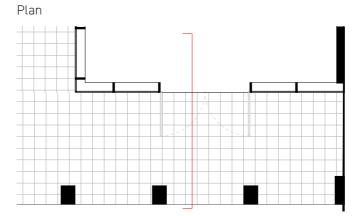
# 



#### Section



- 1. GRC profiled horizontal band (every three storeys)
- 2. GRC square profile column cladding
- 3. Aluminium perforated panel to window head
- 4. Window with DGU floor-to-ceiling top-hung casement
- 5. GRC single skin profiled cladding panel
- 6. Curtain Walling to ground floor
- 7. Glazed balustrade to roof terraces
- 8. Aluminium external glazed door for roof access
- 9. GRC profiled horizontal band along boundary edge
- 10. GRC square profile columns
- 11. Stainless steel cables for climbing plants






#### Sauchiehall Street

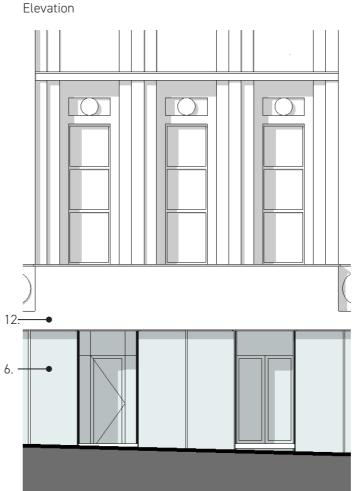
#### Key Elevation

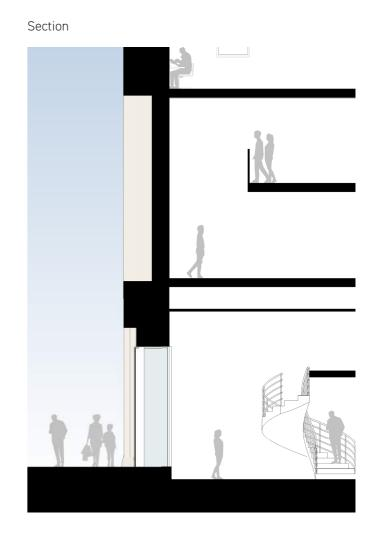


- 1. GRC profiled horizontal band (every three storeys)
- 2. GRC square profile column cladding
- 3. Aluminium perforated panel to window head
- 4. Window with DGU floor-to-ceiling top-hung casement
- 5. GRC single skin profiled cladding panel
- 6. Reinstated shop-front window bays and doors
- 7. Glazed balustrade to roof terraces
- 8. Aluminium external glazed door for roof access
- 9. GRC profiled horizontal band along boundary edge
- 10. GRC square profile columns
- 11. Stainless steel cables for climbing plants
- 12. Reinstated and repaired original facade

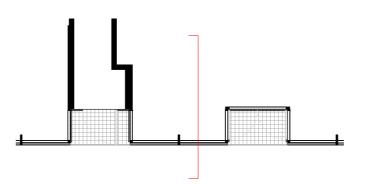














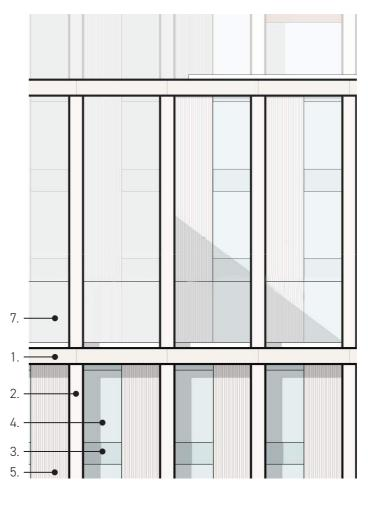
#### Sauchiehall Street

#### Key Elevation




#### Perspective Visualisation



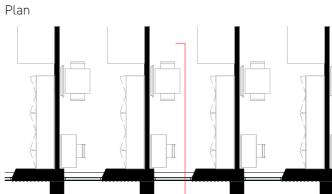


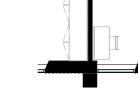
#### Section



#### Indicative materials:


- 1. GRC profiled horizontal band (every three storeys)
- 2. GRC square profile column cladding
- 3. Aluminium perforated panel to window head
- 4. Window with DGU floor-to-ceiling top-hung
- 5. GRC single skin profiled cladding panel
- 6. Curtain Walling to ground floor
- 7. Glazed balustrade to roof terraces
- 8. Aluminium external glazed door for roof access
- 9. GRC profiled horizontal band along boundary edge
- 10. GRC square profile columns
- 11. Stainless steel cables for climbing plants





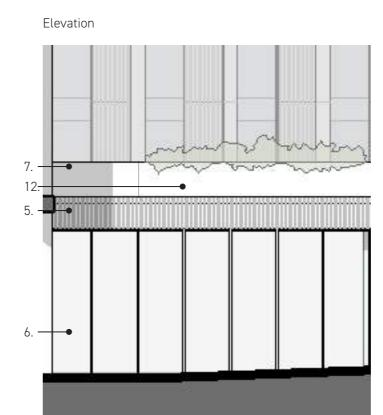
Elevation

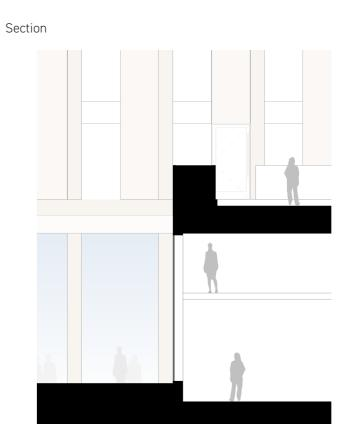
#### 'Wellington Arcade'



#### Perspective Visualisation

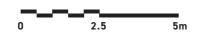




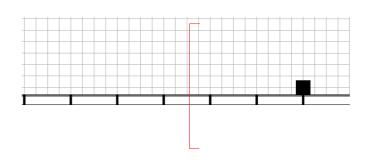


#### Indicative materials:


- 1. GRC profiled horizontal band (every three storeys)
- 2. GRC square profile column cladding
- 3. Aluminium perforated panel to window head
- 4. Window with DGU floor-to-ceiling top-hung casement
- 5. GRC single skin profiled cladding panel
- 6. Curtain Walling to ground floor
- 7. Glazed balustrade to roof terraces
- 8. Aluminium external glazed door for roof access
- 9. GRC profiled horizontal band along boundary edge
- 10. GRC square profile columns
- 11. Stainless steel cables for climbing plants
- 12. Metal planter with perforated pattern




#### Plan

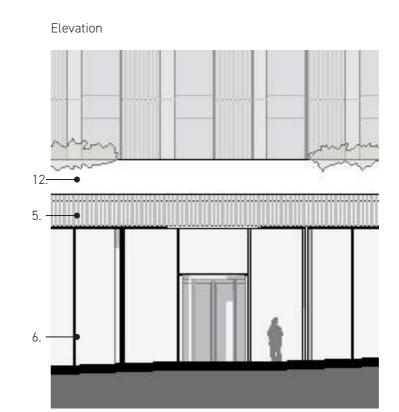


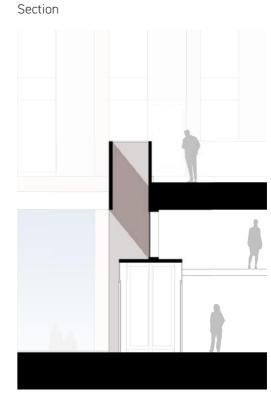
#### 'Wellington Arcade'



#### Perspective Visualisation






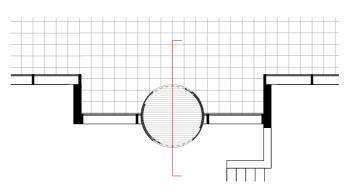


#### Indicative materials:


- 1. GRC profiled horizontal band (every three storeys)
- 2. GRC square profile column cladding
- 3. Aluminium perforated panel to window head
- 4. Window with DGU floor-to-ceiling top-hung casement
- 5. GRC single skin profiled cladding panel
- 6. Curtain Walling to ground floor
- 7. Glazed balustrade to roof terraces
- 8. Aluminium external glazed door for roof access
- 9. GRC profiled horizontal band along boundary edge
- 10. GRC square profile columns
- 11. Stainless steel cables for climbing plants
- 12. Metal planter with perforated pattern



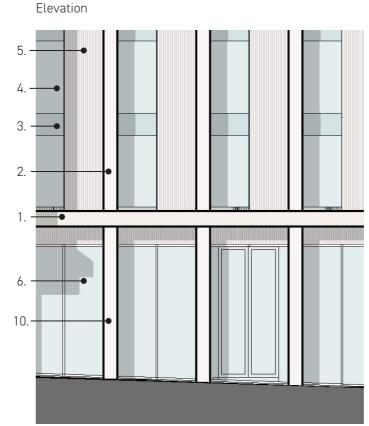
## Plan

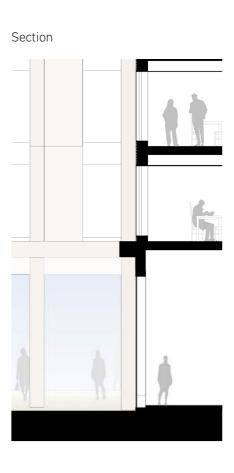


#### 'Wellington Arcade'







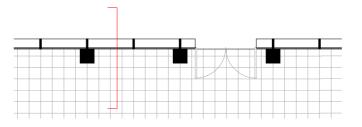


#### Indicative materials:

- 1. GRC profiled horizontal band (every three storeys)
- 2. GRC square profile column cladding
- 3. Aluminium perforated panel to window head
- 4. Window with DGU floor-to-ceiling top-hung casement
- 5. GRC single skin profiled cladding panel
- 6. Curtain Walling to ground floor
- 7. Glazed balustrade to roof terraces
- 8. Aluminium external glazed door for roof access
- 9. GRC profiled horizontal band along boundary edge
- 10. GRC square profile columns
- 11. Stainless steel cables for climbing plants




Plan



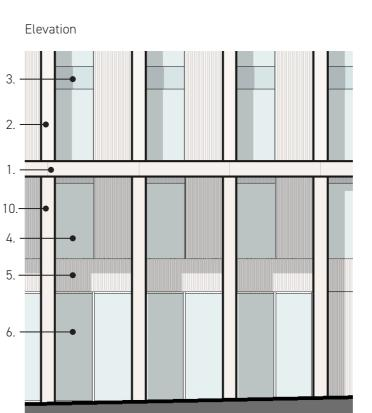
#### Renfrew Street

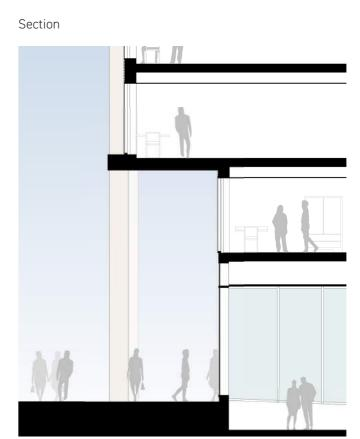
#### Key Elevation



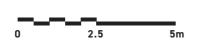
#### Perspective Visualisation

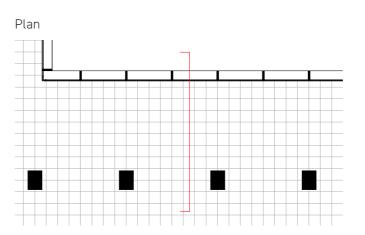







- 1. GRC profiled horizontal band (every three storeys)
- 2. GRC square profile column cladding
- 3. Aluminium perforated panel to window head
- 4. Window with DGU floor-to-ceiling top-hung casement
- 5. GRC single skin profiled cladding panel
- 6. Curtain Walling to ground floor
- 7. Glazed balustrade to roof terraces
- 8. Aluminium external glazed door for roof access
- 9. GRC profiled horizontal band along boundary edge
- 10. GRC square profile columns
- 11. Stainless steel cables for climbing plants





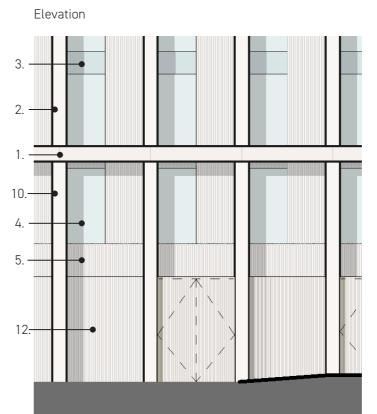
#### Renfrew Street

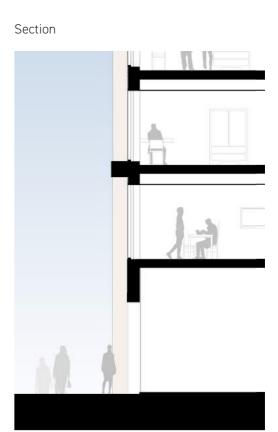
#### Key Elevation



#### Perspective Visualisation

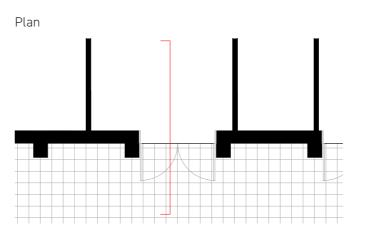






- 1. GRC profiled horizontal band (every three storeys)
- 2. GRC square profile column cladding
- 3. Aluminium perforated panel to window head
- 4. Window with DGU floor-to-ceiling top-hung casement
- 5. GRC single skin profiled cladding panel
- 6. Curtain Walling to ground floor
- 7. Glazed balustrade to roof terraces
- 8. Aluminium external glazed door for roof access
- 9. GRC profiled horizontal band along boundary edge
- 10. GRC square profile columns
- 11. Stainless steel cables for climbing plants
- 12. Pleated profile to match incorporating vertical vents






Elevation

## 5.7 Appearance

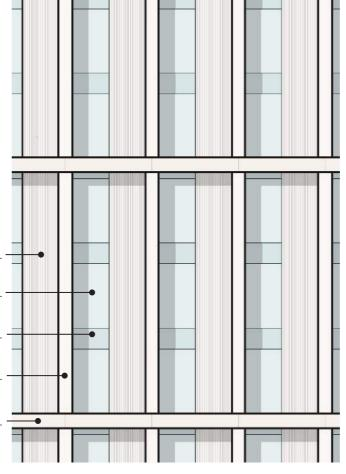
#### Renfrew Street

#### Key Elevation

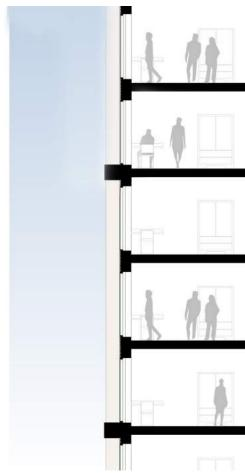


#### Perspective Visualisation

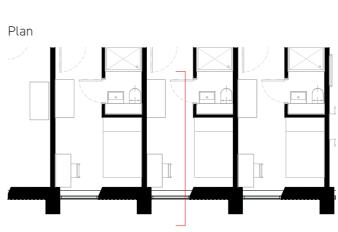


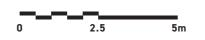


### Section



- 1. GRC profiled horizontal band (every three storeys)
- 2. GRC square profile column cladding
- 3. Aluminium perforated panel to window head
- 4. Window with DGU floor-to-ceiling top-hung casement
- 5. GRC single skin profiled cladding panel
- 6. Curtain Walling to ground floor
- 7. Glazed balustrade to roof terraces
- 8. Aluminium external glazed door for roof access
- 9. GRC profiled horizontal band along boundary edge
- 10. GRC square profile columns
- 11. Stainless steel cables for climbing plants





#### Renfrew Street

5.0 Design

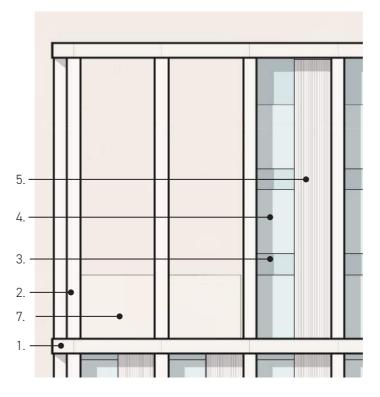
#### Key Elevation



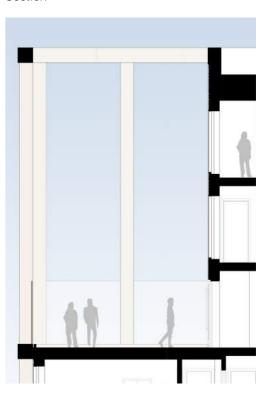
#### Perspective Visualisation



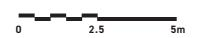
Elevation

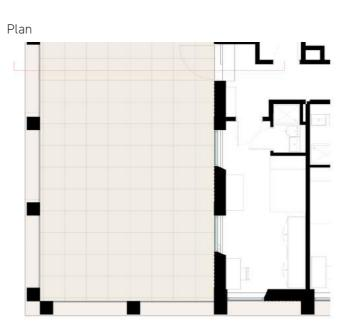


Section



- 1. GRC profiled horizontal band (every three storeys)
- 2. GRC square profile column cladding
- 3. Aluminium perforated panel to window head
- 4. Window with DGU floor-to-ceiling top-hung casement
- 5. GRC single skin profiled cladding panel
- 6. Curtain Walling to ground floor
- 7. Glazed balustrade to roof terraces
- 8. Aluminium external glazed door for roof access
- 9. GRC profiled horizontal band along boundary edge
- 10. GRC square profile columns
- 11. Stainless steel cables for climbing plants





5.7.8 Visualisations



Sauchiehall Street looking west.



Wellington Street looking north.