

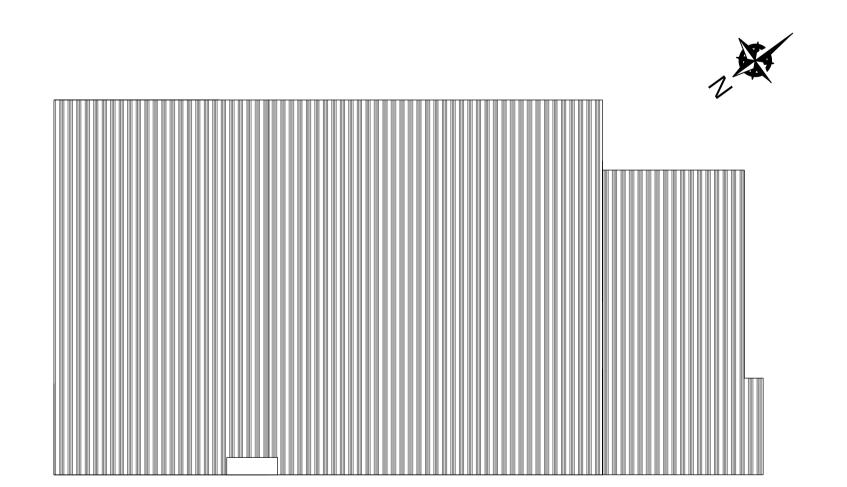
SCALE 1:50@A1

SCALE 1:50@A1

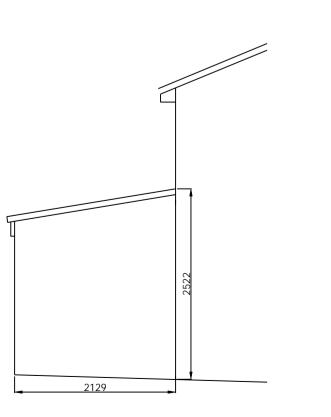
BEDROOM BEDROOM FIRST FLOOR: FLOOR PLAN



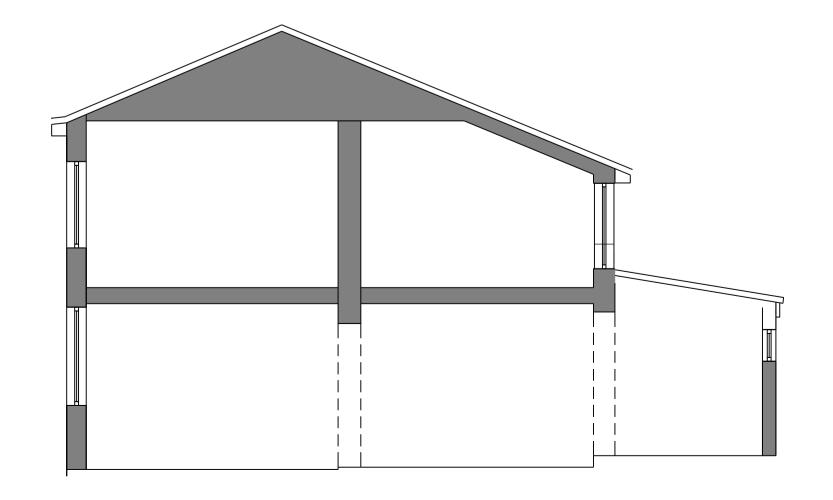




ROOF PLAN: PLAN VIEW SCALE 1:50@A1



ELEVATION C: SIDE ELEVATION SCALE 1:50@A1



SECTION D: SECTION THROUGH SCALE 1:50@A1

DESCRIPTION 00 12.09.2023 EXISTING DETAILS PRODUCED 2 THE PARK PROJECT NUMBER: 9000_0127

. THE DRAWING IS INTENDED FOR THE LOCAL AUTHORITY TO HELP ILLUSTRATE COMPLIANCE TO THE BUILDINGS REGS. SHOULD THE CONTRACTOR FOOLOW THE DRAWINGS THEY ARE TO TAKE RESPONSIBILITY FOR THE CONSTRUCTION OF THE BUILDING INCLUDING COMPLIANCE TO THE REGS, FINAL DETAILS, APPEARANCE AND LOCATION OF ANY STRUCTURAL ELEMENTS 2. DRAWINGS TO BE READ IN CONJUNCTION WITH APPROVED PLANNING DRAWINGS AND APPROVED STRUCTURAL

CALCULATIONS. NO WORK IS TO COMMENCE ON SITE UNTIL ALL

I. THIS DRAWING MUST NOT BE SCALED, WORK TO DIMENSIONS

8. CONTRACTOR TO CONFIRM ALL ON SITE DIMENSIONS AND LEVELS PRIOR TO MANUFACTURE /INSTALLATION.

5. ANY CONSTRUCTION/MANUFACTURE DRAWINGS IN THIS DOCUMENT ARE INDICATIVE. IT IS THE RESPONSIBILITY OF THE CONTRACTOR TO ENSURE THEY ARE FIT FOR PURPOSE, AND

6. THE CONTENTS OF THIS DOCUMENT ARE THE PROPERTY OF BEVERLEY ANN DESIGN LTD AND MUST NOT BE COPIED OR

DISTRIBUTED IN WHOLE OR PART WITHOUT FORMAL CONSENT.

PLANNING CONDITIONS ARE APPROVED.

MAKE AMENDMENTS WHERE NECESSARY.

PROJECT ADDRESS:
2 THE PARK MANNINGTREE ESSEX

SCALE BAR 1:50 (Meters)

DRAWING NAME:
EXISTING FLOOR PLANS AND
ELEVATIONS

PLANNING APPLICATION

DRAWING NUMBER: REVISION: 0127-A-100 00

DRAWING STATUS: EXISTING 1:50@A1

DATE: DRAWN: 12.09.2023 B.Ann B.Ann

