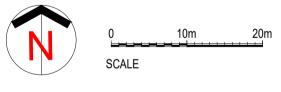


BLOCK PLAN - 1:500 @ A1



SIGNAGE KEY:

Fascia Sign
Projecting Sign
Statutory Signage

- ATM Surround
- Window Message



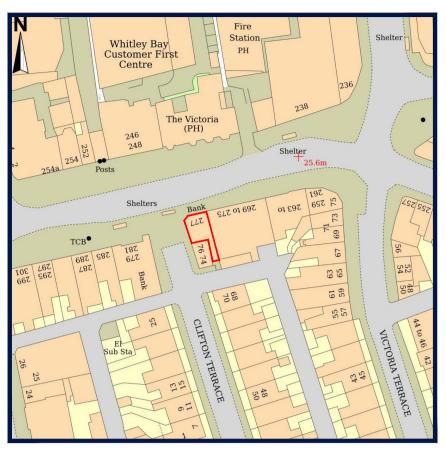
ISG Boleyn House, St Augustines Business Park, Whitstable Kent CT5 2QJ © This drawing remains the Copyright of Four Architecture and Design and may not be reproduced in whole or in any part without prior written permission.

All proprietory goods and materials are to be fitted in accordance with manufacturer's instructions. Codes of Practise and British Standards. All dimensions to be verified by the Contractor on site. Do not scale drawings, work to figured dimensions only.

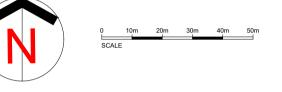
ALL REFERENCES SHOULD BE READ IN CONJUNCTION WITH THE MOST CURRENT NATIONWIDE DESIGN GUIDES.

– Fascia Sign ATM Surround

- Projecting Sign



LOCATION PLAN - 1:1250 @ A1



REVISIONS BRANCH NAME WHITLEY 277 Whitley Whitley Ba SCALE @ A1:

DRAWN BY:

MK

nationwide

WHITLEY BAY (0821) Brand Update

	LETTER	R DESCRIPTION						
ME & PREFIX: Y BAY tley Road, Bay, NE26 2TT				-	DRAWING TYPE: LOCATION AND BLOCK PLAN			
1:	\$	SCALE @ A3:	DATE DRAWN: 07.03.2024	STATUS:	PROPERTY LOCATION CODE:	DRAWING REF NO:		REV.
		CHECKED BY & DATE: JNA	JOB REF:	PL	WH02	PL.00.		•