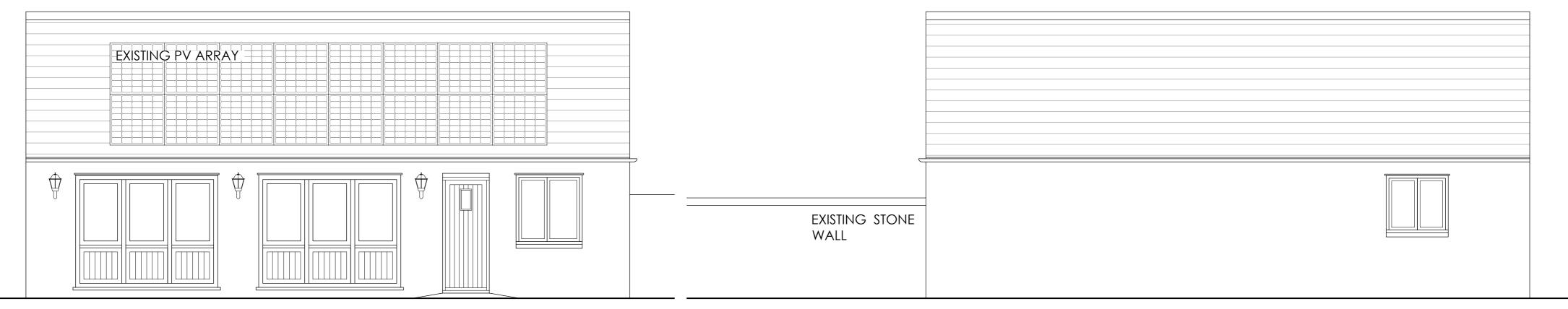
Do not scale off this drawing — All dimensions and setting out to be verified on site. If in doubt contact the originator for clarification.

This drawing is the property of FRAMEWORK. Copyright is reserved by them and the drawing is issued the condition that it is not copied, reproduced, retained or disclosed to any unauthorised person, either wholly or in part without the consent in writing of FRAMEWORK

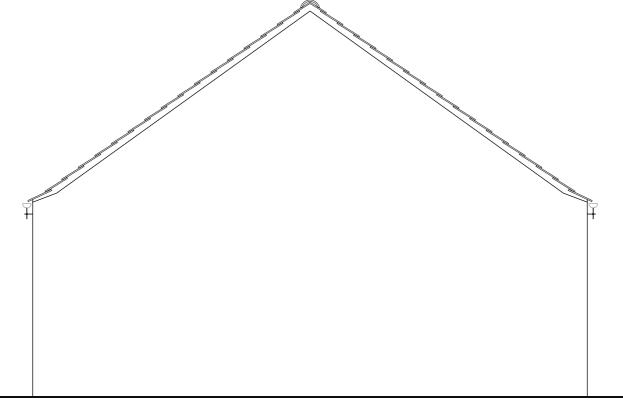


Front elevation

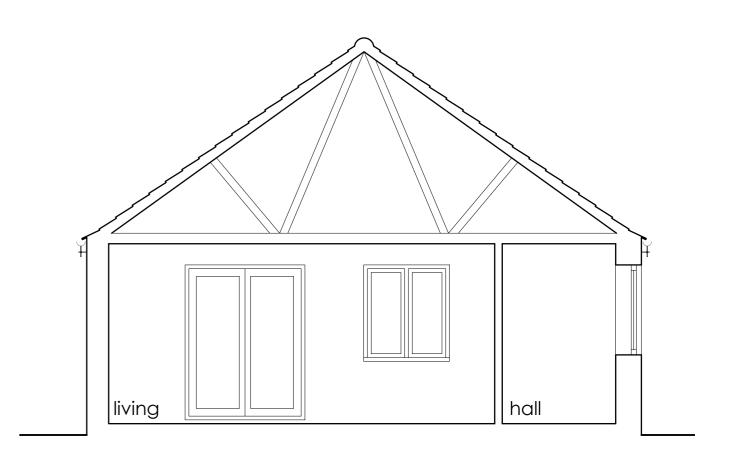
NEW THERMALLY EFFICIENT TIMBER WINDOWS AND DOORS

Rear elevation





Side elevation



Section A-A

| Α | PLANNING ISSUE | | | 29.02.2024 | JA |
|--------------------------------------------------------------|----------------|---------------------------------------------|---------|-----------------------|---------------------|
| Rev | Revision note | | | Date | Drawn by |
| | | MANOR FARM CHURCH HILL WASHINGBOROUGH | | | |
| | | Drawn by CP | Checked | Date AUG 2023 | Scale 1:50 at A2 |
| Framework Architects | | PROPOSED ELEVATIONS AND SECTIONS OF ANNEX | | Dwg No J2321 00106 | Rev A |
| 2 MADINESTIDIOS BUBTON IANE END BUBTON WATERS UNCOIN IN1 20A | | | | | |

3 MARINE STUDIOS, BURTON LANE END, BURTON WATERS, LINCOLN, LN1 2UA

Copyright © 2015 Framework