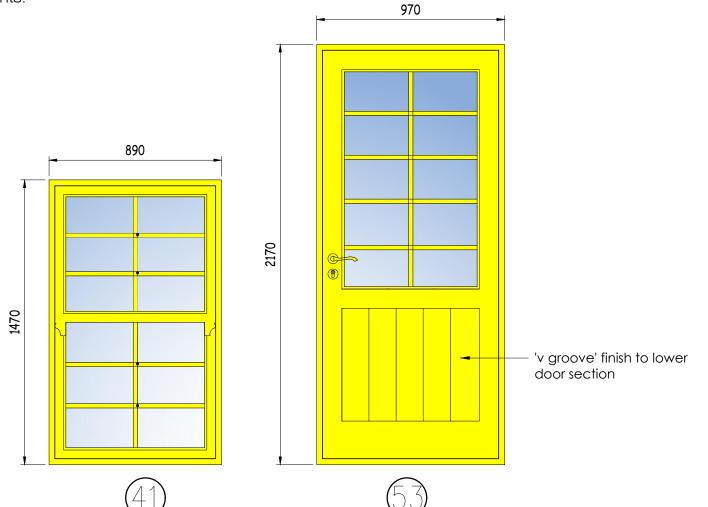
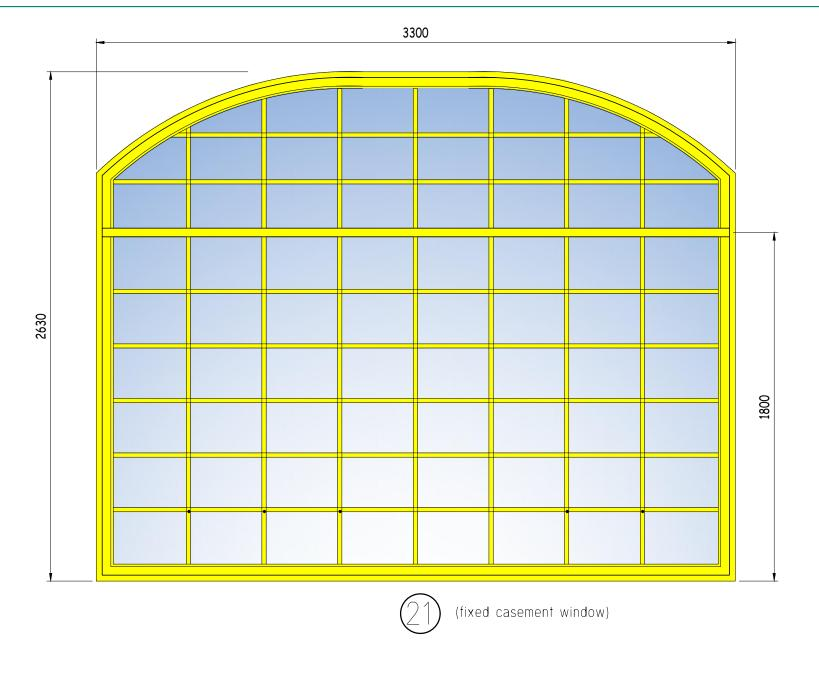


photo of (south west) elevation as existing viewed from courtyard.



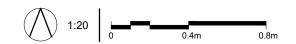


Replace existing single glazed sash and case/casement windows and single door as indicated, with proposed engineered hardwood double glazed sash and case/casement windows and door.

Windows to be paint finished WHITE inside and WHITE outside Black spacer bar 16mm wide

double glazed with toughened 'low E' argon filled glass.

sash proportions to match existing with 22mm astragal detail as shown.



Proposed Windows and Door scale: 1.20

**GROUND FLOOR** 



s. battrick 27/02/24

12042 - 07

as noted