

location plan [SCALE 1:1250]





01564 730 191 www.progressionarchitects.com the dairy . packwood road . lapworth . b94 6ej

For:

Morton Titterton

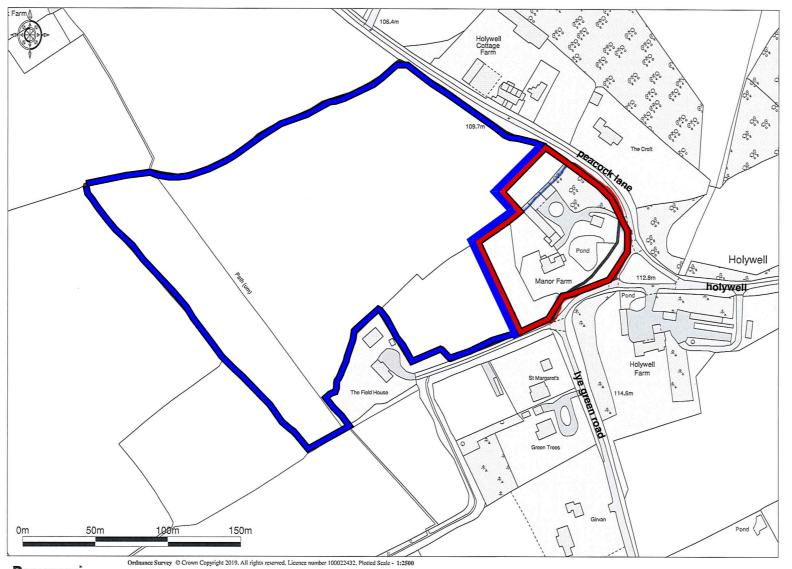
At:

Manor Farm Barns Holywell Warwickshire CV35 7BH

Tuesday, 16 January 2024

PAL.TITCV357BH

Application Documents >



Promap LANDMARK INFORMATION GR

location plan [SCALE 1:2500]

TO ENSURE CORRECT SCALE PRINT AT A3

1 2 3 4 5

address: PAL.TITCV357BH

date: 16/01/2024

scale: As Indicated

dwg no.: PAL.011



a: the dairy, packwood road, lapworth solihull, west midlands b94 6ej t: 01564 730 191

e: info@progressionarchitects.com

'do not scale from this drawing'

architects to be notified of any discrepancies in figures, dimension and between site conditions and drawings

this drawing and the works depicted within are the copyright of:

Progression Architects Ltd. & Progression Technical Services Ltd.

and may not be reproduced or amended except by written
permission of:

permission of:

Progression Architects Ltd. & Progression Technical Services Ltd.
and for use on this site only

before commencement of the works the contractor must check and verify all buildings and site dimensions and levels, all relevant sewer outfalls, invert levels and connection points.

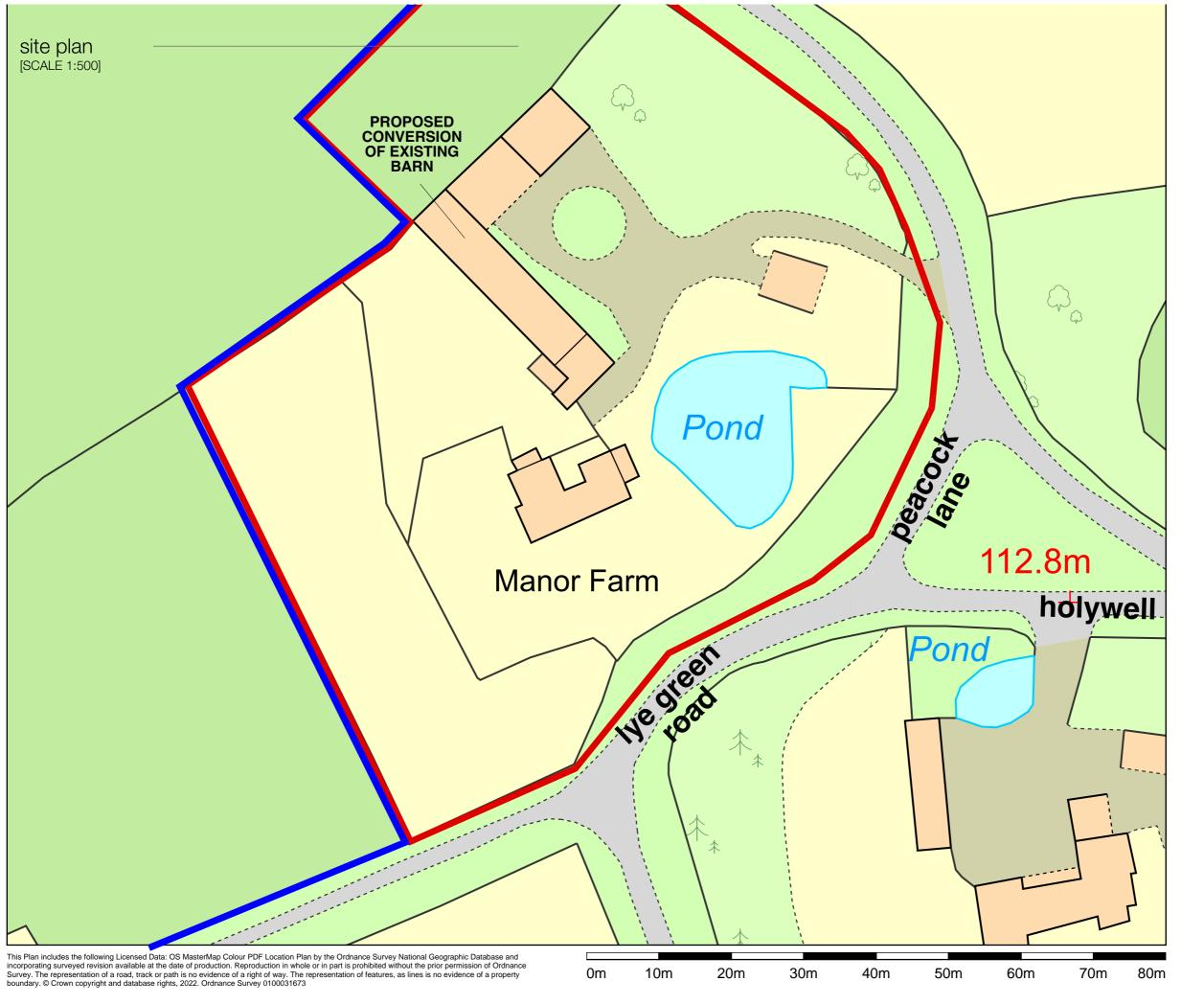
this drawing must be read in conjunction with and checked against all structural, specialist and detail, layout and engineering drawings.

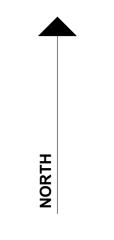
discrepancies must be reported to the Architect

the contractor must satisfy himself with the adequacy of the site investigation information and should ensure that adequate foundations appropriate to the ground conditions are used for any part of the works

this drawing should not be relied upon to give information on ground conditions and foundations

the contractor is to carry out the work in compliance with the Building Regulations, relevant current British Standards and where appropriate NHBC, Zurich, AXA Equity or similar organisations are involved, to their standards of compliance





TO ENSURE CORRECT SCALE PRINT AT A3

address: PAL.TITCV357BH

scale: As Indicated

dwg no.: PAL.02

architects town planners

otl

a: the dairy, packwood road, lapworth solihull, west midlands b94 6ej t: 01564 730 191

'do not scale from this drawing'

chitects to be notified of any discrepancies in figures, dimension and between site conditions and drawings

e: info@progressionarchitects.com

this drawing and the works depicted within are the copyright of: Progression Architects Ltd. & Progression Technical Services ttd. and may not be reproduced or amended except by written

permission of:

Progression Architects Ltd. & Progression Technical Services Ltd.
and for use on this site only

before commencement of the works the contractor must check and verify all buildings and site dimensions and levels, all relevant sewer outfalls, invert levels and connection points.

this drawing must be read in conjunction with and checked agains all structural, specialist and detail, layout and engineering drawing:

discrepancies must be reported to the Architec

the contractor must satisfy himself with the adequacy of the site investigation information and should ensure that adequate foundations appropriate to the ground conditions are used for an part of the works

this drawing should not be relied upon to give information or ground conditions and foundations

the contractor is to carry out the work in compliance with the Building Regulations, relevant current British Standards and where appropriate NHBC, Zurich, AXA Equity or similar organisations are involved, to their standards of compliance