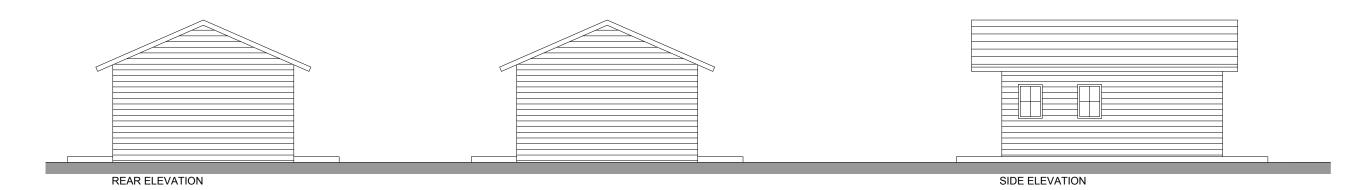
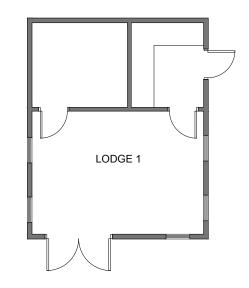
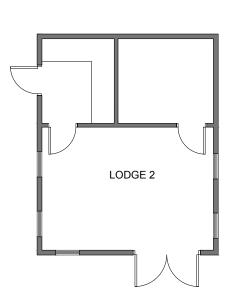
Due to the inaccuracies of scanning, scanned images should not be scaled.











CLIENT:

PROJECT:

CLIFFS BARN, THE ATACC GROUP, MAWDESLEY

DRAWING TITLE:

**EXISTING LODGE PLANS AND ELEVATIONS** 

DRAWING NUMBER:

0234 - 1001

STATUS:

**PLANNING** 

DATE: 24/03/2024

SCALE:

1:100 @ A3

REV DESCRIPTION

Llewellin Architectural Design Ltd 18 Ashdale Crescent, Penwortham, Preston, PR1 9ZG

TEL: 07912791097 EMAIL: llewellinad@outlook.com www.llewellinarchitecturaldesign.co.uk