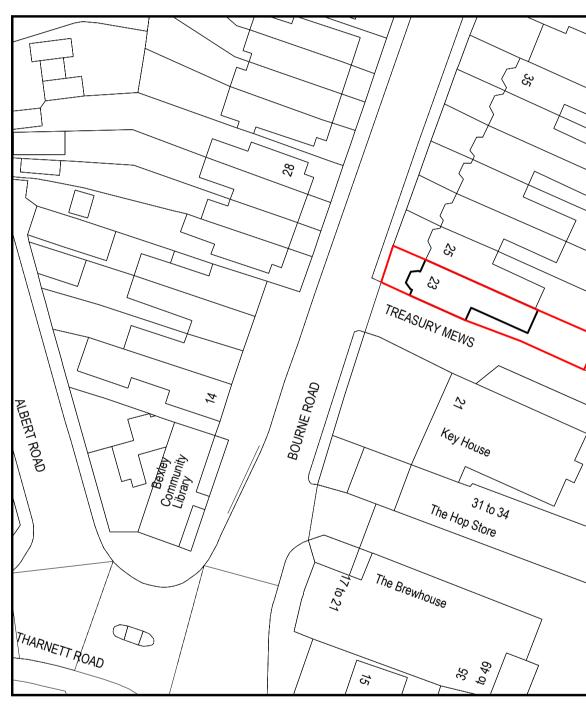


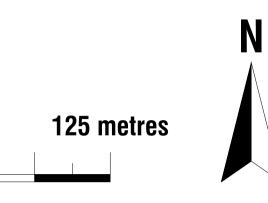
Location Plan Scale 1:1250



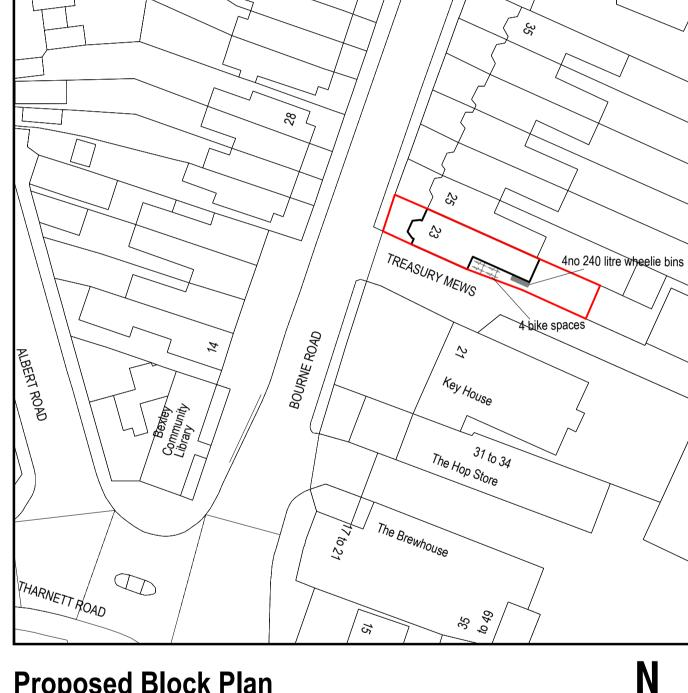
Existing Block Plan Scale 1:500

50 metres 0

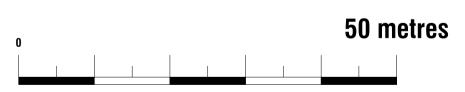
Note to Contractor: Contractor is recommended to carry out an intrusive site investigation prior to commencing works on site to ensure all details designed for this project are appropriate. Contractor to cross reference with Structural Calculations package for suitability, to assess site levels and confirm any design assumptions within the calculations package prior to works commencing on site. If the Contractor requires any additional information, please send a Request For Information to hello@planituk.co.uk before ordering materials and starting the works - requests will be acknowledged and responded to as soon as possible. Please ensure that the drawings have been submitted to Building Control for a Full Plans submission and the compliance report has been discharged before starting works on site.







Proposed Block Plan Scale 1:500



Drawn by:	Project:	Date:
FD	23 Bourne Road, Bexley, DA5 1LW	02.04.2024
Client:	Drawing Title:	Scale @A1:
	EXISTING BLOCK PLAN	1:500, 1:1250
-		1.000, 1.1200

	No.: 23-2106	
	Rev: 03	
Page: D01		Plan It Architectural Services
		www.planituk.co.uk