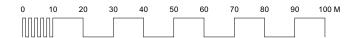
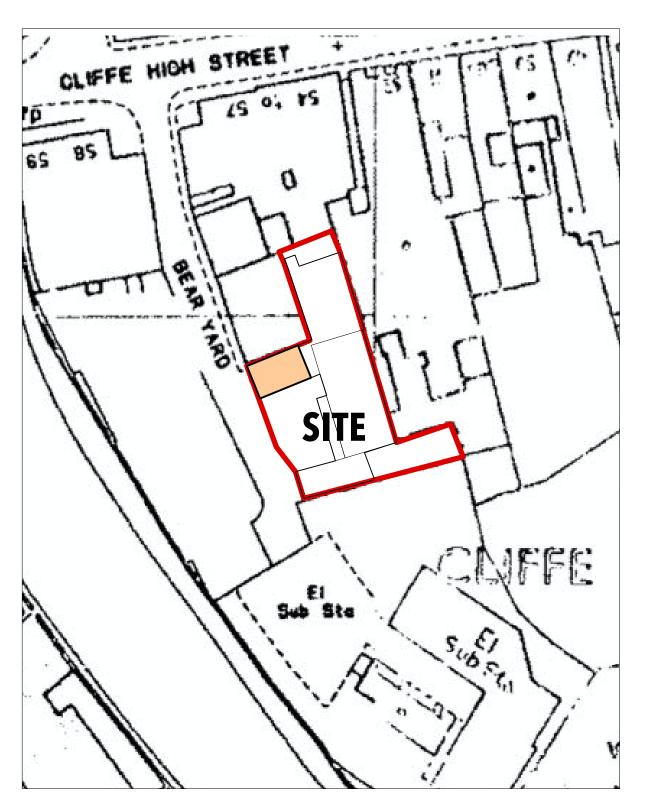


LOCATION PLAN 1:1250

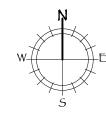




BLOCK PLAN 1:500



This drawing is the copyright of the Author. It may not be reproduced in whole or in part without permission. Content subject to site survey and Health & Safety risk assessment. DO NOT SCALE.



Rev Date Description

Client
J SWAN ESQ

Project

4 BEAR YARD LEWES

Drawing
LOCATION & BLOCK PLANS
AS PROPOSED

 Scale
 Status
 Date

 1:1250/500 @A3
 PLANNING
 7.2.24

 Drawing No.
 Revision

308-P8