



# IT'S THE DETAIL THAT MAKES THE DIFFERENCE!

We are passionate about wood and since our launch, our suite of products has led the market in the breadth of application, uniqueness of design, quality of construction and performance in use.

Attention to detail is a hallmark we are proud of. Our collection has been carefully and sensitively tailored to complement the English home - whether you live in a period villa, a barn conversion or a more modern property in need of contemporary flair. Unlike timber windows of old, our products will not twist, will not rot and require very little maintenance. High levels of insulation and security ensure there is no need to sacrifice beauty for comfort.

The Timber Windows service is delivered with care by knowledgeable local specialists whose reputation is built on providing an attentive service from initial enquiry to the completion of your project.

Installing well-made, well-specified timber windows can really enhance the beauty and value of your home. We look forward to working with you on your exciting project!

# CONTENTS

| Casement Windows                 | 3  |
|----------------------------------|----|
| Overview                         | 4  |
| Item Summary                     | 5  |
| Products at a Glance             | 6  |
| Itemised Product Specifications  | 8  |
| What makes our products special? | 20 |



# CASEMENT WINDOWS

Smooth to open and beautiful to the touch, the Timber Windows range of Casement Windows provide an appearance that can only be achieved with genuine timber.

With a wide range of designs available, we are confident you will find the perfect Casement Windows for your home - whether you are after a traditional look or something sharper and more contemporary.

Warm, quiet and secure, with timber guaranteed for decades, our casement windows incorporate a host of technical innovations for absolute peace of mind.

The range is presented in a wide variety of colours and stains, including shades complementary to Farrow & Ball or Fired Earth palettes.

Working closely with our customers, we ensure that the designs suit the character, age and construction of their homes; tailoring proportions, sightlines and paint colours to suit.

All of our windows use engineered multi-layered, warp and twist resistant timber throughout their construction.

Beautiful handles and fasteners, in a range of finishes and styles can be selected for the perfect accompaniment to your new Casement Windows.



## QUOTATION OVERVIEW FOR: QUOTE REF:





## SCOPE OF PROJECT

Replacement - Carefully remove existing items, prepare openings and supply and fit replacements. To include all making good of aperture ready for final decoration by others. All installed in full compliance with Building Regulations Document L (2021 edition incorporating 2023 amendments) by our trained and experienced installers.

## TECHNICAL SPECIFICATION

All products in multi-layer Engineered Meranti sections for added stability. Internally beaded throughout for security. Factory glazed with argon gas filled double glazed units featuring soft-coat energy saving glass. Drained and vented sections to protect against sealed unit failure. Fully factory finished with high performance, micro-porous paint treatments. Conventional Cottage Casement windows with high security multi-point locking systems and locking handles. Flush casement windows with high security multi-point locking systems and locking handles.





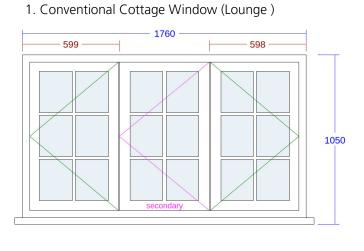
## GUARANTEES

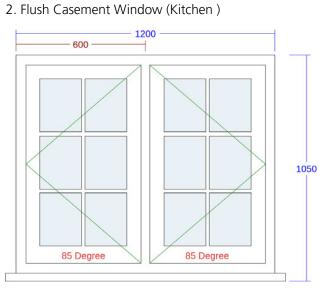




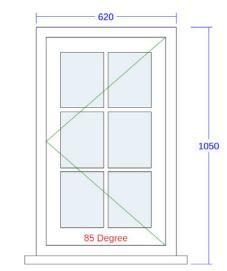
| ITEM | N QTY | ITEM REFERENCE | PRODUCT                     | REMARKS  |
|------|-------|----------------|-----------------------------|--|
| 1    | 1     | Lounge         | Conventional Cottage Window | Monkeytail - Black handle. Astragal Squares. Dual Colour.    |
| 2    | 1     | Kitchen        | Flush Casement Window       | Monkeytail - Black handle. Astragal Squares. Dual Colour.    |
| 3    | 1     | Kitchen        | Flush Casement Window       | Monkeytail - Black handle. Astragal Squares. Dual Colour.    |
| 4    | 1     | Kitchen        | Flush Casement Window       | Monkeytail - Black handle. Astragal Squares. Dual Colour.    |
| 5    | 1     | Landing        | Flush Casement Window       | Monkeytail - Black handle. Astragal Squares. White Finished. |
| 6    | 1     | Bedroom 1      | Flush Casement Window       | Monkeytail - Black handle. Astragal Squares. Dual Colour.    |
| 7    | 1     | Bedroom 1      | Flush Casement Window       | Monkeytail - Black handle. Astragal Squares. White Finished. |
| 8    | 1     | Study          | Flush Casement Window       | Monkeytail - Black handle. Astragal Squares. White Finished. |
| 9    | 1     | Bedroom 2      | Flush Casement Window       | Monkeytail - Black handle. Astragal Squares. Dual Colour.    |
| 10   | 1     | Bedroom 2      | Flush Casement Window       | Monkeytail - Black handle. Astragal Squares. Dual Colour.    |
| 11   | 1     | Bathroom       | Flush Casement Window       | Monkeytail - Black handle. Astragal Squares. Dual Colour.    |
| 12   | 1     | Bedroom 3      | Flush Casement Window       | Monkeytail - Black handle. Astragal Squares. Dual Colour.    |



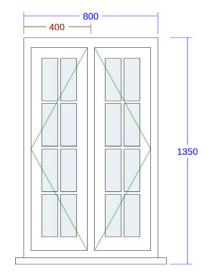




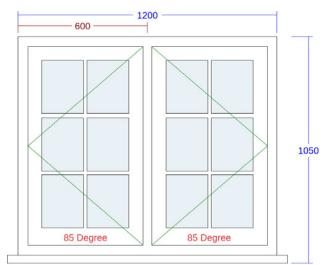
3. Flush Casement Window (Kitchen )



6. Flush Casement Window (Bedroom 1)



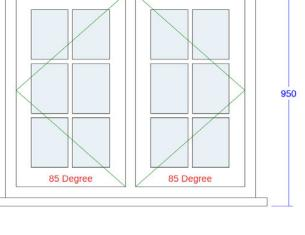
#### 4. Flush Casement Window (Kitchen )



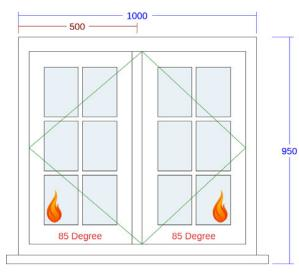
5. Flush Casement Window (Landing )

525

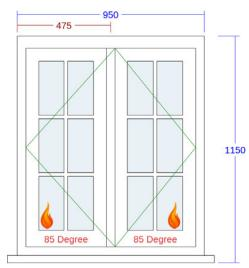
1050



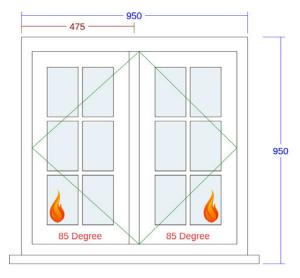
7. Flush Casement Window (Bedroom 1)



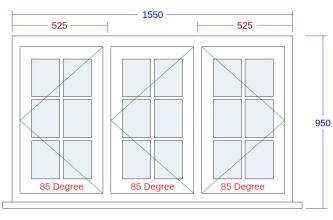
10. Flush Casement Window (Bedroom 2)

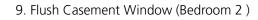


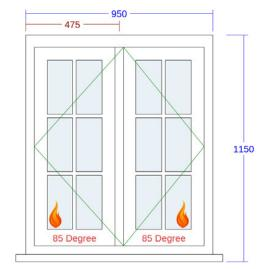
8. Flush Casement Window (Study)



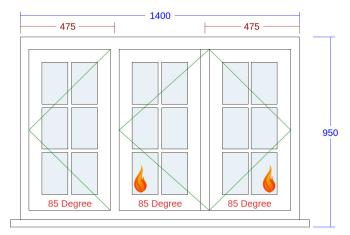
11. Flush Casement Window (Bathroom )





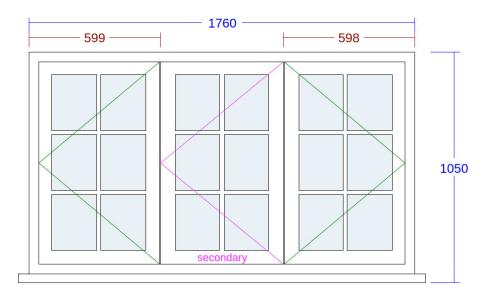


12. Flush Casement Window (Bedroom 3)



# CONVENTIONAL COTTAGE WINDOW ENGINEERED MERANTI





Drawing Notes: Viewed from outside. Point of arrow denotes hinge position.



| LOOK | CF | ЧÜ | = ` |
|------|----|----|-----|
|      |    |    |     |

Internal Colour White (RAL 9003)

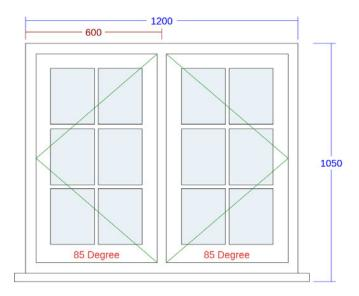
External Colour Tent Grey (RAL 7033)

## SIZE SPECIFICATIONS

| Cill            | 145mm x 38mm (inc. in overall ht) |
|-----------------|-----------------------------------|
| Cill Horns      | 50mm Each Side                    |
| Frame Head Size | 60mm                              |
| Height          | 1050mm                            |
| Size Of Bar     | 18mm                              |
| Width           | 1760mm                            |

| Add Ons Required           | No                             |
|----------------------------|--------------------------------|
| Cill Species               | Engineered Meranti             |
| Dummy Hinges               | None                           |
| FSC <sup>®</sup> Certified | No                             |
| Feature Mould              | Ovolo                          |
| Glass Pattern              | Clear                          |
| Glass Type                 | 4mm Annealed                   |
| Glazing Features           | Astragal Squares               |
| Head Drip                  | None                           |
| Hinge System               | Pivot with Kenrick locks       |
| Peg Stay Alignment         | Opening end pointing to handle |
| Swept Heads                | No                             |
| Trickle Vents Required     | No                             |
| Window Board Required      | No                             |





Drawing Notes: Viewed from outside. Point of arrow denotes hinge position.





COLOUR CHOICES

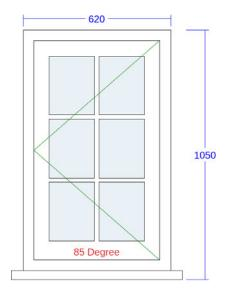
External Colour Tent Grey (RAL 7033)

#### SIZE SPECIFICATIONS

| Cill            | 145mm x 38mm (inc. in overall ht) |
|-----------------|-----------------------------------|
| Cill Horns      | 50mm Each Side                    |
| Frame Head Size | 60mm                              |
| Height          | 1050mm                            |
| Size Of Bar     | 18mm                              |
| Width           | 1200mm                            |

| Add Ons Required           | No                          |
|----------------------------|-----------------------------|
| Cill Species               | Engineered Meranti          |
| Equalise Glass Widths      | Yes                         |
| FSC <sup>®</sup> Certified | No                          |
| Feature Mould              | Ovolo                       |
| Floating Mullion           | No                          |
| Glass Pattern              | Clear                       |
| Glass Type                 | 4mm Annealed                |
| Glazing Features           | Astragal Squares            |
| Head Drip                  | None                        |
| Hinge System               | Friction with Kenrick locks |
| Peg Stay Alignment         | No Pegstay                  |
| Trickle Vents Required     | No                          |
| Window Board Required      | No                          |





Drawing Notes: Viewed from outside. Point of arrow denotes hinge position.



COLOUR CHOICES

Internal Colour



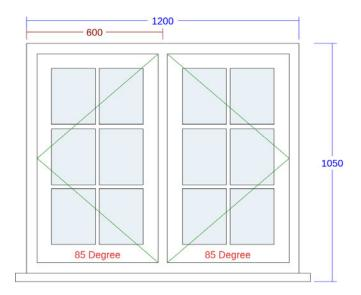


#### SIZE SPECIFICATIONS

| Cill            | 145mm x 38mm (inc. in overall ht) |
|-----------------|-----------------------------------|
| Cill Horns      | 50mm Each Side                    |
| Frame Head Size | 60mm                              |
| Height          | 1050mm                            |
| Size Of Bar     | 18mm                              |
| Width           | 620mm                             |

| Add Ons Required       | No                          |
|------------------------|-----------------------------|
| Cill Species           | Engineered Meranti          |
| FSC® Certified         | No                          |
| Feature Mould          | Ovolo                       |
| Glass Pattern          | Clear                       |
| Glass Type             | 4mm Annealed                |
| Glazing Features       | Astragal Squares            |
| Head Drip              | None                        |
| Hinge System           | Friction with Kenrick locks |
| Peg Stay Alignment     | No Pegstay                  |
| Trickle Vents Required | No                          |
| Window Board Required  | No                          |





Drawing Notes: Viewed from outside. Point of arrow denotes hinge position.





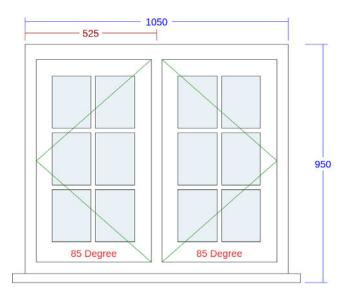
Tent Grey (RAL 7033)

#### SIZE SPECIFICATIONS

| Cill            | 145mm x 38mm (inc. in overall ht) |
|-----------------|-----------------------------------|
| Cill Horns      | 50mm Each Side                    |
| Frame Head Size | 60mm                              |
| Height          | 1050mm                            |
| Size Of Bar     | 18mm                              |
| Width           | 1200mm                            |

| Add Ons Required       | No                          |
|------------------------|-----------------------------|
| Cill Species           | Engineered Meranti          |
| Equalise Glass Widths  | Yes                         |
| FSC® Certified         | No                          |
| Feature Mould          | Ovolo                       |
| Floating Mullion       | No                          |
| Glass Pattern          | Clear                       |
| Glass Type             | 4mm Annealed                |
| Glazing Features       | Astragal Squares            |
| Head Drip              | None                        |
| Hinge System           | Friction with Kenrick locks |
| Peg Stay Alignment     | No Pegstay                  |
| Trickle Vents Required | No                          |
| Window Board Required  | No                          |





Drawing Notes: Viewed from outside. Point of arrow denotes hinge position.

0



Handle

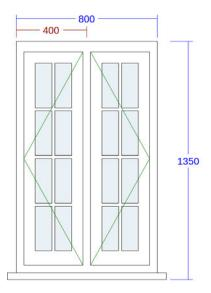


Colour White (RAL 9003)

#### SIZE SPECIFICATIONS

| Cill            | 145mm x 38mm (inc. in overall ht) |
|-----------------|-----------------------------------|
| Cill Horns      | 50mm Each Side                    |
| Frame Head Size | 75mm                              |
| Height          | 950mm                             |
| Size Of Bar     | 18mm                              |
| Width           | 1050mm                            |





Drawing Notes: Viewed from outside. Point of arrow denotes hinge position.

0



Handle



Internal Colour White (RAL 9003)

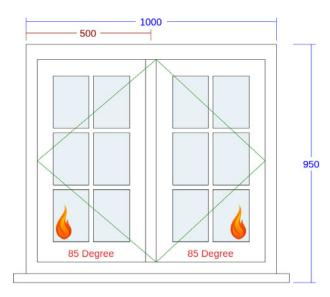
External Colour Tent Grey (RAL 7033)

#### SIZE SPECIFICATIONS

| Cill            | 145mm x 38mm (inc. in overall ht) |
|-----------------|-----------------------------------|
| Cill Horns      | 50mm Each Side                    |
| Frame Head Size | 75mm                              |
| Height          | 1350mm                            |
| Size Of Bar     | 18mm                              |
| Width           | 800mm                             |

| Add Ons Required<br>Cill Species<br>Equalise Glass Widths<br>External Grille Colour<br>FSC® Certified<br>Feature Mould<br>Floating Mullion<br>Glass Pattern<br>Glass Type<br>Glazing Features<br>Head Drip<br>Head Drip Horns<br>Hinge System<br>Peg Stay Alignment<br>Trickle Vent Location<br>Trickle Vent Quantity<br>Trickle Vent Size | No<br>Engineered Meranti<br>Yes<br>White<br>No<br>Ovolo<br>No<br>Clear<br>4mm Toughened<br>Astragal Squares<br>Yes<br>No<br>Friction with Kenrick locks<br>No Pegstay<br>Head of Frame<br>1<br>EA 4300 |
|--|--|
|  | EA 4300  |
| Window Board Required  | No   |





Drawing Notes: Viewed from outside. Point of arrow denotes hinge position.

0



Handle

COLOUR CHOICES

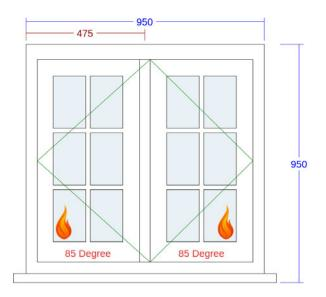
Colour White (RAL 9003)

#### SIZE SPECIFICATIONS

| Cill            | 145mm x 38mm (inc. in overall ht) |
|-----------------|-----------------------------------|
| Cill Horns      | 50mm Each Side                    |
| Frame Head Size | 75mm                              |
| Height          | 950mm                             |
| Size Of Bar     | 18mm                              |
| Width           | 1000mm                            |

| Add Ons Required<br>Cill Species<br>Egress Compliance<br>Equalise Glass Widths<br>External Grille Colour<br>FSC® Certified<br>Feature Mould<br>Floating Mullion<br>Glass Pattern<br>Glass Type<br>Glazing Features<br>Head Drip<br>Head Drip Horns<br>Hinge System<br>Peg Stay Alignment<br>Primary<br>Trickle Vent Location | No<br>Engineered Meranti<br>Fire Escape Compliant<br>Yes<br>White<br>No<br>Ovolo<br>Yes<br>Clear<br>4mm Annealed<br>Astragal Squares<br>Yes<br>No<br>Friction with Kenrick locks<br>No Pegstay<br>Left<br>Head of Frame |
|--|---|
| 5  |   |
| Trickle Vent Quantity  | 1   |
| Trickle Vent Size<br>Window Board Required   | EA 4300<br>No   |
|  | INU   |





Drawing Notes: Viewed from outside. Point of arrow denotes hinge position.

0



Handle



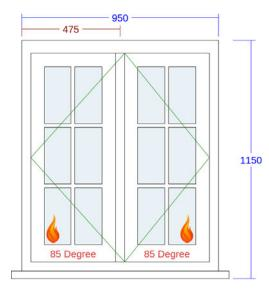
Colour White (RAL 9003)

#### SIZE SPECIFICATIONS

| Cill            | 145mm x 38mm (inc. in overall ht) |
|-----------------|-----------------------------------|
| Cill Horns      | 50mm Each Side                    |
| Frame Head Size | 75mm                              |
| Height          | 950mm                             |
| Size Of Bar     | 18mm                              |
| Width           | 950mm                             |

| Add Ons Required<br>Cill Species<br>Egress Compliance<br>Equalise Glass Widths<br>External Grille Colour<br>FSC® Certified<br>Feature Mould<br>Floating Mullion<br>Glass Pattern<br>Glass Type<br>Glazing Features<br>Head Drip<br>Head Drip Horns<br>Hinge System<br>Peg Stay Alignment | No<br>Engineered Meranti<br>Fire Escape Compliant<br>Yes<br>White<br>No<br>Ovolo<br>Yes<br>Clear<br>4mm Annealed<br>Astragal Squares<br>Yes<br>No<br>Friction with Kenrick locks<br>No Pegstay |
|--|--|
| •  |  |
| 5 ,  | No Pegstay<br>Left<br>Head of Frame<br>1<br>EA 4300  |
| Window Board Required  | No   |





Drawing Notes: Viewed from outside. Point of arrow denotes hinge position.

0



Handle



Internal Colour White (RAL 9003)


> External Colour Tent Grey (RAL 7033)

#### SIZE SPECIFICATIONS

| Cill            | 145mm x 38mm (inc. in overall ht) |
|-----------------|-----------------------------------|
| Cill Horns      | 50mm Each Side                    |
| Frame Head Size | 75mm                              |
| Height          | 1150mm                            |
| Size Of Bar     | 18mm                              |
| Width           | 950mm                             |

| Add Ons Required       | No                          |
|------------------------|-----------------------------|
| Cill Species           | Engineered Meranti          |
| Egress Compliance      | Fire Escape Compliant       |
| Equalise Glass Widths  | Yes                         |
| External Grille Colour | White                       |
| FSC® Certified         | No                          |
| Feature Mould          | Ovolo                       |
| Floating Mullion       | Yes                         |
| Glass Pattern          | Clear                       |
| Glass Type             | 4mm Annealed                |
| Glazing Features       | Astragal Squares            |
| Head Drip              | Yes                         |
| Head Drip Horns        | No                          |
| Hinge System           | Friction with Kenrick locks |
| Peg Stay Alignment     | No Pegstay                  |
| Primary                | Left                        |
| Trickle Vent Location  | Head of Frame               |
| Trickle Vent Quantity  | 1                           |
|                        | 1                           |
| Trickle Vent Size      | EA 4300                     |
| Window Board Required  | No                          |
| 1                      | -                           |





Drawing Notes: Viewed from outside. Point of arrow denotes hinge position.

0



Handle



Internal Colour White (RAL 9003)

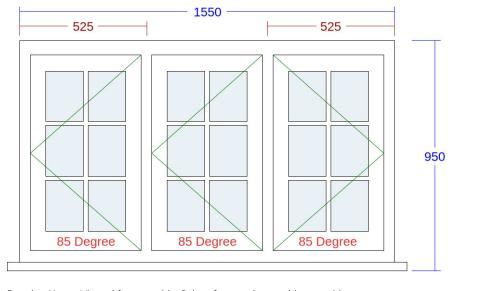
> External Colour Tent Grey (RAL 7033)

#### SIZE SPECIFICATIONS

| Cill            | 145mm x 38mm (inc. in overall ht) |
|-----------------|-----------------------------------|
| Cill Horns      | 50mm Each Side                    |
| Frame Head Size | 75mm                              |
| Height          | 1150mm                            |
| Size Of Bar     | 18mm                              |
| Width           | 950mm                             |

| Add Ons Required       | No                          |
|------------------------|-----------------------------|
| Cill Species           | Engineered Meranti          |
| Egress Compliance      | Fire Escape Compliant       |
| Equalise Glass Widths  | Yes                         |
| External Grille Colour | White                       |
| FSC® Certified         | No                          |
| Feature Mould          | Ovolo                       |
| Floating Mullion       | Yes                         |
| Glass Pattern          | Clear                       |
| Glass Type             | 4mm Annealed                |
| Glazing Features       | Astragal Squares            |
| Head Drip              | Yes                         |
| Head Drip Horns        | No                          |
| Hinge System           | Friction with Kenrick locks |
| Peg Stay Alignment     | No Pegstay                  |
| Primary                | Left                        |
| Trickle Vent Location  | Head of Frame               |
| Trickle Vent Quantity  | 1                           |
|                        | 1                           |
| Trickle Vent Size      | EA 4300                     |
| Window Board Required  | No                          |
| 1                      | -                           |





Drawing Notes: Viewed from outside. Point of arrow denotes hinge position.





Monkeytail - Black Handle





GLASS & FRAME CHOICES

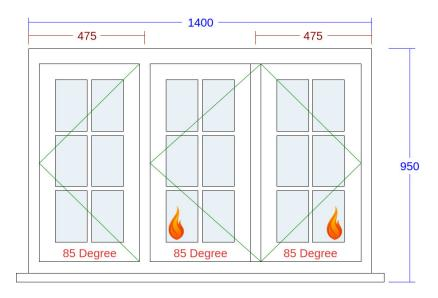
Glass Pattern Satinovo (Obscure Glass)

# SIZE SPECIFICATIONS

| Cill            | 145mm x 38mm (inc. in overall ht) |
|-----------------|-----------------------------------|
| Cill Horns      | 50mm Each Side                    |
| Frame Head Size | 75mm                              |
| Height          | 950mm                             |
| Size Of Bar     | 18mm                              |
| Width           | 1550mm                            |

| Add Ons Required<br>Cill Species<br>Equalise Glass Widths | No<br>Engineered Meranti<br>Yes |
|---|---------------------------------|
| External Grille Colour                                    | White                           |
| FSC® Certified  | No                              |
| Feature Mould   | Ovolo                           |
| Floating Mullion  | No                              |
| Glass Type  | 4mm Annealed                    |
| Glazing Features  | Astragal Squares                |
| Head Drip   | Yes                             |
| Head Drip Horns   | No                              |
| Hinge System  | Friction with Kenrick locks     |
| Peg Stay Alignment  | No Pegstay                      |
| Trickle Vent Location                                     | Head of Frame                   |
| Trickle Vent Quantity                                     | 1                               |
| Trickle Vent Size   | EA 4300                         |
| Window Board Required                                     | No                              |





Drawing Notes: Viewed from outside. Point of arrow denotes hinge position.

0



Handle

#### COLOUR CHOICES

Internal Colour White (RAL 9003)

External Colour Tent Grey (RAL 7033)

#### SIZE SPECIFICATIONS

| Cill            | 145mm x 38mm (inc. in overall ht) |
|-----------------|-----------------------------------|
| Cill Horns      | 50mm Each Side                    |
| Frame Head Size | 75mm                              |
| Height          | 950mm                             |
| Size Of Bar     | 18mm                              |
| Width           | 1400mm                            |

| Add Ons Required<br>Cill Species<br>Egress Compliance<br>Equalise Glass Widths<br>External Grille Colour<br>FSC® Certified<br>Feature Mould<br>Floating Mullion<br>Glass Pattern<br>Glass Type<br>Glazing Features<br>Head Drip<br>Head Drip Horns<br>Hinge System<br>Peg Stay Alignment<br>Primary | No<br>Engineered Meranti<br>Fire Escape Compliant<br>Yes<br>White<br>No<br>Ovolo<br>Yes<br>Clear<br>4mm Annealed<br>Astragal Squares<br>Yes<br>No<br>Friction with Kenrick locks<br>No Pegstay<br>Left |
|---|--|
| Peg Stay Alignment  | No Pegstay   |
| Trickle Vent Location   | Head of Frame  |
| Trickle Vent Quantity   | 1  |
| Trickle Vent Size   | EA 3000  |
|   |  |
| Window Board Required   | No   |



# WHAT MAKES OUR PRODUCTS SPECIAL?

All of our windows and doors are bespoke; this means they are made to the exact requirements of you the customer and of your home. They combine traditional or contemporary appearance with 21st century advances in security and insulation.



**Frames are manufactured using quality, seasoned engineered timber** – which provides resistance against twisting and jamming as the opposing grains even out natural moisture movement.



Comprehensive insurance backed guarantees of up to 30 years – covering your deposits and your installation for added piece of mind.



**Four stage factory sprayed micro-porous coatings** – ensure a pristine, low maintenance finish with a guarantee to the term of 12 years on paint finishes and up to 6 years on stained without the need for redecoration.



Factory fitted energy saving double glazed units – which are almost twice as effective at retaining heat as regular double glazing. Heat reflective coatings and argon filled units provide a class leading U-value of  $1.1 \text{ W/m}^2\text{K}$ .



**Internally beaded glass** – means more secure windows and doors as the glazing cannot be removed from the outside. The bead of externally glazed products is always a point for water ingress, rot and can lead to premature unit failure.



Windows are fitted with perimeter locking systems – which pull the opening window tight against the seals for security, heat insulation and noise insulation. All window handles are key locking to meet current insurance requirements.



**Doors are fitted with full height locking systems** – and solid brass or stainless steel hinges for security and weather tightness. Cylinders are snapsafe, anti- bump, anti- pick and anti- drill to combat modern methods of burglary.



**Vented and drained double glazed units** – allow moisture to escape and air to flow around the seals to prevent premature misting and failure of the glass. Units carry a 10 year guarantee.



**Dual colour and colour matching available** – we are able to offer a range of colours that complement those from well-known paint brands such as Farrow & Ball, Fired Earth and RAL colours.



A huge choice of traditional and contemporary hardware – to suit all types of property. Choose from a purpose designed suite from Samuel Heath and a range of traditional ironmongery designed by 'Timber Windows'.



**Selection of astragal glazing bar sizes** – to choose from. Bars are manufactured as a separate cassette which is preassembled and jointed with screws and staples. It is then bonded to the glass, pinned into the frame and sealed with a 'flexi-seal'. This avoids the problems associated with joinery products when bars are mitred and individually double-sided taped to the glass with no additional protection.