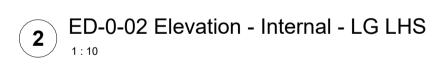



1 ED-0-02 Elevation - External - LG LHS

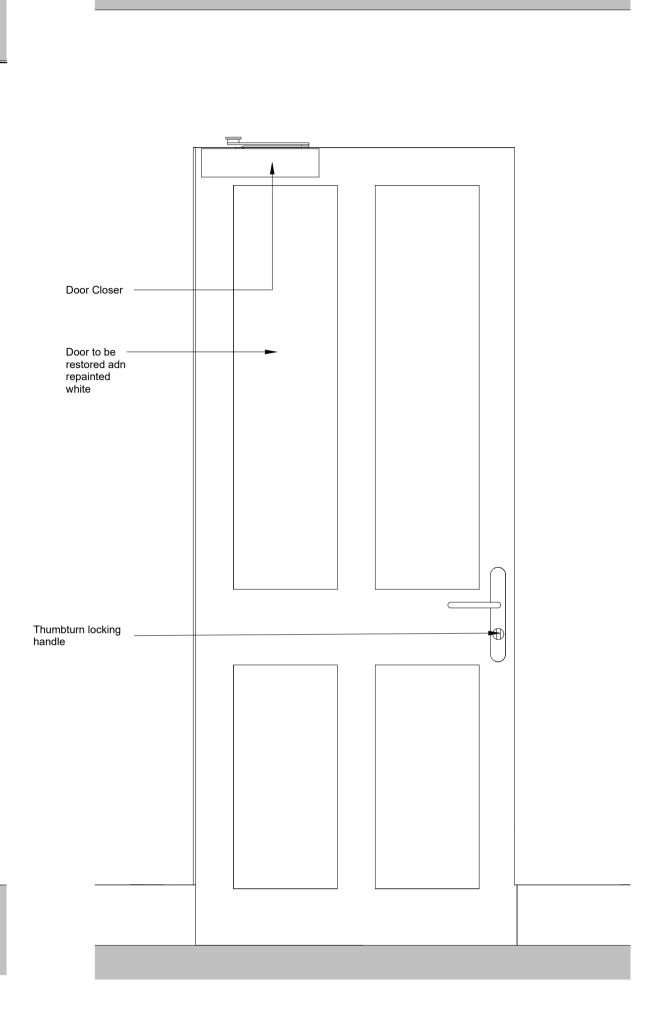
© ECE Westworks Limited. No dimensions to be scaled from drawing except for the puposes of Planning Applications. The contractor should check all dimensions on site. It is the contractors responsibility to ensure compliance with Building Regulations.

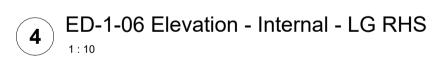






3 ED-1-06 Elevation - External - LG RHS







Job Title 10-12 Cave Street, Bristol

Drawing Title External Door Elevations - West LG

PRELIMINARY								
Status							<u> </u>	
W0904	WW	ZZ	LG	DT	А	0312	S0	
Job No	Origin	Vol	Level	Туре	Role	Number	Status	Rev
SMc	AB						15/03/24	
Drawn	Checked						Date	
Scale 1:10)@A1				mm			
100 0	100	200	300	400	500			
Scale								

CAD Plot Date:03/04/2024 14:23:59