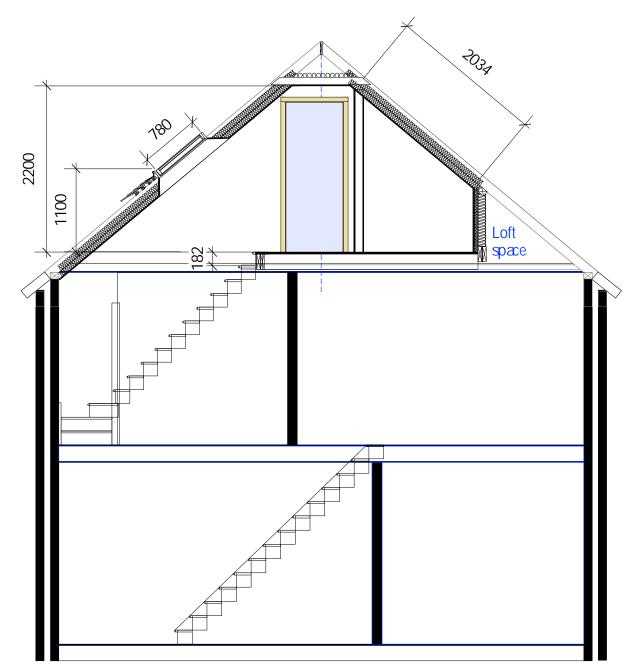
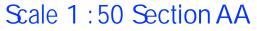
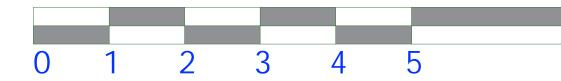


Scale 1:100 Plan









H oldsworth D esigns 12 Greentrees Avenue, Tonbridge, Kent, TN10 4ND

								Drawing
Client	Laura Milkente	Address	4 Sherwood Way	Scale	1:50	Drawing Title	Section AA	Number
	Loft conversion		Tunbridge Wells					
Project	4 Serwood WayTon Wells		Kent TN2 3LL	Drawn by	MGH	Date	03.04.2024	24.41.13
·			1	y	1			

Do not scale from this drawing Report any errors or discrepences Check all measurements before commencing All materials, components & workmanship to comply with all current regulations, codes of practice & manufacturers installation instructions This drawing and all design is the property of Holdsworth Designs

Proposed Additions / modifications

EXTERNAL Connect new loft shower room waste to existing soil stack

INTERNAL Bedroom two Remove existing doorway Create new lobby to new Loft staircase New Fire dorr to bedrroom two Plasterboard, skim, skirtings & architraves New Fire door

Bedroom one Install New Fire door to Bedroom one

Loft room Create loft room New floor joists suspended from 2 no.'flitsh beams' cut into Party walls Create new support wall under rafters Create new ceiling with max.2.126 between rafter support Install 2 no. Velux windows FK08 1180mm x550mm 2x 75mm solid Kingspan Insulation to walls and skceiling Add 50mm Solid Kingspan to party walls between & under rafters Foil tape all joints Plasterboard & skim

Stairwell Create stair well with Landing and staircase Fire door at Loft room acess Install Velux CK01 window over stairs Plasteboard and skim Second fix, skirtings and architraves

Loft Shower room Create sound insulated partition wall with door Install high powered ventilation system Second fix Skitings and architraves Build storage cupboard (show as extra) Install new Shower shower tray & screen New WC & Basin

10