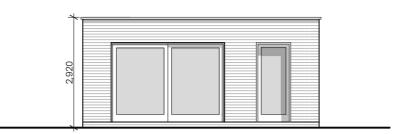


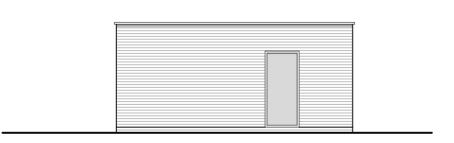
Proposed Outbuilding Floor Plan




Proposed Outbuilding Front Elevation



Proposed Outbuilding Rear Elevation



Proposed Outbuilding Side Elevation



Proposed Outbuilding Side Elevation

In addition to the hazard/risks normally associated with the types of work detailed on this drawing take note of the above. It is assumed that all works on this drawing will be carried out by a competent contractor working, where appropriate, to an appropriate method Construction Risks Statement.

| Maintenance/cleaning Risks | Name of the properties o

IBA ##	arb		Architects Registration Board		

Rev	Description	Date	Initia
lacks	on-Crane Ard	hitactura	
JUCK2		.,,,,,,,,,,,,,,,,,,,,,,,,,,,,,,,,,,,,,,	
7 The Courtyard, 20	C High Street.		
7 The Courtyard, 20 Ruddington,	C High Street,	0115	837 01
, .	C High Street,	0115 hello@jackson-cra	837 01 ane.cc

Project Address

2A North Road, Ruddington, Nottingham,
NG11 6AD

Clie

Mr Gallagher

Drawing Title
Proposed Outbuilding

Project No. Scale Paper Size Drawn By Checked By

24-004 1:100, 1:50 A2

Status Purpose of Issue

Drawing Reference

Project Originator Zone Level Type Role Number Revision
- - - - - - 02004

This document is copyright © of Jackson-Crane Architecure. It shall be read in conjunction with all other associated project information including models, specifications, schedules and related consultants documents. Do not scale from documents. All dimensions to be checked on site. Immediately report any discrepancies, errors or omissions on this document to the Originator. If in doubt ASK.