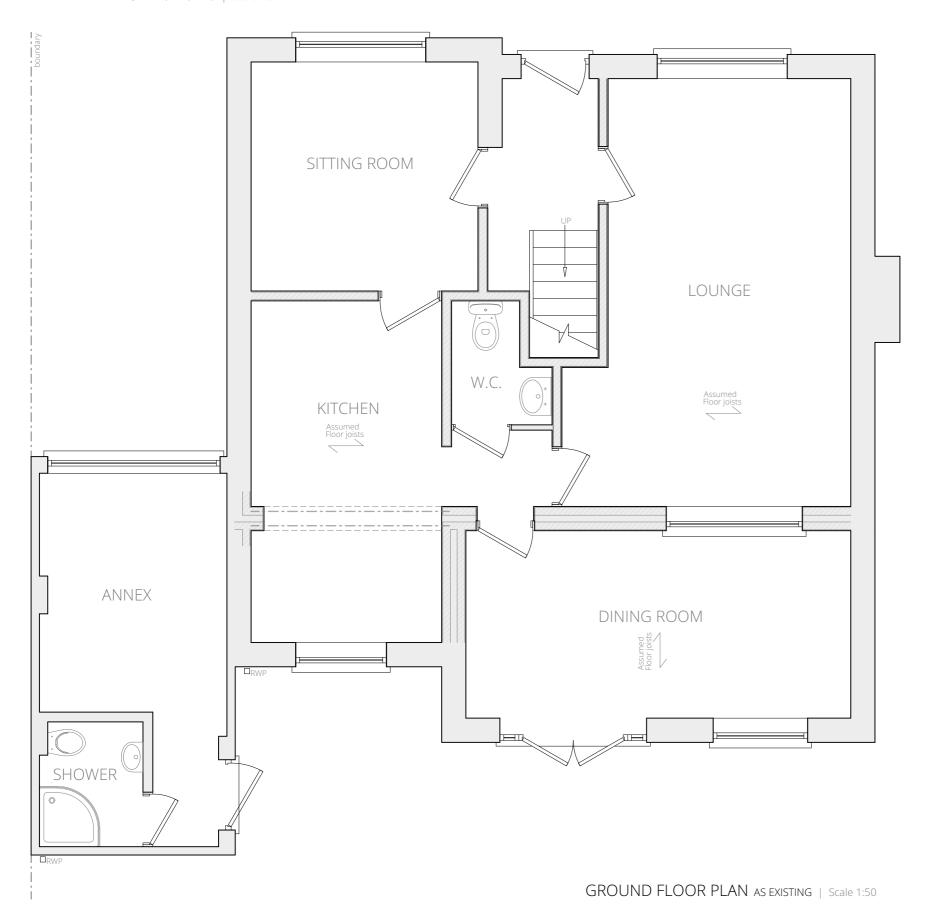
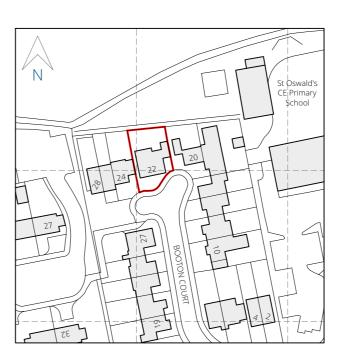


REAR ELEVATION AS EXISTING | Scale 1:50





BLOCK PLAN AS EXISTING | Scale 1:200



LOCATION PLAN AS EXISTING | Scale 1:1250

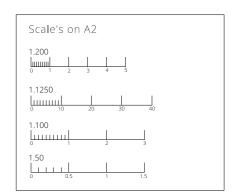
© This drawing and the design depicted in it are the copyright of the designer and may not be reproduced except by written permission.

Ordnance Survey © Crown Copyright 2024 All rights reserved. Licence number 100022432

This drawing is to establish a proposed design which is agreed by the client and then used for the purpose to obtain a Planning Decision only. They are not to be used by the builder for site construction and specification guidance, until Building Control Approval is obtained.

Engineering & Building Design Ltd will only act as Principle Designer if a full set of construction drawings and calculations have been provided by EBD Ltd and approved by Building Control and a signed agreement has been approved by the client. Otherwise The Principle Designer is to be undertaken by The Client or Builder.

REVISIONS
NO. DATE DESCRIPTION



## EXISTING

22 Booton Court Kidderminster. Worcs

Mrs Kim Mathews

Date April 2024



## ENGINEERING and BUILDING DESIGN

SHAPING YOUR IDEAS INTO REALITY

01299 402020 07528 579724

hello@engbuildingdesign.co.uk

www.engbuildingdesign.co.uk

24-4549/01