

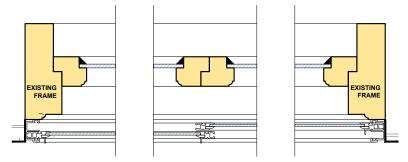
SMALL PANE GLAZED DOOR SECTION

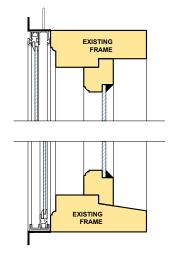
SCALE 1.5 A3

Hardwood timber door to comply with BS EN 942. With Ogee timber beading. Painted - White

Double glazed 24mm: 4mm - 16mm - 4mm, Low E=0.05, Argon Filled. With toughened or laminated glass to comply with BS EN 126000.

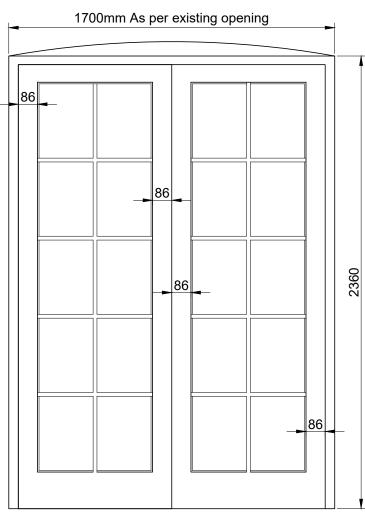
Hung with $1\frac{1}{2}$ pair x 100mm hinges, or as specified by the manufacturer.



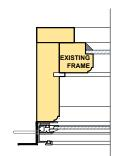


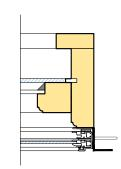
SECONDARY GLAZING DETAIL2 Pane horizontal sliding unit

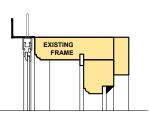
2 Pane horizontal sliding unit SCALE 1.5 A3

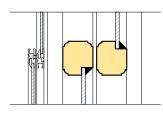


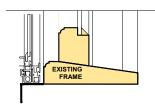
SMALL PANE GLAZED REAR DOOR - FLAT ONE SCALE 1.20 A3











SECONDARY GLAZING DETAIL

Sash cross section SCALE 1.5 A3

Secondary glazing to be fitted to all existing window openings.

Glazing site lines to be match to the existing window.

Slim Aluminum frame, powder coated in white (RAL 9910 Satin). With 4mm toughened safety glass.

BRAMLEY - PATE + PARTNERS

Chartered Architects - Telephone (01772) 335357

21 Fairfield Square, Droylsden, Manchester For the Moravian Union C/O John Forrester Ltd PROPOSED 2NO SELF CONTAINED FLATS DOOR AND SECONDARY GLAZING DETAILS	21 02 2024
	2009
	PL 00 03