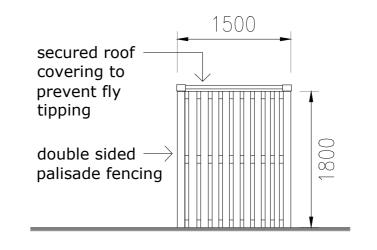


Secured roof covering to prevent fly tipping

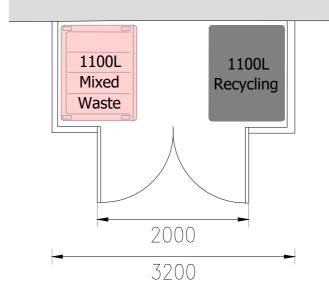
Secured lockable bin storage for residential waste only

Proposed Front Elevation of Retail Bin Store

Scale 1:50



Proposed Side Elevation of Retail Bin Store
Scale 1:50

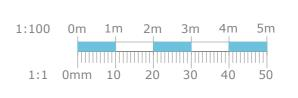


Proposed retail bin storage:

- 1 x 1100 litre waste bin
- 1 x 1100 litre recycling bin

Proposed Plan View of Retail Bin Store

Scale 1:50



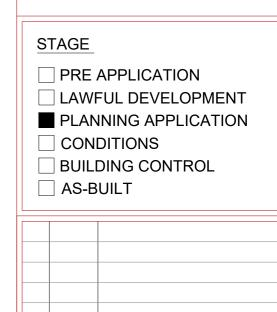
All dimensions and levels must be checked and verified on site and not scaled from drawing.

Errors and omissions to be reported to the architects. to be read in conjunction with all relevant architectural, structural & mechanical/electrical drawings and specifications.

This drawing is copyright.

Notes

- Secured lockable bin storage to be provided with a lock to prevent potential fly tipping issues
- Bin compound to be secured with fully enclosed roof to prevent fly tipping.
- A lock code will be provided to the waste services team upon completion.
- All additional bins will be purchased and installed prior to any opening dates.
- Residential bin storage area will be clearly labelled.
- Retail bin storage area will be clearly labelled.





T: 01908 771285 E: info@vjsprojects.co.uk

Projec

only'

S

purpose

ing

planni

O

COMMERCIAL PLANNING APPLICATION

160 - 162 MARSH ROAD LUTON LU3 2QL

Drawing T

PROPOSED WASTE PROVISION & PARKING PLANS

Drawn:	Date:	Scale:
JB	FEB 2024	As Shown
Drawing No:		Revision:
2070 - 005		Α
Drawing Status:		
PLANNING ISSUE		