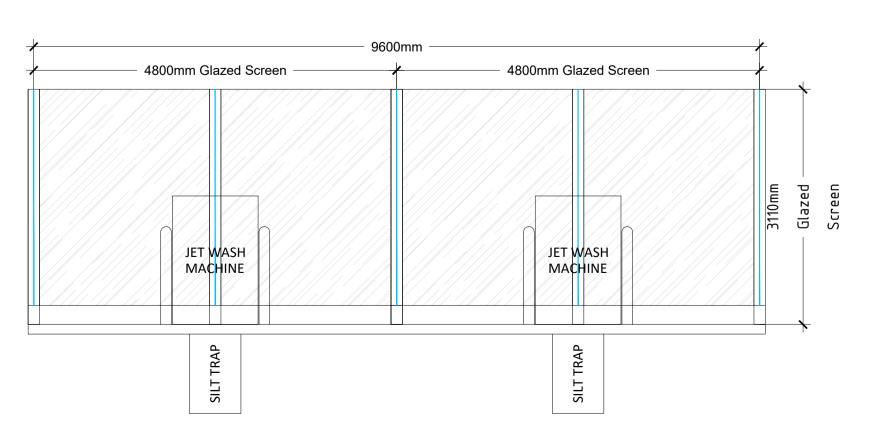
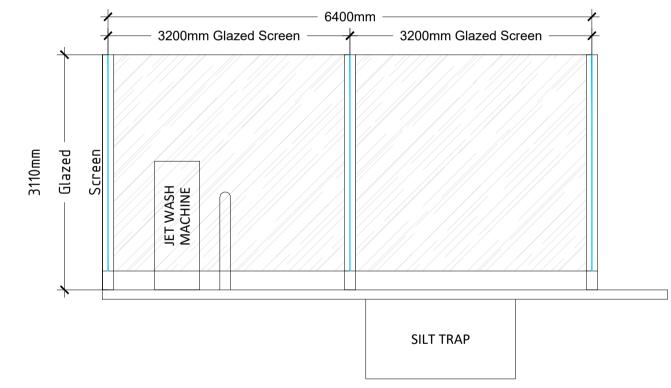


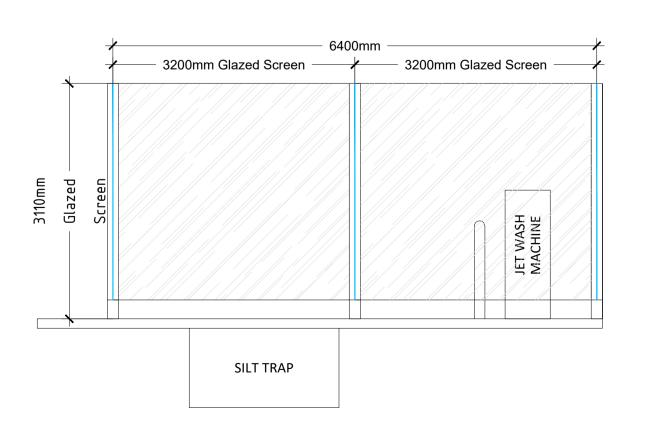
**WEST ELEVATION** Scale 1:50



**EAST ELEVATION** Scale 1:50



**NORTH ELEVATION** Scale 1:50



**SOUTH ELEVATION** Scale 1:50

SCALE - METRES - 1:50

С	23.01.2023	Revised Jet Wash orientation.	DT/WG
В	19.01.2023	Revised Jet Wash orientation.	DT/WG
Α	30.08.2022	Updated as per comments	PT/RRB
REV	DATE	DESCRIPTION	DRAWN/CHECKED
EVISION NOTES			

This drawing and the details herein are the copyright of MBH Design Studio Ltd. and must

This drawing has been produced for the project listed below, is submitted in support of this application to the Local Planning Authority and is not intended for use by any other person

Every effort has been made to ensure the accuracy of these drawings, however MBH Design Studio Ltd. accept no responsibility for any discrepancies arising from the reuse of survey information and preliminary drawings commissioned by the Applicant from others.

Structure steel framework powder

coated covering with graphics

Reinforced glazed canopy top

LED Down lights to achieve 100

or for any other purpose.

**Materials** 

Lighting

lux on each bay

## PLANNING



MBH Design Studio Ltd.
Rosemount House, Rosemount Avenue, West Byfleet, Surrey, KT14 6LB
www.mbhltd.com t: 01932 352 727 f: 01932 351 545



FS702 BROXDEN SERVICE STATION 2 BROXDEN AVENUE PERTH, PERTHSHIRE PH2 OPX

JET WASH BAYS

13.09.2021

1:50

13664-P03-504