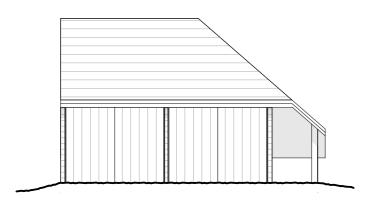
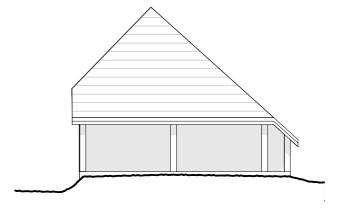


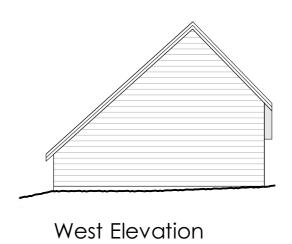
North Elevation



South Elevation



East Elevation



This document and its design content is copyright to and is the properly of 12 Architects. It may not be reproduced without their expressed permission. It is be read in conjunction with all other associated project information including models, specifications schedules and related consultants drawings and documentation. Do not scale from this drawing und for Planning purposes. Figured dimensions only ard to Planning purposes. Figured dimensions only ard to be used. All dimensions must be checked on alle by the Contractor prior to the commencement of any fabrication or building works. Immediately report or discrepancies, errors or omissions to 12 Architects pro to the commencement of any fabrication or buildin works. If in double please ASK.

Current Revision Description

Rev Date By by

0 0.<u>5 1</u> 2m

project

Town Street Farmhouse, Church Street, Ropley, SO24 0DP

client

Mr C & Dr I Pinder

Existing Garage Elevations

stage date

Detailed Design 29/02/2024
scale sheet size

scale sheet size

1:100 A3
drawn by checked by

WW RA

job no._drwg typ._drwg no. revision

2320_EX_302_



23 City Business Centre Hyde Street Winchester SO23 7TA

T 01962 856255 E info@T2architects.com www.T2architects.com