

ENERGY STATEMENT

<u>Site</u>

1A, Brighton Road, South Croydon, CR2 6EA

Proposal

Construction of a Five Storey building with 25 Flats with commercial space on ground floor level

16th March 2024

Ref. AJ-727



Table of Contents

1)	Executive Summary	3
2)	Introduction	8
3)	Policy Context	9
4)	Energy Assessment	12
5)	Annual Carbon Dioxide Emission Reduction	23
6)	Overheating	24
8)	Carbon Offsets	25
9)	Conclusion	26
9)	Appendices	27

Report Completed By	Asaps.co.uk
	ASAPS
Reviewed By	
Signature	



1) Executive Summary

- a) This Energy Strategy has been produced by Asaps.co.uk on behalf of the Applicant.
- b) It will set out the design measures that have been implemented by the Applicant to achieve the required CO2 reductions at the development site: 1A, Brighton Road, South Croydon, CR2 6EA ('the Development').



Figure 1 Building proposed elevations

- c) The Strategy is written in support of the full planning application being submitted to The London borough of Croydon.
- d) The Strategy will demonstrate measures taken by the Applicant to comply with:
 - i) National Planning Policy Framework.
 - ii) The London Plan (Greater London Authority, 2022) planning policies on climate change mitigation measures to:
 - iii) Development proposals should make the fullest contribution to minimizing carbon dioxide emissions in accordance with the following energy hierarchy:
 - (1) Be lean: use less energy



- (2) Be clean: supply energy efficiently
- (3) Be green: use renewable energy
- (4) Be Seen: monitor, verify and report on energy performance
- e) Energy Planning, Greater London Authority guidance on preparing energy assessments (March 2022).
- f) Local Planning Condition if any.
- g) The Energy Strategy describes demand-reduction measures, energy-efficiency measures renewable energy in relation to how the Applicant meets the objectives of the energy hierarchy: Be Lean, Be Clean, Be Green. Refer to Figure 1.

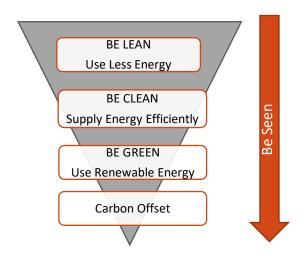


Figure 2 The Energy Hierarchy

h) The Strategy concludes that the following combination of measures, summarized here in Table 1, are included in the design of the Development:

Table 1 Measures incorporated to deliver the energy standard.

BE LEAN

- Energy-efficient building fabric and insulation to all heat loss floors, walls and roofs.
- High-efficiency double-glazed windows throughout.
- Quality of build will be confirmed by achieving good air-tightness results throughout.
- Efficient-building services including high-efficiency heating systems.
- Low-energy lighting throughout the building



BE CLEAN	No reduction through Be Clean.
BE GREEN	 PV of 0.75 KW for each for each Flat, South facing Panels are proposed, with little or no shading.

The impact of these design measures and low-carbon and renewable energy solutions, in terms of how the Applicant delivers their commitment to the energy hierarchy, is illustrated in Figure 2. The CO2 emissions at each stage of the energy hierarchy and percentage savings are set out in Table 2.

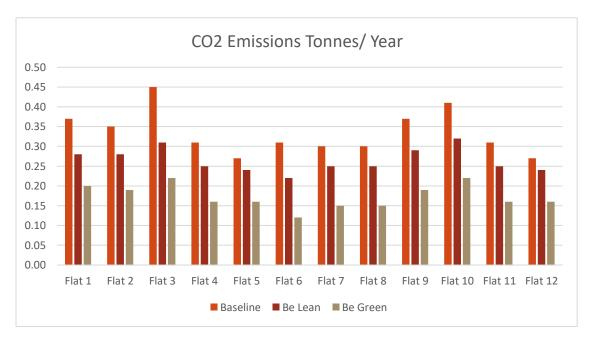


Figure 3 How the Development delivers the energy hierarchy





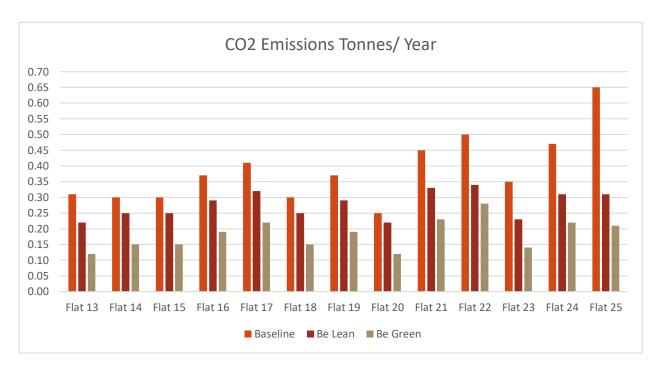


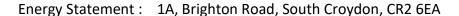
Figure 4 How the Development delivers the energy hierarchy

Table 2 CO2 emissions and savings after each stage of the energy hierarchy

Dwelling	Existing	Be Lean	Be Green	% Reduction
Emissions	Baseline C02 Emissions (tonnes of CO2/ Yr.)	C02 Emissions (tonnes of CO2/ Yr.)	C02 Emissions (Tonnes of CO2/ Yr.)	
Flat 1	0.37	0.28	0.20	46%
Flat 2	0.35	0.28	0.19	46%
Flat 3	0.45	0.31	0.22	51%
Flat 4	0.31	0.25	0.16	48%
Flat 5	0.27	0.24	0.16	41%



Flat 6	0.31	0.22	0.12	61%
Flat 7	0.30	0.25	0.15	50%
Flat 8	0.30	0.25	0.15	50%
Flat 9	0.37	0.29	0.19	49%
Flat 10	0.41	0.32	0.22	46%
Flat 11	0.31	0.25	0.16	48%
Flat 12	0.27	0.24	0.16	41%
Flat 13	0.31	0.22	0.12	61%
Flat 14	0.30	0.25	0.15	50%
Flat 15	0.30	0.25	0.15	50%
Flat 16	0.37	0.29	0.19	49%
Flat 17	0.41	0.32	0.22	46%
Flat 18	0.30	0.25	0.15	50%
Flat 19	0.37	0.29	0.19	49%
Flat 20	0.25	0.22	0.12	52%
Flat 21	0.45	0.33	0.23	49%
Flat 22	0.50	0.34	0.28	44%
Flat 23	0.35	0.23	0.14	60%
Flat 24	0.47	0.31	0.22	53%
Flat 25	0.65	0.31	0.21	68%
Total	9.05	6.79	4.45	51%
	1	<u> </u>	1	<u> </u>





2) Introduction

- a) ASAPS, UK has been instructed by the client to prepare an Energy renewable statement or a Carbon Reduction Statement to support the planning application for the development at 1A, Brighton Road, South Croydon, CR2 6EA.
- b) This report must be read in conjunction with the application forms, certificates, detailed plans, and other supporting documents submitted to the Local Authority as part of the application.
- c) The application is for Construction of a four-story building with 25 Flats with commercial space on ground floor level.
- d) The objectives of this Carbon Reduction Statement are to outline the possible measures that can be incorporated into the development during detailed design, to make an appraisal of the carbon dioxide emissions of the proposed development, assess the potential fabric and building services efficiencies to reduce the carbon dioxide emission and to suggest the most appropriate means by which the development can contribute towards the aspiration of policy relating to reducing carbon dioxide emissions and energy consumption.
- e) The Assessment shall be carried out following the principles set out in the "Energy Hierarchy." These principles can be summarised as follows:
 - Be Lean use less energy
 - Be Clean supply energy efficiently
 - Be Green use renewable energy
 - Be Seen monitor, verify and report on energy performance through the mayor's post construction monitoring platform.

•

- f) To demonstrate the carbon dioxide emissions, it is proposed to use the Standard Assessment Procedure (SAP) for the calculations to obtain initial baseline carbon dioxide emissions figures for the dwellings.
- g) Further calculations will be used to demonstrate the potential carbon dioxide emission savings from the initial calculations by enhancements to the building fabric, plant and controls BE LEAN. The carbon dioxide emission saving by the use of renewable energy shall be assessed through the outputs from the SAP calculations BE GREEN. The suitability of supplying energy, both heat, and power, through the use of a combined heat and power system shall be assessed BE CLEAN.





h) Be Seen stage will help report and monitor the Energy Use Intensity (EUI) and the space heating demand of the development using the GLA's Be Seen reporting spreadsheet.

3) Policy Context

The Strategy will demonstrate measures taken by the Applicant to comply with:

- a) London borough of Croydon, which require all developments to ensure compliance with the applicable energy and sustainability standards stipulated in the National Planning Policy Framework, London Plan, Local Planning Authority and associated documents issued by the Mayor of London.
- b) The Great London Authority, through the London Plan, March 2021, will require developments to contribute towards London's ambitious target to become zero-carbon by 2050 by increasing energy efficiency, including through the use of smart technologies, and utilizing low carbon energy sources.
- c) The London Plan, March 2021, Policy SI 2 Minimising greenhouse gas emissions, expects major development proposals to be net zero-carbon. This means reducing greenhouse gas emissions in operation and minimizing both annual and peak energy demand in accordance with the energy hierarchy:
 - Be Lean use less energy and manage demand during operation
 - Be Clean exploit local energy resources (such as secondary heat) and supply energy efficiently and cleanly
 - Be Green maximise opportunities for renewable energy by producing, storing and using renewable energy on-site.
 - Be Seen monitor, verify and report on energy.

•

- d) The Policy SI 2 sets a minimum on-site reduction of at least 35 per cent beyond Building Regulations for all developments and major developments should aim for zero carbon. Residential development should achieve 10 per cent, and non-residential development should achieve 15 per cent through energy efficiency measures.
- e) Local Planning Condition if any as per Planning application.
- f) The way in which the Applicant meets the energy standard and CO2 reduction target at 1A, Brighton Road, South Croydon, CR2 6EA will be explained in this Strategy as follows:





- i) The Baseline: The Development's baseline energy demand, the Target Emission Rate (TER): This will be calculated to establish the minimum on-site standard for compliance with AD L 2022.
- ii) Be Lean: The Development's Dwelling Emission Rate (DER) will be calculated to explain how the Applicant's design specification has led to a reduced energy demand and an improved fabric-energy efficiency. The better the design of the building fabric in terms of, for example, insulation, air tightness and orientation to maximise solar gain, the less energy required to heat the dwelling and so the better the fabric energy efficiency.
- iii) Be Clean: The potential to provide energy to the development in an efficient way, by either connecting to a District Heat Network (DHN) or installing on-site Combined Heat and Power (CHP), will be assessed and viability concluded.
- iv) Be Green: Low-carbon and renewable energy technologies will be assessed for their suitability and viability in relation to the Development. Solutions will be put forward for the development and the resulting CO2 emission savings presented.
- g) The Energy and Carbon Reduction Statement follows the principles set out in the Energy Hierarchy and is broken down to provide the following details:
 - i) Estimated site-wide regulated carbon dioxide emissions and reductions (broken down for the domestic and non-domestic elements), expressed in tonnes per annum, after each stage of the energy hierarchy
 - ii) A clear commitment to regulated carbon dioxide emissions savings compared to a Part L 2022 of the Building Regulations compliant development through energy demand reduction measures alone
 - iii) Clear evidence that the risk of overheating has been mitigated through passive design
 - iv) Evidence of investigation into existing or planned district heating networks that the development could be connected to, including relevant correspondence with local heat network operators
 - v) Commitment to a site heat network served by a single energy center linking all apartments and non-domestic building uses, if appropriate for the development

vi)

vii) Where applicable, investigations of the feasibility of installing CHP in the proposed development (if connection can't be made to an area wide network) before considering renewables



- viii)An initial feasibility test for renewable energy technologies and, where appropriate, commitment to further reduce carbon dioxide emissions through the use of onsite renewable energy generation.
- h) Developments are expected to achieve carbon reductions beyond Approved Document L from energy efficiency measures alone to reduce energy demand as far as possible.
- i) This is a refurbishment and extension project and therefore the carbon reductions beyond Approved Document L will be limited due to the reuse of the existing structure.
- j) Under The London Plan Policy SI 3 Energy Infrastructure, the Mayor expects developments to investigate the use of heat networks, particularly for large scale developments. Major development proposals within Heat Network Priority Areas should have a communal low-temperature heating system. Where no heat network is not in existence yet, the development should be designed to allow for the cost-effective connection at a later date. The heat network should achieve good practice design and specification standards.
- k) Policy SI 4 Managing Heat Risk, requires developments to minimise adverse impacts of the urban heat island through design, layout, orientation, materials and the incorporation of green infrastructure. Developments should demonstrate the potential for internal overheating and reliance on air conditioning systems can be minimised in accordance with the following cooling hierarchy:
 - i) reduce the amount of heat entering a building through orientation, shading, high albedo materials, fenestration, insulation and the provision of green infrastructure.
 - ii) minimise internal heat generation through energy efficient design.
 - iii) manage the heat within the building through exposed internal thermal mass and high ceilings.
 - iv) provide passive ventilation.
 - v) provide mechanical ventilation.
 - vi) provide active cooling systems.



4) Energy Assessment

Falcon Energy has used SAP 10 methodology to calculate energy demand for proposed dwelling.

a) Baseline Energy Demand

- i) In order to measure the effectiveness of demand-reduction measures, it is first necessary to calculate the baseline energy demand and this has been done using SAP 10 methodology. This can also be referred to as the Target Emission Rate (TER.)
- ii) The resulting AD L 2013, TER for 1A, Brighton Road, South Croydon, CR2 6EA has been calculated using Part L1 A and L1 B, model designs which have been applied to the Applicant's Development details. The TER, or baseline energy demand, represents the maximum CO2 emissions that are permitted for the Development in order to comply with AD L 2022. For New Build cottages it is calculated by multiplying floor area with the TER of Be Green stage of the assessment to get the total CO2 Emissions.

b) The Development Baseline

i) The resulting TER, representing the total maximum CO2 emissions permitted for the Development has been calculated as Shown in the Table Below. To ensure compliance with AD L 2013, CO2 emissions should not exceed this figure.

Table 3 Baseline Emission Rate

Dwelling	Baseline Emissions (Tonnes CO2/yr.)
Flat 1	0.37
Flat 2	0.35
Flat 3	0.45
Flat 4	0.31
Flat 5	0.27
Flat 6	0.31



Flat 7	0.30
Flat 8	0.30
Flat 9	0.37
Flat 10	0.41
Flat 11	0.31
Flat 12	0.27
Flat 13	0.31
Flat 14	0.30
Flat 15	0.30
Flat 16	0.37
Flat 17	0.41
Flat 18	0.30
Flat 19	0.37
Flat 20	0.25
Flat 21	0.45
Flat 22	0.50
Flat 23	0.35
Flat 24	0.47
Flat 25	0.65
Total Baseline Emissions (Tco2/yr.)	9.05





c) Be Lean - Reduced Energy Demand

- i) The residential development at the proposed site, achieves a high quality, sustainable design by integrating the following design measures to reduce energy demand:
 - Energy-efficient building fabric and insulation to all heat loss floors, walls and roofs.
 - High-efficiency double-glazed windows throughout.
 - Quality of build will be confirmed by achieving good air-tightness results throughout.
 - Efficient-building services including high-efficiency heating systems.
 - Low-energy lighting throughout the building.

d) Reduced Energy Demand

- i) The Applicant's design specification and intended demand-reduction measures for the Development have been modelled using the same SAP 2022 methodology as before. This allows us to assess the effectiveness of Be Lean measures as a percentage reduction in CO2 emissions over the Baseline.
- ii) The total calculated CO2 emissions for proposed dwelling is 6790 Kg/CO2 per annum, which is a reduction of 25% or 2260 Kg/CO2 per annum over the Baseline, refer to Appendix for SAP Results and Table 5 for the Be Lean design specification.

Table 4 Be lean Emission Rate

Dwelling	Be Lean Emissions (Tonnes CO2/yr.)
Flat 1	0.37
Flat 2	0.35
Flat 3	0.45
Flat 4	0.31
Flat 5	0.27
Flat 6	0.31



Flat 7	0.30
Flat 8	0.30
Flat 9	0.37
Flat 10	0.41
Flat 11	0.31
Flat 12	0.27
Flat 13	0.31
Flat 14	0.30
Flat 15	0.30
Flat 16	0.37
Flat 17	0.41
Flat 18	0.30
Flat 19	0.37
Flat 20	0.25
Flat 21	0.45
Flat 22	0.50
Flat 23	0.35
Flat 24	0.47
Flat 25	0.65
Total Emissions (Tco2/yr.)	6.79



Table 5 Be Lean design specification for 1A, Brighton Road, South Croydon, CR2 6EA

Elements	Baseline Specification	Be Lean
U Value (W/m2.K)	(Part L1 A 2022)	Specifications
External Walls	0.26	0.12
Roofs	0.16	0.12
Ground Floor	0.18	0.12
Glazing	1.6	0.9
Doors	1.6	1
Space Heating	Brand Name: Grant	Brand Name: Grant
	Model Name: AERONA3	Model Name: AERONA3
	Model Qualifier: HPID13R32	Model Qualifier: HPID13R32
Renewables		
Thermal Mass	Default	Default

e) Be Clean – Supply Energy Efficiently

- i) Steps have been taken by the Applicant to reduce the energy demand of the Development as far as is feasible.
- ii) The next step in the energy hierarchy is to consider how the remaining energy demand can be met and whether there is the potential for this to be done through the mechanism of establishing and/or linking up with existing or planned decentralized energy systems.
- iii) To ensure compliance with the Greater London Authority's energy hierarchy, the potential to supply energy efficiently to the Development at 1A, Brighton Road, South Croydon, CR2 6EA and further reduce regulated CO2 emissions through Be Clean measures, is evaluated.

i) District Heating System

(1) District Heat Networks (DHN), also referred to as either district energy systems or district heating schemes, produce steam, hot water or chilled water at a central energy centre. The steam or water is distributed in pre-insulated pipework, to





individual buildings for space heating, domestic hot water and air conditioning. As a result, individual buildings served by a DHN do not require their own boilers or chillers.

(2) The London Heat Map is an online tool that can help identify opportunities for the use of decentralised energy networks and systems for use in projects. Using the Heat Map, there appears to be no district heating systems available or even proposed in the area, so it would not be feasible to install plant for future connection to such a network at this time.

ii) Combine Heat And Power

(1) Combined Heat and Power (CHP)

It is a relatively simple technology comprising of an engine (usually gas fired, but can be oil or biomass fired) which fires a generator producing on-site electricity. This process also generates heat as a by-product which can then be used to provide space heating and hot water. CHP systems can be small scale, used in single buildings, or large scale and used in a community or district heating network. As electricity is produced on site, distribution losses in comparison to the national grid are minimal and the heat by-product is captured instead of being wasted. As a result, CHP provides an efficient, low carbon electricity and heat generation solution.

The following extracts from the GLA guidance on preparing energy assessments (March 2016) detail situations where CHP is unlikely to be a viable solution:

- Small-medium residential development At this scale it is generally not economic to install CHP in residential led, mixed use developments (and where CHP is installed it tends to have lower electrical efficiencies).
- Non-domestic developments with a simultaneous demand for heat and power for less than 5,000 homes per annum. examples of such developments may include offices and schools.

(2) Installation Consideration

- The sizing of a CHP system is critical to its efficiency and operation. An oversized system will require a large buffer tank to absorb excess heat and will often have to turn off. This is not good for long term operation.
- Systems should therefore be undersized and meet base heating demand (usually hot water demand) to ensure continuous operation.
- Large scale CHP systems will require sufficient plant room to accommodate the engine and buffer vessel.
- Large systems suitable for developments of 500 or more units, although can be viable on smaller schemes.
- Systems perform well where there is a consistent demand for heat.





- Export of electricity can sometimes require an upgrade to a local substation.
- Flue design important.
- Design needs to be bespoke to the needs of the development.

(3) Approximate upfront costs (TBC by supplier)

• Costs vary dependant on the size of the system. Small 24 kWt/1 kWe systems may start at £15,000 with larger systems costing substantially more.

(4) Advantages

• There are significant CO2 reductions for large-scale development (multiple apartment blocks) where there is a consistent requirement for heat.

(5) Disadvantages

- Not financially viable on smaller developments.
- Plant room space required.
- Will not perform well where there is inconsistent demand for heat.
- Up-front and ongoing costs are higher than commercial gas boilers

(6) Conclusion

- As the provision of onsite CHP is not considered viable for the Development, and as district heating networks are not currently available in this area, the Applicant should consider alternative options for providing heating in the building.
- This will be covered in the following Be Green section.
- There is no reduction to be shown via the Be Clean method.

f) Be Green - Low-Carbon and Renewable Energy

- i) The next step in the Energy Hierarchy is to reduce the carbon dioxide emissions by the use of renewable technologies BE GREEN.
- ii) A review of the potential renewable technologies has been undertaken to identify any potential low or zero carbon technologies which could be incorporated at a later date. The following renewable energy resources have been assessed for availability and appropriateness in relation to the site location, building occupancy and design.
 - Biomass Heating
 - Biomass CHP
 - Heat Pumps
 - Solar Photovoltaics



- Domestic Solar Hot Water Systems
- Wind Power
- iii) A preliminary assessment has been carried out for each renewable energy technology and for those appearing viable a further detailed appraisal has been undertaken.
- iv) The preliminary study considered the site location and the type of building in the development and surroundings and produced a shortlist of renewable energy technologies that will be the subject of a further feasibility study.
- v) Table 6 below provides a summary of the assessment.

Table 6 Renewables Toolkit Assessment

S.NO	Energy System	Description	Comment
1	Bio Mass Heating	Solid, liquid or gaseous fuels derived from plant material can provide boiler heat for space and water heating. Biomass can be burnt directly to provide heat in buildings. Wood from forests, urban tree pruning, farmed coppices or farm and factory waste, is the most common fuel and is used commercially in the form of wood chips or pellets, although traditional logs are also used. Other forms of Biomass can be used, e.g., bio-diesel.	Wood pellet or wood chip fired or dual bio-diesel/gas-fired boilers could be considered. As this development consists of a new building, it offers the opportunity to accommodate such a system. The flues would have to be discharged to atmosphere above roof level and concerns raised by Environmental Health regarding the pollutants and particles, which would have to be addressed. Care needs to be taken with the design of the flue to ensure particle discharge is not a concern to residents. The fuel storage silo/tank would have to be located external to the building, which is not available on this site. A suitable local fuel supplier is required to supply the site.
		Feasible	No
2	Bio Mass CHP	CHP as above, but with biomass as the fuel.	Whilst the Biomass CHP system may overcome the issue of the reduction in carbon dioxide emissions via true renewable sources, however, the lack of a year-round base load is still a problem and therefore Biomass CHP is not feasible for this development.
		Feasible	No
3	Ground/Air Source Heat Pumps heating	The ground collector can be installed, either as a loop of pipe, in the piles or using a	Ground and air source heat pumps are most efficient when supplying heat continuously and in areas where a mains gas supply is not



		borehole and compressor offer efficient heating of space in winter, as the temperature of the ground below 2m remain constant throughout the year. For Air source External condensing unit can be located adjacent to the dwelling in the discreet location.	available. In dwellings, GSHP and ASHP are capable of supplying the majority of the total space heating and pre heat for the hot water. This site does appear to have external areas of sufficient size for the installation of ground loops for the collection of heat. It is considered that the use of ASHP to offset the heat losses of the dwelling would be economical at this stage due to the size of the dwellings. A suitable location for the outdoor units to ensure noise and draughts do not cause a nuisance to the building occupants or their neighbors is present
		Feasible	Yes
4	Solar Photovoltaics (PV)	Building Integrated Photovoltaics (BIPV) or Roof mounted collectors provide noiseless, low maintenance, carbon free electricity.	There appears to be areas of roof that could be utilitised to install PV panels onto the scheme. These could be integrated into the roof finishes or mounted on frames on the roof and orientated towards the south for optimal performance. Careful consideration must be given to the chosen roof finish to ensure compatibility.
		Feasible	Yes
5	Solar Thermal Hot Water	Solar collectors for low temperature hot water systems require direct isolation so the chosen location, tilt, orientation are critical	This solution could be utilised to generate hot water using the energy from the sun. There are the installation of solar thermal collectors and careful consideration must be given to the chosen roof finish to ensure compatibility.
		Feasible	*Yes (If no P.V panels are Installed)
6	Wind Power	Most Small Wind Turbines can be mounted on the buildings but larger machines require foundation at ground level and suitable site location	It could be viable to install some form of wind turbines on this site, however due to surrounding buildings and the visual impact it is not considered to be the most sensitive system of providing energy via renewable resources in this location.
		Feasible	No

vi) From the above it has been established that there are three potential ways of providing energy via renewable sources appropriate for inclusion in this scheme, these being the use of Air source heat pumps, solar photovoltaics and domestic solar hot water or a combination of these.



(1) Solar Photovoltaics

- (a) Roof mounted PV panels should ideally face south-east to south-west at an elevation of about 10-30°. However, in the UK even if installed flat on a roof, they receive 90% of the energy of an optimum system.
- (b) As can be seen from Table 7 below, the incorporation of photovoltaic system, with total output of 18.75 KW (0.75 kWp per flat), the development could reduce the carbon dioxide emissions by a further 34 % and when combined with the fabric energy efficiency measures from in Table 4 above, a potential total reduction of 51% could be achieved.

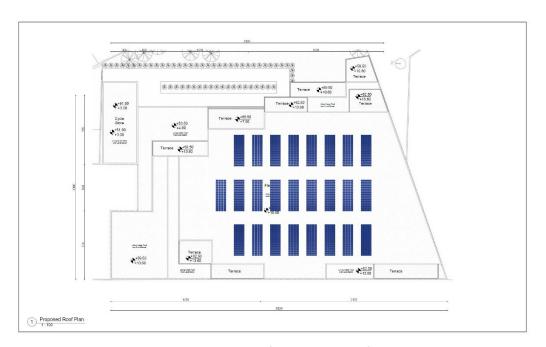


Figure 5 Location of PV panels on roof

(2) Domestic Solar Hot Water System

- (a) Approximately 2-4m2 of solar thermal collectors could provide the hot water requirements of a typical dwelling. These could be used to feed twin coil hot water cylinders positioned within the dwelling, allowing the water to be heated by the sun when possible whilst retaining the backup of the main heating system when required.
- (b) Although often not unattractive, and possible to integrate into the building or roof cladding system domestic solar thermal collectors are still considered likely to have visual implications, therefore careful sighting of the panels is required. Therefore, only PV panels are considered.



Table 7 Be Lean Emission Rate

Dwelling	Be Green Emissions
	(Tonnes CO2/yr.)
Flat 1	0.37
Flat 2	0.35
Flat 3	0.45
Flat 4	0.31
Flat 5	0.27
Flat 6	0.31
Flat 7	0.30
Flat 8	0.30
Flat 9	0.37
Flat 10	0.41
Flat 11	0.31
Flat 12	0.27
Flat 13	0.31
Flat 14	0.30
Flat 15	0.30
Flat 16	0.37
Flat 17	0.41
Flat 18	0.30
Flat 19	0.37



Flat 20	0.25
Flat 21	0.45
Flat 22	0.50
Flat 23	0.35
Flat 24	0.47
Flat 25	0.65
Total Emissions (Tco2/yr.)	4.45

Table 8 Dwelling Emission Reductions

For Flats				
Strategy Total Dwelling CO2 Emissions Percentage Reduction combined for Units in kgCo2/year from Baseline				
Baseline	9050			
Be Lean	6790 25.00%			
Be Green (Photovoltaic PV)	4450	51.00%		

5) Annual Carbon Dioxide Emission Reduction

- a) Based on the initial SAP calculations for the dwellings, it has been calculated that the baseline carbon dioxide emissions figure is <u>9050 kgC02/year.</u>
- a) In accordance with the Planning Policies set out by London borough of Croydon and the London Plan, this report has demonstrated a carbon dioxide emissions improvement **25%** by fabric and energy efficiencies.
- b) In addition, a further reduction in carbon dioxide emissions is possible by the use of renewable technologies in the form of solar photovoltaic panels. This would result in a further reduction of 34 %.
- c) A number of options have been considered and the potential carbon dioxide reductions calculated using the SAP calculations and a summary of the results is provided in Table 8 above.
- d) For the purpose of planning and based on the figures provided by initial SAP calculations, this report has demonstrated that it is feasible, with the improvement of the building





fabric, energy efficient heating and controls systems, carbon dioxide emissions reduction in excess of **51%**, could be achieved. This complies with the requirements of the planning policies set out by the London Plan and Local Planning Authority.

6) Overheating

- a) It is important to consider the internal comfort conditions for the occupants of the dwellings. At design stage, this can be met through the use of the "cooling hierarchy", as set out in the London Plan. The cooling hierarchy, in Policy SI 4, seeks to reduce any potential overheating and also the need to cool a building through active cooling measures. Air conditioning systems are a very resource intensive form of active cooling, increasing carbon dioxide emissions, and also emitting large amounts of heat into the surrounding area. By incorporating the cooling hierarchy into the design process buildings will be better equipped to manage their cooling needs and to adapt to the changing climate they will experience over their lifetime.
- b) The development shall reduce the potential for overheating and reliance on air conditioning systems and demonstrate this in accordance with the following cooling hierarchy:
 - i) Minimise internal heat generation through energy efficient design reduce the amount of heat entering a building in summer through orientation, shading, albedo, fenestration, insulation and green roofs and walls
 - ii) manage the heat within the building through exposed internal thermal mass and high ceilings
 - iii) passive ventilation
 - iv) mechanical ventilation
 - v) active cooling systems (ensuring they are the lowest carbon options).
- c) During the initial design, the initial SAP Assessment was carried out for the dwelling to help assess the energy demand and carbon emissions of the development. The SAP Assessment includes an overheating assessment in line with the requirements of the Building Regulations.
- d) Based on this SAP Assessment, the dwelling has no significant risk of solar overheating. This is acceptable under the requirements of the Building Regulations. The internal heat generation has been minimised through energy efficient design. All of the luminaires shall be low energy which will also remove an internal heat generating load.



e) The heat entering the building in summer is reduced through the optimisation of glazing area, the use of shading via building form and other protruding edges, together with the inclusion of very high-performance facade materials and improved air tightness. The use of a solar control glazing, which has a coating applied to lower the G Value of the glass, can be applied. This acts in the same way that the low e coating lowers the U Value which helps reduce heat losses through the windows.

- f) The dwelling could have a mechanical ventilation system installed, which provides filtered fresh air to the dwelling. This is tempered by the crossover heat exchanger, which recovers waste heat from the extract air from the dwelling. The ventilation systems shall be controlled locally by the occupants.
- g) Low energy lamps shall be used in the luminaires to reduce heat gain. These lamps do not emit heat like traditional GLS lamps.
- h) It is also possible to include passive ventilation within the cores and staircase by utilizing the smoke vents. The smoke vents are linked to thermostats and can be opened if the temperature exceeds an upper limit, thus providing passive and natural ventilation to these areas to remove any potential heat build-up.

8) Carbon Offsets

- a) Carbon offset funds provide a source of funds for carbon reduction projects across the cities and have a role in funding emission reductions from existing buildings where achieving carbon savings can be more challenging. Currently, the GLA's recommended price for offsetting carbon vary from £60 per tonne to £90 per tonne depending upon the region. The recommended GLA carbon offset price will be reviewed regularly.
- b) Carbon emissions left to offset after Be Green stage for all 22 flats combined are around 4.46 tonnes of CO2. Therefore, total Cost to offset the Carbon Emission for the period of 30 years for all 22 Flats (the assumed lifetime of the development's services). Is calculated as follows:

 $4.45 \times £60 \times 30 = £8,010.$



9) Conclusion

- a) The London borough of Croydon and the London Plan 2021 Policy S I 2 requires new residential developments to minimise and exhibit the highest standards of sustainable design and construction. The reduction in carbon dioxide emissions target has been set as 35%. The development should achieve a minimum of 10% Target Emission Rate, in building and services efficiencies only, as defined by the Building Regulations 2022. In this Project, the Target Emissions Rate has been set by calculating the emissions for the proposed dwellings if they were constructed using the existing fabric and services.
- b) The Application is for the redevelopment of at 1A, Brighton Road, South Croydon, CR2 6EA, Construction of a Four Storey building with 25 Flats & commercial space on ground floor level. It is proposed that in order to meet the requirements of policy this development will adopt a high standard of design with regard to energy efficiency principles. It has been estimated that the proposed development will achieve a reduction of at least 25% in the carbon dioxide emissions through fabric and services efficiencies. A further reduction of 34% by use on-site renewable energy generation could be achieved. This results in a total reduction of 51%. It is envisaged during detailed construction design; these figures can be improved. It is envisaged that during detailed design, the reduction in carbon dioxide emissions can be improved.
- c) This report has assessed the risk of overheating and the development has been identified as having no significant risk.
- d) This Energy and Carbon Reduction statement demonstrates that the proposed development incorporates low and zero carbon technologies. It is for these reasons it is considered that this application should be viewed favorably by the London borough of Croydon, or Local planning authority, to whom it may concern.



10) Appendices

a) APPENDIX A -- Full SAP calculations

APPENDIX A -- Full SAP calculations

Building Regulations England Part L (BREL) Compliance Report

Approved Document L1 2021 Edition, England assessed by Array SAP 10 program, Array

Date: Sat 16 Mar 2024 13:25:31

Project Information			
Assessed By	Giovanni Maurizi	Building Type	Flat, Semi-detached
OCDEA Registration	EES/022694	Assessment Date	2024-03-16

Dwelling Details			
Assessment Type	As built	Total Floor Area	88 m ²
Site Reference	Flat 01	Plot Reference	Flat 1 Baseline
Address			

Client Details	
Name	Abbas Datoo
Company	n/a
Address	1a , Croydon, CR2 6EA

This report covers items included within the SAP calculations. It is not a complete report of regulations compliance.

1a Target emission rate and dwelling emission	rate	
Fuel for main heating system	Electricity	
Target carbon dioxide emission rate	10.73 kgCO ₂ /m ²	
Dwelling carbon dioxide emission rate	4.65 kgCO ₂ /m ²	OK
1b Target primary energy rate and dwelling primary energy		
Target primary energy	56.51 kWh _{PE} /m ²	
Dwelling primary energy	48.69 kWh _{PE} /m ²	OK
1c Target fabric energy efficiency and dwelling	fabric energy efficiency	
Target fabric energy efficiency	28.6 kWh/m ²	
Dwelling fabric energy efficiency	43.7 kWh/m ²	FAIL

2a Fabric U-values	•			
Element	Maximum permitted average U-Value [W/m²K]	Dwelling average U-Value [W/m²K]	Element with highest individual U-Value	
External walls	0.26	0.26	Walls (1) (0.26)	OK
Party walls	0.2	0	Party Wall (1) (0)	N/A
Curtain walls	1.6	0	N/A	N/A
Floors	0.18	N/A	N/A	N/A
Roofs	0.16	N/A	N/A	N/A
Windows, doors,	1.6	1.6	East Windows/Door (1.6)	OK
and roof windows				
Rooflights	2.2	N/A	N/A	N/A

2b Envelope elements (better than typically expected values are flagged with a subsequent (!))			
Name	Net area [m ²]	U-Value [W/m ² K]	
Exposed wall: Walls (1)	34.45	0.26	
Party wall: Party Wall (1)	58.15	0 (!)	

2c Openings (better than typically expected values are flagged with a subsequent (!))				
Name	Area [m ²]	Orientation	Frame factor	U-Value [W/m ² K]
East Windows/Door, Glazinf	17.5	East	0.7	1.6
Windows/Door				
North Windows/Door, Glazinf	7.23	North	0.7	1.6
Windows/Door				

2d Thermal bridging (better than typically expected values are flagged with a subsequent (!)) Building part 1 - Main Dwelling: SAP default y-value (0.2 W/m²K) used for thermal bridging

3 Air permeability (better than typically expected values are flagged with a subsequent (!))		
Maximum permitted air permeability at 50Pa	8 m ³ /hm ²	
Dwelling air permeability at 50Pa	8 m ³ /hm ² , Measured value	OK
Air permeability test certificate reference		·

4 Space heating	
Main heating system 1: Heat pump with	n radiators or underfloor heating - Electricity
Efficiency	265.7%
Emitter type	Radiators
Flow temperature	45°C
System type	Heat Pump
Manufacturer	Grant Engineering (UK) Ltd
Model	AERONA3
Commissioning	
Secondary heating system: N/A	
Fuel	N/A
Efficiency	N/A
Commissioning	
5 Hot water	
Cylinder/store - type: Cylinder	
Capacity	200 litres
Declared heat loss	1.65 kWh/day
Primary pipework insulated	Yes
Manufacturer	
Model	
Commissioning	
Waste water heat recovery system 1 -	type: N/A
Efficiency	
Manufacturer	
Model	

6 Controls	
Main heating 1 - type: Time and tempera	ature zone control by arrangement of plumbing and electrical services
Function	
Ecodesign class	
Manufacturer	
Model	
Water heating - type: Cylinder thermosta	at and HW separately timed
Manufacturer	
Model	

7 Lighting		
Minimum permitted light source efficacy	75 lm/W	
Lowest light source efficacy	75 lm/W	OK
External lights control	N/A	

8 Mechanical ventilation		
System type: N/A		
Maximum permitted specific fan power	N/A	
Specific fan power	N/A	N/A
Minimum permitted heat recovery	N/A	
efficiency		
Heat recovery efficiency	N/A	N/A
Manufacturer/Model		
Commissioning		·

9 Local generation N/A

10 Heat networks N/A

11 Supporting documentary evidence Documentary evidence identified in 11.1 and 11.2 is needed to confirm the data values used for any calculations undertaken, manufacturer declarations made, and tests performed as reflected in this "As built" BREL Compliance Report are correct. 11.1 SAP Conventions, Appendix 1 (documentary evidence) schedules the minimum documentary evidence required.

11.2 Indicative photographic evidence of key stages during construction (guidance within Approved Document L, Volume 1 – Appendix B) that confirms the products identified in this BREL Compliance Report are used in this dwelling, and workmanship is of sufficient quality to support the calculated values claimed in 2a to 2d.

the calculated values claimed in 2a to 2a.	
12 Declarations	
a. Assessor Declaration	
This declaration by the assessor is confirmation that the co	ontents of this BREL Compliance Report
are a true and accurate reflection based upon the design a	• • • •
this dwelling for the purpose of carrying out the assessmen	
evidence (identified in 11.1 and 11.2) pursuant to Part L of	· · ·
amended) has been reviewed in the course of preparing th	is BREL Compliance Report.
Signed:	Assessor ID:
olgilod.	710000001 12.
Name:	Date:
b. Client Declaration	
This declaration by the client is confirmation that the dwelli	ng has been constructed and completed
according to the specifications set out in this BREL Compli	ance Report, and that photographic
evidence of key stages, as described in 11.2, has been pro	
evidence of key stages, as assenbed in 11.2, has been pre	what to the 7 tooosser for this awening.
Signed:	Organisation:
Name:	Date:

Building Regulations England Part L (BREL) Compliance Report

Approved Document L1 2021 Edition, England assessed by Array SAP 10 program, Array

Date: Sat 16 Mar 2024 13:25:32

Project Information			
Assessed By	Giovanni Maurizi	Building Type	Flat, Semi-detached
OCDEA Registration	EES/022694	Assessment Date	2024-03-16

Dwelling Details			
Assessment Type	As built	Total Floor Area	92 m ²
Site Reference	Flat 01	Plot Reference	Flat 1 Be Green
Address			

Client Details	
Name	Abbas Datoo
Company	n/a
Address	1a , Croydon, CR2 6EA

This report covers items included within the SAP calculations. It is not a complete report of regulations compliance.

1a Target emission rate and dwelling emission	rate	
Fuel for main heating system	Electricity	
Target carbon dioxide emission rate	11.25 kgCO ₂ /m ²	
Dwelling carbon dioxide emission rate	2.64 kgCO ₂ /m ²	OK
1b Target primary energy rate and dwelling pri	mary energy	,
Target primary energy	59.27 kWh _{PE} /m ²	
Dwelling primary energy	27.07 kWh _{PE} /m ²	ОК
1c Target fabric energy efficiency and dwelling	g fabric energy efficiency	
Target fabric energy efficiency	32.4 kWh/m ²	
Dwelling fabric energy efficiency	28.9 kWh/m ²	ОК

2a Fabric U-values				
Element	Maximum permitted average U-Value [W/m²K]	Dwelling average U-Value [W/m²K]	Element with highest individual U-Value	
External walls	0.26	0.12	Walls (1) (0.12)	OK
Party walls	0.2	0	Party Wall (1) (0)	N/A
Curtain walls	1.6	0	N/A	N/A
Floors	0.18	N/A	N/A	N/A
Roofs	0.16	N/A	N/A	N/A
Windows, doors,	1.6	0.9	East Windows/Door (0.9)	ОК
and roof windows				
Rooflights	2.2	N/A	N/A	N/A

2b Envelope elements (better than typically expected values are flagged with a subsequent (!))		
Name Net area [m²] U-Value [W		
Exposed wall: Walls (1)	34.55	0.12 (!)
Party wall: Party Wall (1)	58.95	0 (!)

2c Openings (better than typically expected values are flagged with a subsequent (!))					
Name Area [m²] Orientation Frame factor U-Value [W/m²K					
East Windows/Door, Glazinf	17.5	East	0.8	0.9 (!)	
Windows/Door					
North Windows/Door, Glazinf	7.13	North	0.8	0.9 (!)	
Windows/Door					

2d Thermal brid	dging (better than typically exped	cted values are flagged with a sub	sequent (!))		
Building part 1 -	Main Dwelling: Thermal bridging	calculated from linear thermal transm	nittances for eac	h junction	
Main element					
External wall	E1: Steel lintel with perforated steel base plate	Government-approved scheme	0.5		
External wall	E3: Sill	Government-approved scheme	0.04		
External wall	E4: Jamb	Government-approved scheme	0.05		
External wall	E5: Ground floor (normal)	Government-approved scheme	0.16		
External wall	E16: Corner (normal)	Government-approved scheme	0.09		

Main element	Junction detail	Source	Psi value [W/mK]	Drawing / reference
External wall	E18: Party wall between dwellings	Government-approved scheme	0.06	

3 Air permeability (better than typically expected values are flagged with a subsequent (!))				
Maximum permitted air permeability at 50Pa	8 m ³ /hm ²			
Dwelling air permeability at 50Pa	4 m ³ /hm ² , Measured value	OK		
Air permeability test certificate reference				

4 Space heating				
Main heating system 1: Heat pump with radiators or underfloor heating - Electricity				
Efficiency	233.9%			
Emitter type	Radiators			
Flow temperature	35°C			
System type	Heat Pump			
Manufacturer Grant Engineering (UK) Ltd				
Model AERONA3				
Commissioning				
Secondary heating system: N/A				
Fuel N/A				
Efficiency N/A				
Commissioning				

5 Hot water				
Cylinder/store - type: Cylinder				
Capacity	150 litres			
Declared heat loss	1.65 kWh/day			
Primary pipework insulated	Yes			
Manufacturer				
Model				
Commissioning				
Waste water heat recovery system 1 - type: N/A				
Efficiency				
Manufacturer				
Model				

6 Controls		
Main heating 1 - type: Time and temperature zone control by arrangement of plumbing and electrical services		
Function		
Ecodesign class		
Manufacturer		
Model		
Water heating - type: Cylinder thermostat and HW separately timed		
Manufacturer		
Model		

7 Lighting			
Minimum permitted light source efficacy	75 lm/W		
Lowest light source efficacy	75 lm/W	OK	
External lights control	N/A	·	

Mechanical ventilation			
System type: N/A			
Maximum permitted specific fan power	N/A		
Specific fan power	N/A	N/A	
Minimum permitted heat recovery	N/A		
efficiency			
Heat recovery efficiency	N/A	N/A	
Manufacturer/Model			
Commissioning			

9 Local generation					
Technology type: Photovoltaic system					
Peak power	0.75 kWp				
Drientation South					
Pitch					
Overshading	None or very little				
Manufacturer					
MCS certificate					
10 Heat networks					
N/A					
11 Supporting documentary evidence					
Documentary evidence identified in 11.1	and 11.2 is needed to confirm the data values used for any				
· ·	eclarations made, and tests performed as reflected in this				
"As built" BREL Compliance Report are of	correct.				
11.1 SAP Conventions, Appendix 1 (doc	cumentary evidence) schedules the minimum				
documentary evidence required.					
11.2 Indicative photographic evidence of	f key stages during construction (guidance within Approved				
	B) that confirms the products identified in this BREL				
	dwelling, and workmanship is of sufficient quality to support				
the calculated values claimed in 2a					
12 Declarations					
12 Declarations					
a. Assessor Declaration	infirmation that the contents of this RREL Compliance Penert				
a. Assessor Declaration This declaration by the assessor is co	nfirmation that the contents of this BREL Compliance Report				
a. Assessor Declaration This declaration by the assessor is coare a true and accurate reflection bas	ed upon the design and construction information submitted for				
a. Assessor Declaration This declaration by the assessor is coare a true and accurate reflection bas this dwelling for the purpose of carrying.	ed upon the design and construction information submitted for ago out the assessment, and that the supporting documentary				
a. Assessor Declaration This declaration by the assessor is co are a true and accurate reflection bas this dwelling for the purpose of carryir evidence (identified in 11.1 and 11.2)	ed upon the design and construction information submitted for ng out the assessment, and that the supporting documentary pursuant to Part L of the Building Regulations 2010 (as				
a. Assessor Declaration This declaration by the assessor is co are a true and accurate reflection bas this dwelling for the purpose of carryir evidence (identified in 11.1 and 11.2)	ed upon the design and construction information submitted for ago out the assessment, and that the supporting documentary				
a. Assessor Declaration This declaration by the assessor is co are a true and accurate reflection bas this dwelling for the purpose of carryir evidence (identified in 11.1 and 11.2)	ed upon the design and construction information submitted for ng out the assessment, and that the supporting documentary pursuant to Part L of the Building Regulations 2010 (as				
a. Assessor Declaration This declaration by the assessor is coare a true and accurate reflection bas this dwelling for the purpose of carrying evidence (identified in 11.1 and 11.2) amended) has been reviewed in the co	ed upon the design and construction information submitted for any out the assessment, and that the supporting documentary pursuant to Part L of the Building Regulations 2010 (as ourse of preparing this BREL Compliance Report.				
a. Assessor Declaration This declaration by the assessor is co are a true and accurate reflection bas this dwelling for the purpose of carryir evidence (identified in 11.1 and 11.2)	ed upon the design and construction information submitted for ng out the assessment, and that the supporting documentary pursuant to Part L of the Building Regulations 2010 (as				
a. Assessor Declaration This declaration by the assessor is coare a true and accurate reflection bas this dwelling for the purpose of carrying evidence (identified in 11.1 and 11.2) amended) has been reviewed in the co	ed upon the design and construction information submitted for any out the assessment, and that the supporting documentary pursuant to Part L of the Building Regulations 2010 (as ourse of preparing this BREL Compliance Report.				
a. Assessor Declaration This declaration by the assessor is coare a true and accurate reflection bas this dwelling for the purpose of carrying evidence (identified in 11.1 and 11.2) amended) has been reviewed in the co	ed upon the design and construction information submitted for any out the assessment, and that the supporting documentary pursuant to Part L of the Building Regulations 2010 (as ourse of preparing this BREL Compliance Report. Assessor ID:				
a. Assessor Declaration This declaration by the assessor is coare a true and accurate reflection bas this dwelling for the purpose of carrying evidence (identified in 11.1 and 11.2) amended) has been reviewed in the co	ed upon the design and construction information submitted for any out the assessment, and that the supporting documentary pursuant to Part L of the Building Regulations 2010 (as ourse of preparing this BREL Compliance Report.				
a. Assessor Declaration This declaration by the assessor is coare a true and accurate reflection bas this dwelling for the purpose of carrying evidence (identified in 11.1 and 11.2) amended) has been reviewed in the cost	ed upon the design and construction information submitted for any out the assessment, and that the supporting documentary pursuant to Part L of the Building Regulations 2010 (as ourse of preparing this BREL Compliance Report. Assessor ID:				
a. Assessor Declaration This declaration by the assessor is coare a true and accurate reflection bas this dwelling for the purpose of carrying evidence (identified in 11.1 and 11.2) amended) has been reviewed in the co	ed upon the design and construction information submitted for any out the assessment, and that the supporting documentary pursuant to Part L of the Building Regulations 2010 (as ourse of preparing this BREL Compliance Report. Assessor ID: Date:				
a. Assessor Declaration This declaration by the assessor is coare a true and accurate reflection bas this dwelling for the purpose of carrying evidence (identified in 11.1 and 11.2) amended) has been reviewed in the cost Signed: Name: b. Client Declaration This declaration by the client is confirmation.	ed upon the design and construction information submitted for any out the assessment, and that the supporting documentary pursuant to Part L of the Building Regulations 2010 (as ourse of preparing this BREL Compliance Report. Assessor ID: Date:				
a. Assessor Declaration This declaration by the assessor is considered are a true and accurate reflection based this dwelling for the purpose of carrying evidence (identified in 11.1 and 11.2) amended) has been reviewed in the considered. Signed: Name: b. Client Declaration This declaration by the client is confirmation according to the specifications set out.	ed upon the design and construction information submitted for ag out the assessment, and that the supporting documentary pursuant to Part L of the Building Regulations 2010 (as ourse of preparing this BREL Compliance Report. Assessor ID: Date: mation that the dwelling has been constructed and completed in this BREL Compliance Report, and that photographic				
a. Assessor Declaration This declaration by the assessor is considered are a true and accurate reflection based this dwelling for the purpose of carrying evidence (identified in 11.1 and 11.2) amended) has been reviewed in the considered. Signed: Name: b. Client Declaration This declaration by the client is confirmation according to the specifications set out.	ed upon the design and construction information submitted for any out the assessment, and that the supporting documentary pursuant to Part L of the Building Regulations 2010 (as ourse of preparing this BREL Compliance Report. Assessor ID: Date:				
a. Assessor Declaration This declaration by the assessor is considered are a true and accurate reflection based this dwelling for the purpose of carrying evidence (identified in 11.1 and 11.2) amended) has been reviewed in the considered. Signed: Name: b. Client Declaration This declaration by the client is confirmation according to the specifications set out.	ed upon the design and construction information submitted for ag out the assessment, and that the supporting documentary pursuant to Part L of the Building Regulations 2010 (as ourse of preparing this BREL Compliance Report. Assessor ID: Date: mation that the dwelling has been constructed and completed in this BREL Compliance Report, and that photographic				
a. Assessor Declaration This declaration by the assessor is coare a true and accurate reflection bas this dwelling for the purpose of carrying evidence (identified in 11.1 and 11.2) amended) has been reviewed in the coarsesses. Signed: Name: b. Client Declaration This declaration by the client is confirmaccording to the specifications set out evidence of key stages, as described	ed upon the design and construction information submitted for ag out the assessment, and that the supporting documentary pursuant to Part L of the Building Regulations 2010 (as ourse of preparing this BREL Compliance Report. Assessor ID: Date: mation that the dwelling has been constructed and completed in this BREL Compliance Report, and that photographic in 11.2, has been provided to the Assessor for this dwelling.				
a. Assessor Declaration This declaration by the assessor is coare a true and accurate reflection bas this dwelling for the purpose of carrying evidence (identified in 11.1 and 11.2) amended) has been reviewed in the coare. Signed: Name: b. Client Declaration This declaration by the client is confirmaccording to the specifications set out.	ed upon the design and construction information submitted for ag out the assessment, and that the supporting documentary pursuant to Part L of the Building Regulations 2010 (as ourse of preparing this BREL Compliance Report. Assessor ID: Date: mation that the dwelling has been constructed and completed in this BREL Compliance Report, and that photographic				

Date:

Name:

Building Regulations England Part L (BREL) Compliance Report

Approved Document L1 2021 Edition, England assessed by Array SAP 10 program, Array

Date: Sat 16 Mar 2024 13:25:31

Project Information				
Assessed By	Giovanni Maurizi	Building Type	Flat, Semi-detached	
OCDEA Registration	EES/022694	Assessment Date	2024-03-16	

Dwelling Details	velling Details			
Assessment Type	As built	Total Floor Area	88 m ²	
Site Reference	Flat 01	Plot Reference	Flat 1 Be Lean	
Address				

Client Details		
Name	Abbas Datoo	
Company	n/a	
Address	1a , Croydon, CR2 6EA	

This report covers items included within the SAP calculations. It is not a complete report of regulations compliance.

1a Target emission rate and dwelling emission rate				
Fuel for main heating system Electricity				
Target carbon dioxide emission rate 11.17 kgCO ₂ /m ²				
Dwelling carbon dioxide emission rate	carbon dioxide emission rate 3.59 kgCO ₂ /m ² OK			
1b Target primary energy rate and dwelling primary energy				
Target primary energy	arget primary energy 58.88 kWh _{PE} /m ²			
Dwelling primary energy	37.66 kWh _{PE} /m ²	OK		
1c Target fabric energy efficiency and dwelling fabric energy efficiency				
Target fabric energy efficiency 31.1 kWh/m ²				
Dwelling fabric energy efficiency	28.1 kWh/m ²	OK		

2a Fabric U-values	;			
Element	Maximum permitted average U-Value [W/m²K]	Dwelling average U-Value [W/m²K]	Element with highest individual U-Value	
External walls	0.26	0.12	Walls (1) (0.12)	OK
Party walls	0.2	0	Party Wall (1) (0)	N/A
Curtain walls	1.6	0	N/A	N/A
Floors	0.18	N/A	N/A	N/A
Roofs	0.16	N/A	N/A	N/A
Windows, doors, and roof windows	1.6	0.9	East Windows/Door (0.9)	OK
Rooflights	2.2	N/A	N/A	N/A

2b Envelope elements (better than typically expected values are flagged with a subsequent (!))		
Name	Net area [m ²]	U-Value [W/m ² K]
Exposed wall: Walls (1)	34.45	0.12 (!)
Party wall: Party Wall (1)	58.95	0 (!)

2c Openings (better than typically expected values are flagged with a subsequent (!))				
Name	Area [m ²]	Orientation	Frame factor	U-Value [W/m ² K]
East Windows/Door, Glazinf	17.5	East	0.8	0.9 (!)
Windows/Door				
North Windows/Door, Glazinf	7.23	North	0.8	0.9 (!)
Windows/Door				

2d Thermal bridging (better than typically expected values are flagged with a subsequent (!))				
Building part 1 - Main Dwelling: Thermal bridging calculated from linear thermal transmittances for each junction				
Main element	Junction detail	Source	Psi value [W/mK]	Drawing / reference
External wall	E1: Steel lintel with perforated steel base plate	Government-approved scheme	0.5	
External wall	E3: Sill	Government-approved scheme	0.04	
External wall	E4: Jamb	Government-approved scheme	0.05	
External wall	E5: Ground floor (normal)	Government-approved scheme	0.16	
External wall	E16: Corner (normal)	Government-approved scheme	0.09	

Main element	Junction detail	Source	Psi value [W/mK]	Drawing / reference
External wall	E18: Party wall between dwellings	Government-approved scheme	0.06	

3 Air permeability (better than typically expected values are flagged with a subsequent (!))			
Maximum permitted air permeability at 50Pa	8 m³/hm²		
Dwelling air permeability at 50Pa	4 m ³ /hm ² , Measured value	OK	
Air permeability test certificate reference			

4 Space heating	
Main heating system 1: Heat pump with	radiators or underfloor heating - Electricity
Efficiency	226.3%
Emitter type	Radiators
Flow temperature	35°C
System type	Heat Pump
Manufacturer	Grant Engineering (UK) Ltd
Model	AERONA3
Commissioning	
Secondary heating system: N/A	
Fuel	N/A
Efficiency	N/A
Commissioning	

5 Hot water		
Cylinder/store - type: Cylinder		
Capacity	150 litres	
Declared heat loss	1.65 kWh/day	
Primary pipework insulated	Yes	
Manufacturer		
Model		
Commissioning		
Waste water heat recovery system 1 - type: N/A		
Efficiency		
Manufacturer		
Model		

6 Controls		
Main heating 1 - type: Time and tempera	ature zone control by arrangement of plumbing and electrical services	
Function		
Ecodesign class		
Manufacturer		
Model		
Water heating - type: Cylinder thermostat and HW separately timed		
Manufacturer		
Model		

7 Lighting		
Minimum permitted light source efficacy	75 lm/W	
Lowest light source efficacy	75 lm/W	OK
External lights control	N/A	·

8 Mechanical ventilation		
System type: N/A		
Maximum permitted specific fan power	N/A	
Specific fan power	N/A	N/A
Minimum permitted heat recovery	N/A	
efficiency		
Heat recovery efficiency	N/A	N/A
Manufacturer/Model		
Commissioning		

9 Local generation N/A

10 Heat networks N/A

11 Supporting documentary evidence Documentary evidence identified in 11.1 and 11.2 is needed to confirm the data values used for any calculations undertaken, manufacturer declarations made, and tests performed as reflected in this "As built" BREL Compliance Report are correct. 11.1 SAP Conventions, Appendix 1 (documentary evidence) schedules the minimum documentary evidence required.

11.2 Indicative photographic evidence of key stages during construction (guidance within Approved Document L, Volume 1 – Appendix B) that confirms the products identified in this BREL Compliance Report are used in this dwelling, and workmanship is of sufficient quality to support the calculated values claimed in 2a to 2d.

the calculated values claimed in 2a to 2a.			
12 Declarations			
a. Assessor Declaration			
This declaration by the assessor is confirmation that the co	ontents of this BREL Compliance Report		
are a true and accurate reflection based upon the design a	• • • •		
this dwelling for the purpose of carrying out the assessmen			
evidence (identified in 11.1 and 11.2) pursuant to Part L of	· · ·		
amended) has been reviewed in the course of preparing th	is BREL Compliance Report.		
Signed:	Assessor ID:		
olgilod.	710000001 12.		
Name:	Date:		
b. Client Declaration			
This declaration by the client is confirmation that the dwelli	ng has been constructed and completed		
according to the specifications set out in this BREL Compli	ance Report, and that photographic		
evidence of key stages, as described in 11.2, has been provided to the Assessor for this dwelling.			
evidence of key stages, as assenbed in 11.2, has been pre	what to the 7 tooosser for this awening.		
Signed:	Organisation:		
Name:	Date:		

Approved Document L1 2021 Edition, England assessed by Array SAP 10 program, Array

Date: Sat 16 Mar 2024 13:25:30

Project Information				
Assessed By	Giovanni Maurizi	Building Type	Flat, Semi-detached	
OCDEA Registration	EES/022694	Assessment Date	2024-03-16	

Dwelling Details				
Assessment Type	As built	Total Floor Area	75 m ²	
Site Reference	Flat 02	Plot Reference	Flat 2 Baseline	
Address			•	

Client Details		
Name	Abbas Datoo	
Company	n/a	
Address	1a , Croydon, CR2 6EA	

This report covers items included within the SAP calculations. It is not a complete report of regulations compliance.

1a Target emission rate and dwelling emission	rate		
Fuel for main heating system	Electricity		
Target carbon dioxide emission rate	12.48 kgCO ₂ /m ²		
Dwelling carbon dioxide emission rate	5.17 kgCO ₂ /m ²	OK	
1b Target primary energy rate and dwelling primary energy			
Target primary energy	66.43 kWh _{PE} /m ²		
Dwelling primary energy	54.18 kWh _{PE} /m ²	ОК	
1c Target fabric energy efficiency and dwelling fabric energy efficiency			
Target fabric energy efficiency	31.1 kWh/m ²		
Dwelling fabric energy efficiency	48.9 kWh/m ²	FAIL	

2a Fabric U-values					
Element	Maximum permitted average U-Value [W/m²K]	Dwelling average U-Value [W/m²K]	Element with highest individual U-Value		
External walls	0.26	0.26	Walls (1) (0.26)	OK	
Party walls	0.2	0	Party Wall (1) (0)	N/A	
Curtain walls	1.6	0	N/A	N/A	
Floors	0.18	N/A	N/A	N/A	
Roofs	0.16	N/A	N/A	N/A	
Windows, doors,	1.6	1.6	East Windows/Door (1.6)	OK	
and roof windows					
Rooflights	2.2	N/A	N/A	N/A	

2b Envelope elements (better than typically expected values are flagged with a subsequent (!))			
Name	Net area [m ²]	U-Value [W/m ² K]	
Exposed wall: Walls (1)	38.21	0.26	
Party wall: Party Wall (1)	36	0 (!)	

2c Openings (better than typically expected values are flagged with a subsequent (!))				
Name Area [m²] Orientation Frame factor U-Value [W/m²K]				
East Windows/Door, Glazinf	5.95	West	0.7	1.6
Windows/Door				
Opening, Glazinf Windows/Door	15.84	North	0.7	1.6

2d Thormal b	ridging (botter than typically expected values are flagged with a subsequent (I))
zu mermai i	oridging (better than typically expected values are flagged with a subsequent (!))
Desilation of the ort	4. Main Durallings CAD default surplus (0.2 \M/re2/s) used for the great bridging
Building part	1 - Main Dwelling : SAP default y-value (0.2 W/m ² K) used for thermal bridging

3 Air permeability (better than typically expected values are flagged with a subsequent (!))			
Maximum permitted air permeability at 50Pa 8 m³/hm²			
Dwelling air permeability at 50Pa	8 m ³ /hm ² , Measured value	OK	
Air permeability test certificate reference			

Date generated: 2024-03-16 13:25:30

4 Space heating				
Main heating system 1: Heat pump with radiators or underfloor heating - Electricity				
Efficiency	270.2%			
Emitter type	Radiators			
Flow temperature	45°C			
System type	Heat Pump			
Manufacturer	Grant Engineering (UK) Ltd			
Model	AERONA3			
Commissioning				
Secondary heating system: N/A				
Fuel	N/A			
Efficiency	N/A			
Commissioning				
5 Hot water				
Cylinder/store - type: Cylinder				
Capacity	200 litres			
Declared heat loss	1.65 kWh/day			
Primary pipework insulated	Yes			
Manufacturer				
Model				
Commissioning				
Waste water heat recovery system 1 -	type: N/A			
Efficiency				
Manufacturer				
Model				

6 Controls			
Main heating 1 - type: Time and temperature zone control by arrangement of plumbing and electrical services			
Function			
Ecodesign class			
Manufacturer			
Model			
Water heating - type: Cylinder thermostat and HW separately timed			
Manufacturer			
Model			

7 Lighting		
Minimum permitted light source efficacy	75 lm/W	
Lowest light source efficacy	75 lm/W	OK
External lights control	N/A	

8 Mechanical ventilation		
System type: N/A		
Maximum permitted specific fan power	N/A	
Specific fan power	N/A	N/A
Minimum permitted heat recovery	N/A	
efficiency		
Heat recovery efficiency	N/A	N/A
Manufacturer/Model		
Commissioning		·

9 Local generation N/A

10 Heat networks N/A

11 Supporting documentary evidence Documentary evidence identified in 11.1 and 11.2 is needed to confirm the data values used for any calculations undertaken, manufacturer declarations made, and tests performed as reflected in this "As built" BREL Compliance Report are correct.

- 11.1 SAP Conventions, Appendix 1 (documentary evidence) schedules the minimum documentary evidence required.
- 11.2 Indicative photographic evidence of key stages during construction (guidance within Approved Document L, Volume 1 Appendix B) that confirms the products identified in this BREL Compliance Report are used in this dwelling, and workmanship is of sufficient quality to support the calculated values claimed in 2a to 2d.

the calculated values claimed in 2a to 2a.				
12 Declarations				
a. Assessor Declaration				
This declaration by the assessor is confirmation that the co	Intents of this BREL Compliance Report			
are a true and accurate reflection based upon the design a	· · · · · · · · · · · · · · · · · · ·			
this dwelling for the purpose of carrying out the assessmen				
evidence (identified in 11.1 and 11.2) pursuant to Part L of	· · ·			
amended) has been reviewed in the course of preparing th	is BREL Compliance Report.			
· · · ·				
Cianadi	Assessor ID:			
Signed:	ASSESSOFID:			
Name:	Date:			
b. Client Declaration				
This declaration by the client is confirmation that the dwelli	ng has been constructed and completed			
according to the specifications set out in this BREL Compli	- · · · · · · · · · · · · · · · · · · ·			
evidence of key stages, as described in 11.2, has been pro				
evidence of key stages, as described in 11.2, has been pro	Vided to the Assessor for this dwelling.			
Signed:	Organisation:			
Nama	Doto:			
Name:	Date:			

Approved Document L1 2021 Edition, England assessed by Array SAP 10 program, Array

Date: Sat 16 Mar 2024 13:25:28

Project Information			
Assessed By	Giovanni Maurizi	Building Type	Flat, Semi-detached
OCDEA Registration	EES/022694	Assessment Date	2024-03-16

Dwelling Details			
Assessment Type	As built	Total Floor Area	75 m ²
Site Reference	Flat 02	Plot Reference	Flat 2 Be Green
Address			

Client Details	
Name	Abbas Datoo
Company	n/a
Address	1a , Croydon, CR2 6EA

1a Target emission rate and dwelling emission rate			
Fuel for main heating system	Electricity		
Target carbon dioxide emission rate	12.87 kgCO ₂ /m ²		
Dwelling carbon dioxide emission rate	2.94 kgCO ₂ /m ²	OK	
1b Target primary energy rate and dwelling primary energy			
Target primary energy	68.54 kWh _{PE} /m ²		
Dwelling primary energy	30.33 kWh _{PE} /m ²	OK	
1c Target fabric energy efficiency and dwelling fabric energy efficiency			
Target fabric energy efficiency	32.9 kWh/m ²		
Dwelling fabric energy efficiency	29.1 kWh/m ²	OK	

2a Fabric U-values				
Element	Maximum permitted average U-Value [W/m²K]	Dwelling average U-Value [W/m²K]	Element with highest individual U-Value	
External walls	0.26	0.12	Walls (1) (0.12)	OK
Party walls	0.2	0	Party Wall (1) (0)	N/A
Curtain walls	1.6	0	N/A	N/A
Floors	0.18	N/A	N/A	N/A
Roofs	0.16	N/A	N/A	N/A
Windows, doors,	1.6	0.9	East Windows/Door (0.9)	ОК
and roof windows				
Rooflights	2.2	N/A	N/A	N/A

2b Envelope elements (better than typically expected values are flagged with a subsequent (!))		
Name	Net area [m ²]	U-Value [W/m ² K]
Exposed wall: Walls (1)	38.21	0.12 (!)
Party wall: Party Wall (1)	36	0 (!)

2c Openings (better than typically expected values are flagged with a subsequent (!))				
Name	Area [m ²]	Orientation	Frame factor	U-Value [W/m ² K]
East Windows/Door, Glazinf	5.95	West	0.7	0.9 (!)
Windows/Door				
Opening, Glazinf Windows/Door	15.84	North	0.7	0.9 (!)

2d Thermal brid	2d Thermal bridging (better than typically expected values are flagged with a subsequent (!))			
Building part 1 -	Main Dwelling: Thermal bridging ca	lculated from linear thermal transm	ittances for each	junction
Main element	Junction detail	Source	Psi value [W/mK]	Drawing / reference
External wall	E1: Steel lintel with perforated steel base plate	Government-approved scheme	0.5	Total dilea
External wall	E3: Sill	Government-approved scheme	0.04	
External wall	E4: Jamb	Government-approved scheme	0.05	
External wall	E5: Ground floor (normal)	Government-approved scheme	0.16	
External wall	E16: Corner (normal)	Government-approved scheme	0.09	
External wall	E18: Party wall between dwellings	Government-approved scheme	0.06	

3 Air permeability (better than typically expected values are flagged with a subsequent (!))		
Maximum permitted air permeability at 50Pa	8 m ³ /hm ²	
Dwelling air permeability at 50Pa	4 m ³ /hm ² , Measured value	OK
Air permeability test certificate reference		

4 Space heating		
Main heating system 1: Heat pump with	radiators or underfloor heating - Electricity	
Efficiency	263.7%	
Emitter type	Radiators	
Flow temperature	45°C	
System type	Heat Pump	
Manufacturer	Grant Engineering (UK) Ltd	
Model	AERONA3	
Commissioning		
Secondary heating system: N/A		
Fuel	N/A	
Efficiency	N/A	
Commissioning		

5 Hot water		
Cylinder/store - type: Cylinder		
Capacity	200 litres	
Declared heat loss	1.65 kWh/day	
Primary pipework insulated	Yes	
Manufacturer		
Model		
Commissioning		
Waste water heat recovery system 1 - type: N/A		
Efficiency		
Manufacturer		
Model		

6 Controls		
Main heating 1 - type: Time and tempera	ature zone control by arrangement of plumbing and electrical services	
Function		
Ecodesign class		
Manufacturer		
Model		
Water heating - type: Cylinder thermostat and HW separately timed		
Manufacturer		
Model		

7 Lighting		
Minimum permitted light source efficacy	75 lm/W	
Lowest light source efficacy	100 lm/W	OK
External lights control	N/A	

8 Mechanical ventilation		
System type: N/A		
Maximum permitted specific fan power	N/A	
Specific fan power	N/A	N/A
Minimum permitted heat recovery	N/A	
efficiency		
Heat recovery efficiency	N/A	N/A
Manufacturer/Model		
Commissioning		

9 Local generation	
Technology type: Photovoltaic system ((1)
Peak power	0.75 kWp
Orientation	South
Pitch	30°
Overshading	None or very little
Manufacturer	
MCS certificate	

10 Heat networks N/A 11 Supporting documentary evidence Documentary evidence identified in 11.1 and 11.2 is needed to confirm the data values used for any calculations undertaken, manufacturer declarations made, and tests performed as reflected in this

calculations undertaken, manufacturer declarations made, and tests performed as reflected in this "As built" BREL Compliance Report are correct.

- 11.1 SAP Conventions, Appendix 1 (documentary evidence) schedules the minimum documentary evidence required.
- 11.2 Indicative photographic evidence of key stages during construction (guidance within Approved Document L, Volume 1 Appendix B) that confirms the products identified in this BREL Compliance Report are used in this dwelling, and workmanship is of sufficient quality to support the calculated values claimed in 2a to 2d.

the calculated values claimed in 2a to 2d.				
12 Declarations				
a. Assessor Declaration				
This declaration by the assessor is confirmation that the co	ontents of this BREL Compliance Report			
are a true and accurate reflection based upon the design a				
this dwelling for the purpose of carrying out the assessmen				
evidence (identified in 11.1 and 11.2) pursuant to Part L of				
amended) has been reviewed in the course of preparing the	nis BREL Compliance Report.			
Signed:	Assessor ID:			
oigned.	A3363301 ID.			
Name:	Date:			
b. Client Declaration				
This declaration by the client is confirmation that the dwelling has been constructed and completed				
according to the specifications set out in this BREL Compl				
evidence of key stages, as described in 11.2, has been pro-	ovided to the Assessor for this dwelling.			
Signed:	Organisation:			
Signed.	Organisation.			
Name:	Date:			

Approved Document L1 2021 Edition, England assessed by Array SAP 10 program, Array

Date: Sat 16 Mar 2024 13:25:30

Project Information				
Assessed By	Giovanni Maurizi	Building Type	Flat, Semi-detached	
OCDEA Registration	EES/022694	Assessment Date	2024-03-16	

Dwelling Details			
Assessment Type	As built	Total Floor Area	75 m ²
Site Reference	Flat 02	Plot Reference	Flat 2 Be Lean
Address			

Client Details	
Name	Abbas Datoo
Company	n/a
Address	1a , Croydon, CR2 6EA

1a Target emission rate and dwelling emission	rate		
Fuel for main heating system	Electricity		
Target carbon dioxide emission rate	12.93 kgCO ₂ /m ²		
Dwelling carbon dioxide emission rate	4.1 kgCO ₂ /m ²	OK	
1b Target primary energy rate and dwelling primary energy			
Target primary energy	68.83 kWh _{PE} /m ²		
Dwelling primary energy	43.35 kWh _{PE} /m ²	ОК	
1c Target fabric energy efficiency and dwelling fabric energy efficiency			
Target fabric energy efficiency	32.6 kWh/m ²		
Dwelling fabric energy efficiency	28.1 kWh/m ²	ОК	

2a Fabric U-values				
Element	Maximum permitted average U-Value [W/m²K]	Dwelling average U-Value [W/m²K]	Element with highest individual U-Value	
External walls	0.26	0.12	Walls (1) (0.12)	OK
Party walls	0.2	0	Party Wall (1) (0)	N/A
Curtain walls	1.6	0	N/A	N/A
Floors	0.18	N/A	N/A	N/A
Roofs	0.16	N/A	N/A	N/A
Windows, doors, and roof windows	1.6	0.9	East Windows/Door (0.9)	OK
Rooflights	2.2	N/A	N/A	N/A

2b Envelope elements (better than typically expected values are flagged with a subsequent (!))			
Name	Net area [m ²]	U-Value [W/m ² K]	
Exposed wall: Walls (1)	44.16	0.12 (!)	
Party wall: Party Wall (1)	36	0 (!)	

2c Openings (better than typically expected values are flagged with a subsequent (!))				
Name	Area [m ²]	Orientation	Frame factor	U-Value [W/m ² K]
East Windows/Door, Glazinf	15.84	North	0.7	0.9 (!)
Windows/Door				

2d Thermal brid	2d Thermal bridging (better than typically expected values are flagged with a subsequent (!))				
Building part 1 - Main Dwelling: Thermal bridging calculated from linear thermal transmittances for each junction					
Main element	Junction detail	Source	Psi value [W/mK]	Drawing / reference	
External wall	E1: Steel lintel with perforated steel base plate	Government-approved scheme	0.5		
External wall	E3: Sill	Government-approved scheme	0.04		
External wall	E4: Jamb	Government-approved scheme	0.05		
External wall	E5: Ground floor (normal)	Government-approved scheme	0.16		
External wall	E16: Corner (normal)	Government-approved scheme	0.09		
External wall	E18: Party wall between dwellings	Government-approved scheme	0.06		

3 Air permeability (better than typically expected values are flagged with a subsequent (!))				
Maximum permitted air permeability at 50Pa	8 m ³ /hm ²			
Dwelling air permeability at 50Pa	4 m ³ /hm ² , Measured value	OK		
Air permeability test certificate reference				

4 Space heating			
Main heating system 1: Heat pump with	Main heating system 1: Heat pump with radiators or underfloor heating - Electricity		
Efficiency	264.2%		
Emitter type	Radiators		
Flow temperature	45°C		
System type	Heat Pump		
Manufacturer	Grant Engineering (UK) Ltd		
Model	AERONA3		
Commissioning			
Secondary heating system: N/A			
Fuel	N/A		
Efficiency	N/A		
Commissioning			

5 Hot water	
Cylinder/store - type: Cylinder	
Capacity	200 litres
Declared heat loss	1.65 kWh/day
Primary pipework insulated	Yes
Manufacturer	
Model	
Commissioning	
Waste water heat recovery system 1 -	type: N/A
Efficiency	
Manufacturer	
Model	

6 Controls		
Main heating 1 - type: Time and temperature zone control by arrangement of plumbing and electrical services		
Function		
Ecodesign class		
Manufacturer		
Model		
Water heating - type: Cylinder thermosta	at and HW separately timed	
Manufacturer		
Model		

7 Lighting		
Minimum permitted light source efficacy	75 lm/W	
Lowest light source efficacy	75 lm/W	OK
External lights control	N/A	

8 Mechanical ventilation		
System type: N/A		
Maximum permitted specific fan power	N/A	
Specific fan power	N/A	N/A
Minimum permitted heat recovery	N/A	
efficiency		
Heat recovery efficiency	N/A	N/A
Manufacturer/Model		
Commissioning		

9 Local generation N/A

10 Heat networks N/A

11 Supporting documentary evidence Documentary evidence identified in 11.1 and 11.2 is needed to confirm the data values used for any calculations undertaken, manufacturer declarations made, and tests performed as reflected in this "As built" BREL Compliance Report are correct.

- 11.1 SAP Conventions, Appendix 1 (documentary evidence) schedules the minimum documentary evidence required.
- 11.2 Indicative photographic evidence of key stages during construction (guidance within Approved Document L, Volume 1 Appendix B) that confirms the products identified in this BREL Compliance Report are used in this dwelling, and workmanship is of sufficient quality to support the calculated values claimed in 2a to 2d.

the calculated values claimed in 2a to 2a.	
12 Declarations	
a. Assessor Declaration	
This declaration by the assessor is confirmation that the co	Intents of this BREL Compliance Report
are a true and accurate reflection based upon the design a	· · · · · · · · · · · · · · · · · · ·
this dwelling for the purpose of carrying out the assessmen	
evidence (identified in 11.1 and 11.2) pursuant to Part L of	· · ·
amended) has been reviewed in the course of preparing th	is BREL Compliance Report.
· · · ·	
Cianadi	Assessor ID:
Signed:	ASSESSOFID:
Name:	Date:
b. Client Declaration	
This declaration by the client is confirmation that the dwelli	ng has been constructed and completed
according to the specifications set out in this BREL Compli	- · · · · · · · · · · · · · · · · · · ·
evidence of key stages, as described in 11.2, has been pro	
evidence of key stages, as described in 11.2, has been pro	Vided to the Assessor for this dwelling.
Signed:	Organisation:
Nama	Doto:
Name:	Date:

Approved Document L1 2021 Edition, England assessed by Array SAP 10 program, Array

Date: Sat 16 Mar 2024 13:25:30

Project Information			
Assessed By	Giovanni Maurizi	Building Type	Flat, Semi-detached
OCDEA Registration	EES/022694	Assessment Date	2024-03-16

Dwelling Details			
Assessment Type	As built	Total Floor Area	85 m ²
Site Reference	Flat 03	Plot Reference	Flat 3 Baseline
Address			

Client Details	
Name	Abbas Datoo
Company	n/a
Address	1a , Croydon, CR2 6EA

This report covers items included within the SAP calculations. It is not a complete report of regulations compliance.

1a Target emission rate and dwelling emission	rate			
Fuel for main heating system	Electricity			
Target carbon dioxide emission rate	13.15 kgCO ₂ /m ²			
Dwelling carbon dioxide emission rate	5.84 kgCO ₂ /m ²	OK		
1b Target primary energy rate and dwelling primary energy				
Target primary energy	69.9 kWh _{PE} /m ²			
Dwelling primary energy	60.81 kWh _{PE} /m ²	OK		
1c Target fabric energy efficiency and dwelling fabric energy efficiency				
Target fabric energy efficiency	37.5 kWh/m ²			
Dwelling fabric energy efficiency	62.4 kWh/m ²	FAIL		

2a Fabric U-values				
Element	Maximum permitted average U-Value [W/m²K]	Dwelling average U-Value [W/m²K]	Element with highest individual U-Value	
External walls	0.26	0.24	Walls (1) (0.26)	OK
Party walls	0.2	0	Party Wall (1) (0)	N/A
Curtain walls	1.6	0	N/A	N/A
Floors	0.18	N/A	N/A	N/A
Roofs	0.16	N/A	N/A	N/A
Windows, doors,	1.6	1.6	East Windows/Door (1.6)	ОК
and roof windows				
Rooflights	2.2	N/A	N/A	N/A

2b Envelope elements (better than typically expected values are flagged with a subsequent (!))			
Name	Net area [m ²]	U-Value [W/m ² K]	
Exposed wall: Walls (1)	54	0.26	
Sheltered wall: Walls (2)	45	0.21	
Party wall: Party Wall (1)	28.5	0 (!)	

2c Openings (better than typically expected values are flagged with a subsequent (!))				
Name Area [m ²] Orientation Frame factor U-Value [W/m ² K]				U-Value [W/m ² K]
East Windows/Door, Glazinf	30	East	0.7	1.6
Windows/Door				

2d Thermal bridging (better than typically expected values are flagged with a subsequent (!)) Building part 1 - Main Dwelling: SAP default y-value (0.2 W/m²K) used for thermal bridging

3 Air permeability (better than typically expected values are flagged with a subsequent (!))			
Maximum permitted air permeability at 50Pa 8 m³/hm²			
Dwelling air permeability at 50Pa	8 m ³ /hm ² , Measured value	OK	
Air permeability test certificate reference			

4 Space heating				
Main heating system 1: Heat pump with	Main heating system 1: Heat pump with radiators or underfloor heating - Electricity			
Efficiency	259.1%			
Emitter type	Radiators			
Flow temperature	45°C			
System type	Heat Pump			
Manufacturer	Grant Engineering (UK) Ltd			
Model	AERONA3			
Commissioning				
Secondary heating system: N/A				
Fuel	N/A			
Efficiency	N/A			
Commissioning				
5 Hot water				
2 2 2 2 2 2 2 2 2 2 2 2 2 2 2 2 2 2 2 2				
Cylinder/store - type: Cylinder				
Capacity	200 litres			
Declared heat less	4.05 134/15/35			

5 Hot water		
Cylinder/store - type: Cylinder		
Capacity	200 litres	
Declared heat loss	1.65 kWh/day	
Primary pipework insulated	Yes	
Manufacturer		
Model		
Commissioning		
Waste water heat recovery system 1 - type: N/A		
Efficiency		
Manufacturer		
Model		

6 Controls		
Main heating 1 - type: Time and tempera	ature zone control by arrangement of plumbing and electrical services	
Function		
Ecodesign class		
Manufacturer		
Model		
Water heating - type: Cylinder thermostat and HW separately timed		
Manufacturer		
Model		

7 Lighting		
Minimum permitted light source efficacy	75 lm/W	
Lowest light source efficacy	75 lm/W	OK
External lights control	N/A	

8 Mechanical ventilation			
System type: N/A			
Maximum permitted specific fan power	N/A		
Specific fan power	N/A	N/A	
Minimum permitted heat recovery	N/A		
efficiency			
Heat recovery efficiency	N/A	N/A	
Manufacturer/Model			
Commissioning		·	

9 Local generation N/A

10 Heat networks N/A

11 Supporting documentary evidence Documentary evidence identified in 11.1 and 11.2 is needed to confirm the data values used for any calculations undertaken, manufacturer declarations made, and tests performed as reflected in this "As built" BREL Compliance Report are correct.

- 11.1 SAP Conventions, Appendix 1 (documentary evidence) schedules the minimum documentary evidence required.
- 11.2 Indicative photographic evidence of key stages during construction (guidance within Approved Document L, Volume 1 Appendix B) that confirms the products identified in this BREL Compliance Report are used in this dwelling, and workmanship is of sufficient quality to support the calculated values claimed in 2a to 2d.

the calculated values claimed in 2a to 2a.				
12 Declarations				
a. Assessor Declaration				
This declaration by the assessor is confirmation that the co	Intents of this BREL Compliance Report			
are a true and accurate reflection based upon the design a	· · · · · · · · · · · · · · · · · · ·			
this dwelling for the purpose of carrying out the assessmen				
evidence (identified in 11.1 and 11.2) pursuant to Part L of	· · ·			
amended) has been reviewed in the course of preparing th	is BREL Compliance Report.			
· · · ·				
Cianadi	Assessor ID:			
Signed:	ASSESSOFID:			
Name:	Date:			
b. Client Declaration				
This declaration by the client is confirmation that the dwelli	ng has been constructed and completed			
according to the specifications set out in this BREL Compli	- · · · · · · · · · · · · · · · · · · ·			
evidence of key stages, as described in 11.2, has been pro				
evidence of key stages, as described in 11.2, has been pro	Vided to the Assessor for this dwelling.			
Signed:	Organisation:			
Nama	Doto:			
Name:	Date:			

Approved Document L1 2021 Edition, England assessed by Array SAP 10 program, Array

Date: Sat 16 Mar 2024 13:25:28

Project Information				
Assessed By	Giovanni Maurizi	Building Type	Flat, Semi-detached	
OCDEA Registration	EES/022694	Assessment Date	2024-03-16	

Dwelling Details				
Assessment Type	As built	Total Floor Area	85 m ²	
Site Reference	Flat 03	Plot Reference	Flat 3 Be Green	
Address		·		

Client Details		
Name	Abbas Datoo	
Company	n/a	
Address	1a , Croydon, CR2 6EA	

1a Target emission rate and dwelling emission	rate			
Fuel for main heating system	Electricity			
Target carbon dioxide emission rate	13.24 kgCO ₂ /m ²			
Dwelling carbon dioxide emission rate	3.03 kgCO ₂ /m ²	OK		
1b Target primary energy rate and dwelling primary energy				
Target primary energy	70.4 kWh _{PE} /m ²			
Dwelling primary energy	31.2 kWh _{PE} /m ²	OK		
1c Target fabric energy efficiency and dwelling fabric energy efficiency				
Target fabric energy efficiency	37.9 kWh/m ²			
Dwelling fabric energy efficiency	33.3 kWh/m ²	OK		

2a Fabric U-values					
Element	Maximum permitted average U-Value [W/m²K]	Dwelling average U-Value [W/m²K]	Element with highest individual U-Value		
External walls	0.26	0.12	Walls (1) (0.12)	OK	
Party walls	0.2	0	Party Wall (1) (0)	N/A	
Curtain walls	1.6	0	N/A	N/A	
Floors	0.18	N/A	N/A	N/A	
Roofs	0.16	N/A	N/A	N/A	
Windows, doors, and roof windows	1.6	0.9	East Windows/Door (0.9)	OK	
Rooflights	2.2	N/A	N/A	N/A	

2b Envelope elements (better than typically expected values are flagged with a subsequent (!))			
Name	Net area [m ²]	U-Value [W/m ² K]	
Exposed wall: Walls (1)	54	0.12 (!)	
Sheltered wall: Walls (2)	45	0.11 (!)	
Party wall: Party Wall (1)	28.5	0 (!)	

2c Openings (better than typically expected values are flagged with a subsequent (!))				
Name Area [m ²] Orientation Frame factor U-Value [W/m ² K]				
East Windows/Door, Glazinf	30	East	0.7	0.9 (!)
Windows/Door				

2d Thermal bridging (better than typically expected values are flagged with a subsequent (!))						
Building part 1 -	Building part 1 - Main Dwelling: Thermal bridging calculated from linear thermal transmittances for each junction					
Main element	nin element Junction detail Source Psi value Drawing / [W/mK] reference					
External wall	E1: Steel lintel with perforated steel base plate	Government-approved scheme	0.5	Telefelloe		
External wall	E3: Sill	Government-approved scheme	0.04			
External wall	E4: Jamb	Government-approved scheme	0.05			
External wall	E5: Ground floor (normal)	Government-approved scheme	0.16			
External wall	E16: Corner (normal)	Government-approved scheme	0.09			
External wall	E18: Party wall between dwellings	Government-approved scheme	0.06			

3 Air permeability (better than typically expected values are flagged with a subsequent (!))				
Maximum permitted air permeability at 50Pa	8 m ³ /hm ²			
Dwelling air permeability at 50Pa	4 m ³ /hm ² , Measured value	OK		
Air permeability test certificate reference				

4 Space heating				
Main heating system 1: Heat pump with	Main heating system 1: Heat pump with radiators or underfloor heating - Electricity			
Efficiency	269.7%			
Emitter type	Radiators			
Flow temperature	45°C			
System type	Heat Pump			
Manufacturer	Grant Engineering (UK) Ltd			
Model	AERONA3			
Commissioning				
Secondary heating system: N/A				
Fuel	N/A			
Efficiency	N/A			
Commissioning				

5 Hot water			
Cylinder/store - type: Cylinder			
Capacity	200 litres		
Declared heat loss	1.65 kWh/day		
Primary pipework insulated	Yes		
Manufacturer			
Model			
Commissioning			
Waste water heat recovery system 1 -	type: N/A		
Efficiency			
Manufacturer			
Model			

6 Controls			
Main heating 1 - type: Time and temperature zone control by arrangement of plumbing and electrical services			
Function			
Ecodesign class			
Manufacturer			
Model			
Water heating - type: Cylinder thermostat and HW separately timed			
Manufacturer			
Model			

7 Lighting			
Minimum permitted light source efficacy	75 lm/W		
Lowest light source efficacy	75 lm/W	OK	
External lights control	N/A		

8 Mechanical ventilation			
System type: N/A			
Maximum permitted specific fan power	N/A		
Specific fan power	N/A	N/A	
Minimum permitted heat recovery	N/A		
efficiency			
Heat recovery efficiency	N/A	N/A	
Manufacturer/Model			
Commissioning			

9 Local generation			
Technology type: Photovoltaic system ((1)		
Peak power	0.75 kWp		
Orientation	South		
Pitch	30°		
Overshading	None or very little		
Manufacturer			
MCS certificate			

10 Heat networks N/A 11 Supporting documentary evidence Documentary evidence identified in 11.1 and 11.2 is needed to confirm the data values used for any calculations undertaken, manufacturer declarations made, and tests performed as reflected in this

calculations undertaken, manufacturer declarations made, and tests performed as reflected in this "As built" BREL Compliance Report are correct.

- 11.1 SAP Conventions, Appendix 1 (documentary evidence) schedules the minimum documentary evidence required.
- 11.2 Indicative photographic evidence of key stages during construction (guidance within Approved Document L, Volume 1 Appendix B) that confirms the products identified in this BREL Compliance Report are used in this dwelling, and workmanship is of sufficient quality to support the calculated values claimed in 2a to 2d.

the calculated values claimed in 2a to 2d.	
12 Declarations	
a. Assessor Declaration	
This declaration by the assessor is confirmation that the co	ontents of this BREL Compliance Report
are a true and accurate reflection based upon the design a	
this dwelling for the purpose of carrying out the assessmen	
evidence (identified in 11.1 and 11.2) pursuant to Part L of	
amended) has been reviewed in the course of preparing the	nis BREL Compliance Report.
Signed:	Assessor ID:
oigned.	A3363301 ID.
Name:	Date:
b. Client Declaration	
This declaration by the client is confirmation that the dwell	
according to the specifications set out in this BREL Compl	
evidence of key stages, as described in 11.2, has been pro-	ovided to the Assessor for this dwelling.
Signed:	Organisation:
Signed.	Organisation.
Name:	Date:

Approved Document L1 2021 Edition, England assessed by Array SAP 10 program, Array

Date: Sat 16 Mar 2024 13:25:30

Project Information				
Assessed By	Giovanni Maurizi	Building Type	Flat, Semi-detached	
OCDEA Registration	EES/022694	Assessment Date	2024-03-16	

Dwelling Details			
Assessment Type	As built	Total Floor Area	85 m ²
Site Reference	Flat 03	Plot Reference	Flat 3 Be Lean
Address			•

Client Details	
Name	Abbas Datoo
Company	n/a
Address	1a , Croydon, CR2 6EA

1a Target emission rate and dwelling emission	rate			
Fuel for main heating system	Electricity			
Target carbon dioxide emission rate	13.24 kgCO ₂ /m ²			
Dwelling carbon dioxide emission rate	4.03 kgCO ₂ /m ²	OK		
1b Target primary energy rate and dwelling primary energy				
Target primary energy	70.4 kWh _{PE} /m ²			
Dwelling primary energy	42.4 kWh _{PE} /m ²	OK		
1c Target fabric energy efficiency and dwelling	g fabric energy efficiency			
Target fabric energy efficiency	37.9 kWh/m²			
Dwelling fabric energy efficiency	33.3 kWh/m ²	OK		

2a Fabric U-values					
Element	Maximum permitted average U-Value [W/m²K]	Dwelling average U-Value [W/m²K]	Element with highest individual U-Value		
External walls	0.26	0.12	Walls (1) (0.12)	OK	
Party walls	0.2	0	Party Wall (1) (0)	N/A	
Curtain walls	1.6	0	N/A	N/A	
Floors	0.18	N/A	N/A	N/A	
Roofs	0.16	N/A	N/A	N/A	
Windows, doors,	1.6	0.9	East Windows/Door (0.9)	ОК	
and roof windows					
Rooflights	2.2	N/A	N/A	N/A	

2b Envelope elements (better than typically expected values are flagged with a subsequent (!))				
Name Net area [m²] U-Value [W/m²K				
Exposed wall: Walls (1)	54	0.12 (!)		
Sheltered wall: Walls (2)	45	0.11 (!)		
Party wall: Party Wall (1)	28.5	0 (!)		

2c Openings (better than typically expected values are flagged with a subsequent (!))					
Name Area [m²] Orientation Frame factor U-Value [W/m²K]					
East Windows/Door, Glazinf	30	East	0.7	0.9 (!)	
Windows/Door					

2d Thermal brid	2d Thermal bridging (better than typically expected values are flagged with a subsequent (!))					
Building part 1 -	Main Dwelling: Thermal bridging ca	lculated from linear thermal transm	ittances for each	junction		
Main element	Main element					
			[W/mK]	reference		
External wall	E1: Steel lintel with perforated	Government-approved scheme	0.5			
	steel base plate					
External wall	E3: Sill	Government-approved scheme	0.04			
External wall	E4: Jamb	Government-approved scheme	0.05			
External wall	E5: Ground floor (normal)	Government-approved scheme	0.16			
External wall	E16: Corner (normal)	Government-approved scheme	0.09			
External wall	E18: Party wall between dwellings	Government-approved scheme	0.06			

3 Air permeability (better than typically expected values are flagged with a subsequent (!))				
Maximum permitted air permeability at 50Pa 8 m³/hm²				
Dwelling air permeability at 50Pa	4 m ³ /hm ² , Measured value	OK		
Air permeability test certificate reference				

4 Space heating		
Main heating system 1: Heat pump with	radiators or underfloor heating - Electricity	
Efficiency	269.7%	
Emitter type	Radiators	
Flow temperature	45°C	
System type	Heat Pump	
Manufacturer	Grant Engineering (UK) Ltd	
Model	AERONA3	
Commissioning		
Secondary heating system: N/A		
Fuel	N/A	
Efficiency	N/A	
Commissioning		

5 Hot water		
Cylinder/store - type: Cylinder		
Capacity	200 litres	
Declared heat loss	1.65 kWh/day	
Primary pipework insulated	Yes	
Manufacturer		
Model		
Commissioning		
Waste water heat recovery system 1 - type: N/A		
Efficiency		
Manufacturer		
Model		

6 Controls		
Main heating 1 - type: Time and tempera	ature zone control by arrangement of plumbing and electrical services	
Function		
Ecodesign class		
Manufacturer		
Model		
Water heating - type: Cylinder thermostat and HW separately timed		
Manufacturer		
Model		

7 Lighting		
Minimum permitted light source efficacy	75 lm/W	
Lowest light source efficacy	75 lm/W	OK
External lights control	N/A	

8 Mechanical ventilation				
System type: N/A				
Maximum permitted specific fan power	N/A			
Specific fan power	N/A	N/A		
Minimum permitted heat recovery	N/A			
efficiency				
Heat recovery efficiency	N/A	N/A		
Manufacturer/Model				
Commissioning				

9 Local generation N/A

10 Heat networks	
N/A	1

11 Supporting documentary evidence Documentary evidence identified in 11.1 and 11.2 is needed to confirm the data values used for any calculations undertaken, manufacturer declarations made, and tests performed as reflected in this "As built" BREL Compliance Report are correct.

- 11.1 SAP Conventions, Appendix 1 (documentary evidence) schedules the minimum documentary evidence required.
- 11.2 Indicative photographic evidence of key stages during construction (guidance within Approved Document L, Volume 1 Appendix B) that confirms the products identified in this BREL Compliance Report are used in this dwelling, and workmanship is of sufficient quality to support the calculated values claimed in 2a to 2d.

the calculated values claimed in 2a to 2a.	
12 Declarations	
a. Assessor Declaration	
This declaration by the assessor is confirmation that the co	Intents of this BREL Compliance Report
are a true and accurate reflection based upon the design a	· · · · · · · · · · · · · · · · · · ·
this dwelling for the purpose of carrying out the assessmen	
evidence (identified in 11.1 and 11.2) pursuant to Part L of	· · ·
amended) has been reviewed in the course of preparing th	is BREL Compliance Report.
· · · ·	
Cianadi	Assessor ID:
Signed:	ASSESSOFID:
Name:	Date:
b. Client Declaration	
This declaration by the client is confirmation that the dwelli	ng has been constructed and completed
according to the specifications set out in this BREL Compli	- · · · · · · · · · · · · · · · · · · ·
evidence of key stages, as described in 11.2, has been pro	
evidence of key stages, as described in 11.2, has been pro	Vided to the Assessor for this dwelling.
Signed:	Organisation:
Nama	Doto:
Name:	Date:

Approved Document L1 2021 Edition, England assessed by Array SAP 10 program, Array

Date: Sat 16 Mar 2024 13:25:30

Project Information			
Assessed By	Giovanni Maurizi	Building Type	Flat, Semi-detached
OCDEA Registration	EES/022694	Assessment Date	2024-03-16

Dwelling Details			
Assessment Type	As built	Total Floor Area	66 m ²
Site Reference	Flat 04	Plot Reference	Flat 4 Baseline
Address			

Client Details	
Name Abbas Datoo	
Company n/a	
Address	1a , Croydon, CR2 6EA

1a Target emission rate and dwelling emission	rate		
Fuel for main heating system	Electricity		
Target carbon dioxide emission rate	12.08 kgCO ₂ /m ²		
Dwelling carbon dioxide emission rate	5.11 kgCO ₂ /m ²	OK	
1b Target primary energy rate and dwelling primary energy			
Target primary energy	63.96 kWh _{PE} /m ²		
Dwelling primary energy	53.69 kWh _{PE} /m ²	OK	
1c Target fabric energy efficiency and dwelling fabric energy efficiency			
Target fabric energy efficiency	28.3 kWh/m ²		
Dwelling fabric energy efficiency	42.7 kWh/m ²	FAIL	

2a Fabric U-values	a Fabric U-values					
Element	Maximum permitted average U-Value [W/m²K]	Dwelling average U-Value [W/m²K]	Element with highest individual U-Value			
External walls	0.26	0.22	Walls (1) (0.26)	OK		
Party walls	0.2	0	Party Wall (1) (0)	N/A		
Curtain walls	1.6	0	N/A	N/A		
Floors	0.18	N/A	N/A	N/A		
Roofs	0.16	N/A	N/A	N/A		
Windows, doors, and roof windows	1.6	1.6	East Windows/Door (1.6)	OK		
Rooflights	2.2	N/A	N/A	N/A		

2b Envelope elements (better than typically expected values are flagged with a subsequent (!))				
Name Net area [m²] U-Value [W				
Exposed wall: Walls (1)	20.486	0.26		
Sheltered wall: Walls (2)	3.96	0.22		
Sheltered wall: Walls (3)	11.16	0.16		
Party wall: Party Wall (1)	56.91	0 (!)		

Name	Area [m ²]	Orientation	Frame factor	U-Value [W/m ² K]
East Windows/Door, Glazinf	5.432	East	0.7	1.6
Windows/Door				
East Windows/Door, Glazinf	5.432	East	0.7	1.6
Windows/Door				
East Windows/Door, Glazinf	2.91	East	0.7	1.6
Windows/Door				
NorthWindows/Door, Glazinf	2.91	North	0.7	1.6
Windows/Door				

2d Thermal bridging (better than typically expected values are flagged with a subsequent (!))
Building part 1 - Main Dwelling: SAP default y-value (0.2 W/m ² K) used for thermal bridging

3 Air permeability (better than typically expected values are flagged with a subsequent (!))		
Maximum permitted air permeability at 50Pa	8 m ³ /hm ²	
Dwelling air permeability at 50Pa	8 m ³ /hm ² , Measured value	OK
Air permeability test certificate reference		

4 Space heating				
Main heating system 1: Heat pump with	Main heating system 1: Heat pump with radiators or underfloor heating - Electricity			
Efficiency	264.9%			
Emitter type	Radiators			
Flow temperature	45°C			
System type	Heat Pump			
Manufacturer	Grant Engineering (UK) Ltd			
Model	AERONA3			
Commissioning				
Secondary heating system: N/A				
Fuel N/A				
Efficiency	N/A			
Commissioning				

5 Hot water	
Cylinder/store - type: Cylinder	
Capacity	200 litres
Declared heat loss	1.65 kWh/day
Primary pipework insulated	Yes
Manufacturer	
Model	
Commissioning	
Waste water heat recovery system 1 - type: N/A	
Efficiency	
Manufacturer	
Model	

6 Controls			
Main heating 1 - type: Time and tempera	Main heating 1 - type: Time and temperature zone control by arrangement of plumbing and electrical services		
Function			
Ecodesign class			
Manufacturer			
Model			
Water heating - type: Cylinder thermostat and HW separately timed			
Manufacturer			
Model			

7 Lighting		
Minimum permitted light source efficacy	75 lm/W	
Lowest light source efficacy	75 lm/W	OK
External lights control	N/A	

8 Mechanical ventilation		
System type: N/A		
Maximum permitted specific fan power	N/A	
Specific fan power	N/A	N/A
Minimum permitted heat recovery	N/A	
efficiency		
Heat recovery efficiency	N/A	N/A
Manufacturer/Model		
Commissioning		

9 Local generation N/A

10 Heat networks	Ī
N/A	1

11 Supporting documentary evidence Documentary evidence identified in 11.1 and 11.2 is needed to confirm the data values used for any calculations undertaken, manufacturer declarations made, and tests performed as reflected in this "As built" BREL Compliance Report are correct.

- 11.1 SAP Conventions, Appendix 1 (documentary evidence) schedules the minimum documentary evidence required.
- 11.2 Indicative photographic evidence of key stages during construction (guidance within Approved Document L, Volume 1 Appendix B) that confirms the products identified in this BREL Compliance Report are used in this dwelling, and workmanship is of sufficient quality to support the calculated values claimed in 2a to 2d.

the dalediated values signified in Za to Za.				
12 Declarations				
a. Assessor Declaration				
This declaration by the assessor is confirmation that the co	Intents of this BREL Compliance Report			
are a true and accurate reflection based upon the design a	· · · · · · · · · · · · · · · · · · ·			
this dwelling for the purpose of carrying out the assessmen				
evidence (identified in 11.1 and 11.2) pursuant to Part L of	· · ·			
amended) has been reviewed in the course of preparing th	is BREL Compliance Report.			
· · · ·				
Cianadi	Assessor ID:			
Signed:	ASSESSOFID:			
Name:	Date:			
b. Client Declaration				
This declaration by the client is confirmation that the dwelli	ng has been constructed and completed			
according to the specifications set out in this BREL Compli	- · · · · · · · · · · · · · · · · · · ·			
evidence of key stages, as described in 11.2, has been pro				
evidence of key stages, as described in 11.2, has been pro	Vided to the Assessor for this dwelling.			
Signed:	Organisation:			
Nama	Doto:			
Name:	Date:			

Approved Document L1 2021 Edition, England assessed by Array SAP 10 program, Array

Date: Sat 16 Mar 2024 13:25:28

Project Information			
Assessed By	Giovanni Maurizi	Building Type	Flat, Semi-detached
OCDEA Registration	EES/022694	Assessment Date	2024-03-16

Dwelling Details			
Assessment Type	As built	Total Floor Area	66 m ²
Site Reference	Flat 04	Plot Reference	Flat 4 Be Green
Address			

Client Details	
Name	Abbas Datoo
Company	n/a
Address	1a , Croydon, CR2 6EA

1a Target emission rate and dwelling emission	rate	
Fuel for main heating system	Electricity	
Target carbon dioxide emission rate	12.35 kgCO ₂ /m ²	
Dwelling carbon dioxide emission rate	2.88 kgCO ₂ /m ²	ОК
1b Target primary energy rate and dwelling pri	mary energy	
Target primary energy	65.4 kWh _{PE} /m ²	
Dwelling primary energy	29.74 kWh _{PE} /m ²	ОК
1c Target fabric energy efficiency and dwelling	g fabric energy efficiency	
Target fabric energy efficiency	29.5 kWh/m ²	
Dwelling fabric energy efficiency	26.0 kWh/m ²	ОК

2a Fabric U-values				
Element	Maximum permitted average U-Value [W/m²K]	Dwelling average U-Value [W/m²K]	Element with highest individual U-Value	
External walls	0.26	0.11	Walls (1) (0.12)	OK
Party walls	0.2	0	Party Wall (1) (0)	N/A
Curtain walls	1.6	0	N/A	N/A
Floors	0.18	N/A	N/A	N/A
Roofs	0.16	N/A	N/A	N/A
Windows, doors,	1.6	0.9	East Windows/Door (0.9)	OK
and roof windows			, ,	
Rooflights	2.2	N/A	N/A	N/A

2b Envelope elements (better than typically expected values are flagged with a subsequent (!))			
Name	Net area [m ²]	U-Value [W/m ² K]	
Exposed wall: Walls (1)	20.486	0.12 (!)	
Sheltered wall: Walls (2)	3.96	0.11 (!)	
Sheltered wall: Walls (3)	11.16	0.09 (!)	
Party wall: Party Wall (1)	56.91	0 (!)	

Name	Area [m ²]	Orientation	Frame factor	U-Value [W/m ² K]
East Windows/Door, Glazinf	5.432	East	0.7	0.9 (!)
Windows/Door				
East Windows/Door, Glazinf	5.432	East	0.7	0.9 (!)
Windows/Door				
East Windows/Door, Glazinf	2.91	East	0.7	0.9 (!)
Windows/Door				
NorthWindows/Door, Glazinf	2.91	North	0.7	0.9 (!)
Windows/Door				

2d Thermal bridging (better than typically expected values are flagged with a subsequent (!))		
Building part 1 - Main Dwelling: Thermal bridging calculated from linear thermal transmittances for each junction		

Main element	Junction detail	Source	Psi value [W/mK]	Drawing / reference
External wall	E1: Steel lintel with perforated steel base plate	Government-approved scheme	0.5	
External wall	E3: Sill	Government-approved scheme	0.04	
External wall	E4: Jamb	Government-approved scheme	0.05	
External wall	E7: Party floor between dwellings (in blocks of flats)	Government-approved scheme	0.07	
External wall	E16: Corner (normal)	Government-approved scheme	0.09	
External wall	E18: Party wall between dwellings	Government-approved scheme	0.06	

3 Air permeability (better than typically expected values are flagged with a subsequent (!))			
Maximum permitted air permeability at 50Pa	8 m ³ /hm ²		
Dwelling air permeability at 50Pa	4 m ³ /hm ² , Measured value	OK	
Air permeability test certificate reference			

4 Space heating		
Main heating system 1: Heat pump with radiators or underfloor heating - Electricity		
Efficiency	263.8%	
Emitter type	Radiators	
Flow temperature	45°C	
System type	Heat Pump	
Manufacturer	Grant Engineering (UK) Ltd	
Model	AERONA3	
Commissioning		
Secondary heating system: N/A		
Fuel	N/A	
Efficiency	N/A	
Commissioning		

5 Hot water		
Cylinder/store - type: Cylinder		
Capacity	200 litres	
Declared heat loss	1.65 kWh/day	
Primary pipework insulated	Yes	
Manufacturer		
Model		
Commissioning		
Waste water heat recovery system 1 -	type: N/A	
Efficiency		
Manufacturer		
Model		

6 Controls		
Main heating 1 - type: Time and temperature zone control by arrangement of plumbing and electrical services		
Function		
Ecodesign class		
Manufacturer		
Model		
Water heating - type: Cylinder thermosta	at and HW separately timed	
Manufacturer		
Model		

7 Lighting		
Minimum permitted light source efficacy	75 lm/W	
Lowest light source efficacy	75 lm/W	OK
External lights control	N/A	

8 Mechanical ventilation				
System type: N/A				
Maximum permitted specific fan power N/A				
Specific fan power	N/A	N/A		
Minimum permitted heat recovery	N/A			
efficiency				
Heat recovery efficiency	N/A	N/A		
Manufacturer/Model				
Commissioning				

9 Local generation					
Technology type: Photovoltaic system	(1)				
Peak power	0.75 kWp				
Orientation	South				
Pitch	30°				
Overshading	None or very little				
Manufacturer	, ,				
MCS certificate					
10 Heat networks					
N/A					
11 Supporting documentary evidence					
calculations undertaken, manufacturer de "As built" BREL Compliance Report are of 11.1 SAP Conventions, Appendix 1 (doctoordocumentary evidence required. 11.2 Indicative photographic evidence of Document L, Volume 1 – Appendix	Documentary evidence identified in 11.1 and 11.2 is needed to confirm the data values used for any calculations undertaken, manufacturer declarations made, and tests performed as reflected in this "As built" BREL Compliance Report are correct. 11.1 SAP Conventions, Appendix 1 (documentary evidence) schedules the minimum documentary evidence required. 11.2 Indicative photographic evidence of key stages during construction (guidance within Approved Document L, Volume 1 – Appendix B) that confirms the products identified in this BREL Compliance Report are used in this dwelling, and workmanship is of sufficient quality to support				
12 Declarations					
a. Assessor Declaration This declaration by the assessor is co	nfirmation that the co	ontents of this BREL Compliance Report			
are a true and accurate reflection bas	ed upon the design a ng out the assessmer pursuant to Part L of	and construction information submitted for nt, and that the supporting documentary the Building Regulations 2010 (as			
amended) has been reviewed in the c	ourse or preparing th	is bret compliance report.			
Signed:		Assessor ID:			
Name:	Name: Date:				
b. Client Declaration	b. Client Declaration				
This declaration by the client is confirmation that the dwelling has been constructed and completed according to the specifications set out in this BREL Compliance Report, and that photographic evidence of key stages, as described in 11.2, has been provided to the Assessor for this dwelling.					
Signed:		Organisation:			

Date:

Name:

Approved Document L1 2021 Edition, England assessed by Array SAP 10 program, Array

Date: Sat 16 Mar 2024 13:25:29

Project Information			
Assessed By	Giovanni Maurizi	Building Type	Flat, Semi-detached
OCDEA Registration	EES/022694	Assessment Date	2024-03-16

Dwelling Details			
Assessment Type	As built	Total Floor Area	66 m ²
Site Reference	Flat 04	Plot Reference	Flat 4 Be Lean
Address			

Client Details	
Name	Abbas Datoo
Company	n/a
Address	1a , Croydon, CR2 6EA

1a Target emission rate and dwelling emission	rate				
Fuel for main heating system	Electricity				
Target carbon dioxide emission rate	12.32 kgCO ₂ /m ²				
Dwelling carbon dioxide emission rate	4.16 kgCO ₂ /m ²	OK			
1b Target primary energy rate and dwelling pri	1b Target primary energy rate and dwelling primary energy				
Target primary energy	65.26 kWh _{PE} /m ²				
Dwelling primary energy	44.07 kWh _{PE} /m ²	OK			
1c Target fabric energy efficiency and dwelling fabric energy efficiency					
Target fabric energy efficiency	29.4 kWh/m ²				
Dwelling fabric energy efficiency	25.9 kWh/m ²	OK			

2a Fabric U-values					
Element	Maximum permitted average U-Value [W/m²K]	Dwelling average U-Value [W/m²K]	Element with highest individual U-Value		
External walls	0.26	0.11	Walls (1) (0.12)	OK	
Party walls	0.2	0	Party Wall (1) (0)	N/A	
Curtain walls	1.6	0	N/A	N/A	
Floors	0.18	N/A	N/A	N/A	
Roofs	0.16	N/A	N/A	N/A	
Windows, doors, and roof windows	1.6	0.9	East Windows/Door (0.9)	OK	
Rooflights	2.2	N/A	N/A	N/A	

2b Envelope elements (better than typically expected values are flagged with a subsequent (!))				
Name	Net area [m ²]	U-Value [W/m ² K]		
Exposed wall: Walls (1)	20.486	0.12 (!)		
Sheltered wall: Walls (2)	3.96	0.11 (!)		
Sheltered wall: Walls (3)	11.16	0.09 (!)		
Party wall: Party Wall (1)	56.91	0 (!)		

2c Openings (better than typically expected values are flagged with a subsequent (!))				
Name	Area [m ²]	Orientation	Frame factor	U-Value [W/m ² K]
East Windows/Door, Glazinf	5.432	East	0.7	0.9 (!)
Windows/Door				
East Windows/Door, Glazinf	5.432	East	0.7	0.9 (!)
Windows/Door				
East Windows/Door, Glazinf	2.91	East	0.7	0.9 (!)
Windows/Door				
NorthWindows/Door, Glazinf	2.91	North	0.7	0.9 (!)
Windows/Door				

2d Thermal bridging (better than typically expected values are flagged with a subsequent (!))			
Building part 1 - Main Dwelling: Thermal bridging calculated from linear thermal transmittances for each junction			

Main element	Junction detail	Source	Psi value [W/mK]	Drawing / reference
External wall	E1: Steel lintel with perforated steel base plate	Government-approved scheme	0.5	
External wall	E3: Sill	Government-approved scheme	0.04	
External wall	E4: Jamb	Government-approved scheme	0.05	
External wall	E7: Party floor between dwellings (in blocks of flats)	Government-approved scheme	0.07	
External wall	E16: Corner (normal)	Government-approved scheme	0.09	
External wall	E18: Party wall between dwellings	Government-approved scheme	0.06	

3 Air permeability (better than typically expected values are flagged with a subsequent (!))			
Maximum permitted air permeability at 50Pa	8 m ³ /hm ²		
Dwelling air permeability at 50Pa	4 m ³ /hm ² , Measured value	OK	
Air permeability test certificate reference			

4 Space heating			
Main heating system 1: Heat pump with	radiators or underfloor heating - Electricity		
Efficiency	263.8%		
Emitter type	Radiators		
Flow temperature	45°C		
System type	Heat Pump		
Manufacturer Grant Engineering (UK) Ltd			
Model	AERONA3		
Commissioning			
Secondary heating system: N/A			
Fuel	N/A		
Efficiency	N/A		
Commissioning			

5 Hot water			
Cylinder/store - type: Cylinder	Cylinder/store - type: Cylinder		
Capacity	200 litres		
Declared heat loss	1.65 kWh/day		
Primary pipework insulated	Yes		
Manufacturer			
Model			
Commissioning			
Waste water heat recovery system 1 - type: N/A			
Efficiency			
Manufacturer			
Model			

6 Controls		
Main heating 1 - type: Time and tempera	ature zone control by arrangement of plumbing and electrical services	
Function		
Ecodesign class		
Manufacturer		
Model		
Water heating - type: Cylinder thermostat and HW separately timed		
Manufacturer		
Model		

7 Lighting		
Minimum permitted light source efficacy	75 lm/W	
Lowest light source efficacy	75 lm/W	OK
External lights control	N/A	

8 Mechanical ventilation			
System type: N/A			
Maximum permitted specific fan power	N/A		
Specific fan power	N/A	N/A	
Minimum permitted heat recovery	N/A		
efficiency			
Heat recovery efficiency	N/A	N/A	
Manufacturer/Model			
Commissioning			

IN/A	
10 Heat networks	
N/A	
11 Supporting documentary evidence	
Documentary evidence identified in 11.1 and 11.2 is needed to calculations undertaken, manufacturer declarations made, and "As built" BREL Compliance Report are correct. 11.1 SAP Conventions, Appendix 1 (documentary evidence) documentary evidence required. 11.2 Indicative photographic evidence of key stages during on Document L, Volume 1 – Appendix B) that confirms the Compliance Report are used in this dwelling, and working the calculated values claimed in 2a to 2d.	d tests performed as reflected in this schedules the minimum onstruction (guidance within Approved products identified in this BREL
12 Declarations	
a. Assessor Declaration	
This declaration by the assessor is confirmation that the co are a true and accurate reflection based upon the design a this dwelling for the purpose of carrying out the assessmer evidence (identified in 11.1 and 11.2) pursuant to Part L of amended) has been reviewed in the course of preparing the	and construction information submitted for nt, and that the supporting documentary the Building Regulations 2010 (as
Signed:	Assessor ID:
Name:	Date:
b. Client Declaration	
This declaration by the client is confirmation that the dwelli according to the specifications set out in this BREL Compli evidence of key stages, as described in 11.2, has been pro-	iance Report, and that photographic
Signed:	Organisation:

Date:

9 Local generation

Name:

Approved Document L1 2021 Edition, England assessed by Array SAP 10 program, Array

Date: Sat 16 Mar 2024 13:25:31

Project Information			
Assessed By	Giovanni Maurizi	Building Type	Flat, Semi-detached
OCDEA Registration	EES/022694	Assessment Date	2024-03-16

Dwelling Details			
Assessment Type	As built	Total Floor Area	63 m ²
Site Reference	Flat 05	Plot Reference	Flat 5 Baseline
Address			

Client Details	
Name	Abbas Datoo
Company	n/a
Address	1a , Croydon, CR2 6EA

1a Target emission rate and dwelling emission	rate	
Fuel for main heating system	Electricity	
Target carbon dioxide emission rate	11.44 kgCO ₂ /m ²	
Dwelling carbon dioxide emission rate	4.63 kgCO ₂ /m ²	OK
1b Target primary energy rate and dwelling pri	mary energy	
Target primary energy	61.12 kWh _{PE} /m ²	
Dwelling primary energy	48.93 kWh _{PE} /m ²	OK
1c Target fabric energy efficiency and dwelling	g fabric energy efficiency	
Target fabric energy efficiency	21.1 kWh/m ²	
Dwelling fabric energy efficiency	31.6 kWh/m ²	FAIL

2a Fabric U-values					
Element	Maximum permitted average U-Value [W/m²K]	Dwelling average U-Value [W/m²K]	Element with highest individual U-Value		
External walls	0.26	0.25	Walls (1) (0.26)	OK	
Party walls	0.2	0	Party Wall (1) (0)	N/A	
Curtain walls	1.6	0	N/A	N/A	
Floors	0.18	N/A	N/A	N/A	
Roofs	0.16	N/A	N/A	N/A	
Windows, doors, and roof windows	1.6	1.6	East Windows/Door (1.6)	OK	
Rooflights	2.2	N/A	N/A	N/A	

2b Envelope elements (better than typically expected values are flagged with a subsequent (!))		
Name	Net area [m ²]	U-Value [W/m ² K]
Exposed wall: Walls (1)	16.888	0.26
Sheltered wall: Walls (2)	3.96	0.22
Party wall: Party Wall (1)	53.37	0 (!)

2c Openings (better than typically expected values are flagged with a subsequent (!))				
Name	Area [m ²]	Orientation	Frame factor	U-Value [W/m ² K]
East Windows/Door, Glazinf	2.91	East	0.7	1.6
Windows/Door				
NorthWindows/Door, Glazinf	5.432	North	0.7	1.6
Windows/Door				

2d -	Thermal bridging (better than typically expected values are flagged with a subsequent (!))
Buil	Iding part 1 - Main Dwelling : SAP default y-value (0.2 W/m ² K) used for thermal bridging

3 Air permeability (better than typically expected values are flagged with a subsequent (!))		
Maximum permitted air permeability at 50Pa	8 m³/hm²	
Dwelling air permeability at 50Pa	8 m ³ /hm ² , Measured value	OK
Air permeability test certificate reference		

4 Space heating			
Main heating system 1: Heat pump with	Main heating system 1: Heat pump with radiators or underfloor heating - Electricity		
Efficiency	263.5%		
Emitter type	Radiators		
Flow temperature	45°C		
System type	Heat Pump		
Manufacturer	Grant Engineering (UK) Ltd		
Model	AERONA3		
Commissioning			
Secondary heating system: N/A			
Fuel	N/A		
Efficiency	N/A		
Commissioning			
5 Hot water			
Cylinder/store - type: Cylinder			
Capacity	200 litres		

5 Hot water		
Cylinder/store - type: Cylinder		
200 litres		
1.65 kWh/day		
Yes		
Waste water heat recovery system 1 - type: N/A		

6 Controls		
Main heating 1 - type: Time and tempera	ature zone control by arrangement of plumbing and electrical services	
Function		
Ecodesign class		
Manufacturer		
Model		
Water heating - type: Cylinder thermostat and HW separately timed		
Manufacturer		
Model		

7 Lighting		
Minimum permitted light source efficacy	75 lm/W	
Lowest light source efficacy	75 lm/W	OK
External lights control	N/A	

8 Mechanical ventilation		
System type: N/A		
Maximum permitted specific fan power	N/A	
Specific fan power	N/A	N/A
Minimum permitted heat recovery	N/A	
efficiency		
Heat recovery efficiency	N/A	N/A
Manufacturer/Model		
Commissioning		

9 Local generation N/A

10 Heat networks N/A

Documentary evidence Documentary evidence identified in 11.1 and 11.2 is needed to confirm the data values used for any calculations undertaken, manufacturer declarations made, and tests performed as reflected in this "As built" BREL Compliance Report are correct. 11.1 SAP Conventions, Appendix 1 (documentary evidence) schedules the minimum documentary evidence required.

11.2 Indicative photographic evidence of key stages during construction (guidance within Approved Document L, Volume 1 – Appendix B) that confirms the products identified in this BREL Compliance Report are used in this dwelling, and workmanship is of sufficient quality to support the calculated values claimed in 2a to 2d.

12 Declarations	12 Declarations			
a. Assessor Declaration				
This declaration by the assessor is confirmation that the coare a true and accurate reflection based upon the design a	nd construction information submitted for			
this dwelling for the purpose of carrying out the assessmer evidence (identified in 11.1 and 11.2) pursuant to Part L of amended) has been reviewed in the course of preparing the	the Building Regulations 2010 (as			
amended) has been reviewed in the course of preparing th	is BREL Compliance Report.			
Signed:	Assessor ID:			
Name:	Date:			
b. Client Declaration				
This declaration by the client is confirmation that the dwelli according to the specifications set out in this BREL Compli evidence of key stages, as described in 11.2, has been pro	ance Report, and that photographic			
Signed:	Organisation:			
Name:	Date:			

Approved Document L1 2021 Edition, England assessed by Array SAP 10 program, Array

Date: Sat 16 Mar 2024 13:25:28

Project Information			
Assessed By	Giovanni Maurizi	Building Type	Flat, Semi-detached
OCDEA Registration	EES/022694	Assessment Date	2024-03-16

Dwelling Details			
Assessment Type	As built	Total Floor Area	63 m ²
Site Reference	Flat 05	Plot Reference	Flat 5 Be Green
Address		·	

Client Details	
Name	Abbas Datoo
Company	n/a
Address	1a , Croydon, CR2 6EA

1a Target emission rate and dwelling emission	rate			
Fuel for main heating system	Electricity			
Target carbon dioxide emission rate	11.62 kgCO ₂ /m ²			
Dwelling carbon dioxide emission rate	2.82 kgCO ₂ /m ²	OK		
1b Target primary energy rate and dwelling primary energy				
Target primary energy	62.11 kWh _{PE} /m ²			
Dwelling primary energy	30.09 kWh _{PE} /m ²	OK		
1c Target fabric energy efficiency and dwelling fabric energy efficiency				
Target fabric energy efficiency	21.9 kWh/m ²			
Dwelling fabric energy efficiency	19.3 kWh/m ²	OK		

2a Fabric U-values				
Element	Maximum permitted average U-Value [W/m²K]	Dwelling average U-Value [W/m²K]	Element with highest individual U-Value	
External walls	0.26	0.12	Walls (1) (0.12)	OK
Party walls	0.2	0	Party Wall (1) (0)	N/A
Curtain walls	1.6	0	N/A	N/A
Floors	0.18	N/A	N/A	N/A
Roofs	0.16	N/A	N/A	N/A
Windows, doors,	1.6	0.9	East Windows/Door (0.9)	ОК
and roof windows				
Rooflights	2.2	N/A	N/A	N/A

2b Envelope elements (better than typically expected values are flagged with a subsequent (!))			
Name	Net area [m ²]	U-Value [W/m ² K]	
Exposed wall: Walls (1)	16.888	0.12 (!)	
Sheltered wall: Walls (2)	3.96	0.11 (!)	
Party wall: Party Wall (1)	53.37	0 (!)	

2c Openings (better than typically expected values are flagged with a subsequent (!))				
Name	Area [m ²]	Orientation	Frame factor	U-Value [W/m ² K]
East Windows/Door, Glazinf	2.91	East	0.7	0.9 (!)
Windows/Door				
NorthWindows/Door, Glazinf	5.432	North	0.7	0.9 (!)
Windows/Door				

2d Thermal bridging (better than typically expected values are flagged with a subsequent (!))					
Building part 1 -	Building part 1 - Main Dwelling: Thermal bridging calculated from linear thermal transmittances for each junction				
Main element	Junction detail	Source	Psi value [W/mK]	Drawing / reference	
External wall	E1: Steel lintel with perforated steel base plate	Government-approved scheme	0.5		
External wall	E3: Sill	Government-approved scheme	0.04		
External wall	E4: Jamb	Government-approved scheme	0.05		
External wall	E7: Party floor between dwellings	Government-approved scheme	0.07		

Main element	Junction detail	Source	Psi value [W/mK]	Drawing / reference
	(in blocks of flats)			
External wall	E16: Corner (normal)	Government-approved scheme	0.09	
External wall	E18: Party wall between dwellings	Government-approved scheme	0.06	

3 Air permeability (better than typically expected values are flagged with a subsequent (!))			
Maximum permitted air permeability at 50Pa 8 m³/hm²			
Dwelling air permeability at 50Pa	4 m ³ /hm ² , Measured value	OK	
Air permeability test certificate reference			

4 Space heating			
Main heating system 1: Heat pump with	Main heating system 1: Heat pump with radiators or underfloor heating - Electricity		
Efficiency	259.6%		
Emitter type	Radiators		
Flow temperature	45°C		
System type	Heat Pump		
Manufacturer	Grant Engineering (UK) Ltd		
Model	AERONA3		
Commissioning			
Secondary heating system: N/A	Secondary heating system: N/A		
Fuel	N/A		
Efficiency	N/A		
Commissioning			

5 Hot water		
Cylinder/store - type: Cylinder		
Capacity	200 litres	
Declared heat loss	1.65 kWh/day	
Primary pipework insulated	Yes	
Manufacturer		
Model		
Commissioning		
Waste water heat recovery system 1 -	type: N/A	
Efficiency		
Manufacturer		
Model		

6 Controls		
Main heating 1 - type: Time and tempera	ature zone control by arrangement of plumbing and electrical services	
Function		
Ecodesign class		
Manufacturer		
Model		
Water heating - type: Cylinder thermostat and HW separately timed		
Manufacturer		
Model		

7 Lighting		
Minimum permitted light source efficacy	75 lm/W	
Lowest light source efficacy	75 lm/W	OK
External lights control	N/A	,

8 Mechanical ventilation			
System type: N/A			
Maximum permitted specific fan power	N/A		
Specific fan power	N/A	N/A	
Minimum permitted heat recovery	N/A		
efficiency			
Heat recovery efficiency	N/A	N/A	
Manufacturer/Model			
Commissioning			

9 Local generation		
Technology type: Photovoltaic system		
Peak power	0.75 kWp	
Orientation	South	
Pitch	30°	
Overshading	None or very little	
Manufacturer		
MCS certificate		
10 Heat networks		
N/A		
11 Supporting documentary evidence		
Documentary evidence identified in 11.1	and 11.2 is needed to confirm the data values used for any	
· ·	eclarations made, and tests performed as reflected in this	
"As built" BREL Compliance Report are of	correct.	
11.1 SAP Conventions, Appendix 1 (doc	cumentary evidence) schedules the minimum	
documentary evidence required.		
11.2 Indicative photographic evidence of	f key stages during construction (guidance within Approved	
	B) that confirms the products identified in this BREL	
	dwelling, and workmanship is of sufficient quality to support	
the calculated values claimed in 2a		
12 Declarations		
12 Declarations		
a. Assessor Declaration	infirmation that the contents of this RREL Compliance Penert	
a. Assessor Declaration This declaration by the assessor is co	nfirmation that the contents of this BREL Compliance Report	
a. Assessor Declaration This declaration by the assessor is coare a true and accurate reflection bas	ed upon the design and construction information submitted for	
a. Assessor Declaration This declaration by the assessor is coare a true and accurate reflection bas this dwelling for the purpose of carrying.	ed upon the design and construction information submitted for ago out the assessment, and that the supporting documentary	
a. Assessor Declaration This declaration by the assessor is co are a true and accurate reflection bas this dwelling for the purpose of carryir evidence (identified in 11.1 and 11.2)	ed upon the design and construction information submitted for ng out the assessment, and that the supporting documentary pursuant to Part L of the Building Regulations 2010 (as	
a. Assessor Declaration This declaration by the assessor is co are a true and accurate reflection bas this dwelling for the purpose of carryir evidence (identified in 11.1 and 11.2)	ed upon the design and construction information submitted for ago out the assessment, and that the supporting documentary	
a. Assessor Declaration This declaration by the assessor is co are a true and accurate reflection bas this dwelling for the purpose of carryir evidence (identified in 11.1 and 11.2)	ed upon the design and construction information submitted for ng out the assessment, and that the supporting documentary pursuant to Part L of the Building Regulations 2010 (as	
a. Assessor Declaration This declaration by the assessor is coare a true and accurate reflection bas this dwelling for the purpose of carrying evidence (identified in 11.1 and 11.2) amended) has been reviewed in the co	ed upon the design and construction information submitted for any out the assessment, and that the supporting documentary pursuant to Part L of the Building Regulations 2010 (as ourse of preparing this BREL Compliance Report.	
a. Assessor Declaration This declaration by the assessor is co are a true and accurate reflection bas this dwelling for the purpose of carryir evidence (identified in 11.1 and 11.2)	ed upon the design and construction information submitted for ng out the assessment, and that the supporting documentary pursuant to Part L of the Building Regulations 2010 (as	
a. Assessor Declaration This declaration by the assessor is coare a true and accurate reflection bas this dwelling for the purpose of carrying evidence (identified in 11.1 and 11.2) amended) has been reviewed in the co	ed upon the design and construction information submitted for any out the assessment, and that the supporting documentary pursuant to Part L of the Building Regulations 2010 (as ourse of preparing this BREL Compliance Report.	
a. Assessor Declaration This declaration by the assessor is coare a true and accurate reflection bas this dwelling for the purpose of carrying evidence (identified in 11.1 and 11.2) amended) has been reviewed in the co	ed upon the design and construction information submitted for any out the assessment, and that the supporting documentary pursuant to Part L of the Building Regulations 2010 (as ourse of preparing this BREL Compliance Report. Assessor ID:	
a. Assessor Declaration This declaration by the assessor is coare a true and accurate reflection bas this dwelling for the purpose of carrying evidence (identified in 11.1 and 11.2) amended) has been reviewed in the co	ed upon the design and construction information submitted for any out the assessment, and that the supporting documentary pursuant to Part L of the Building Regulations 2010 (as ourse of preparing this BREL Compliance Report.	
a. Assessor Declaration This declaration by the assessor is coare a true and accurate reflection bas this dwelling for the purpose of carrying evidence (identified in 11.1 and 11.2) amended) has been reviewed in the cost	ed upon the design and construction information submitted for any out the assessment, and that the supporting documentary pursuant to Part L of the Building Regulations 2010 (as ourse of preparing this BREL Compliance Report. Assessor ID:	
a. Assessor Declaration This declaration by the assessor is coare a true and accurate reflection bas this dwelling for the purpose of carrying evidence (identified in 11.1 and 11.2) amended) has been reviewed in the co	ed upon the design and construction information submitted for any out the assessment, and that the supporting documentary pursuant to Part L of the Building Regulations 2010 (as ourse of preparing this BREL Compliance Report. Assessor ID: Date:	
a. Assessor Declaration This declaration by the assessor is coare a true and accurate reflection bas this dwelling for the purpose of carrying evidence (identified in 11.1 and 11.2) amended) has been reviewed in the cost Signed: Name: b. Client Declaration This declaration by the client is confirmation.	ed upon the design and construction information submitted for any out the assessment, and that the supporting documentary pursuant to Part L of the Building Regulations 2010 (as ourse of preparing this BREL Compliance Report. Assessor ID: Date:	
a. Assessor Declaration This declaration by the assessor is considered are a true and accurate reflection based this dwelling for the purpose of carrying evidence (identified in 11.1 and 11.2) amended) has been reviewed in the considered. Signed: Name: b. Client Declaration This declaration by the client is confirmation according to the specifications set out.	ed upon the design and construction information submitted for ag out the assessment, and that the supporting documentary pursuant to Part L of the Building Regulations 2010 (as ourse of preparing this BREL Compliance Report. Assessor ID: Date: mation that the dwelling has been constructed and completed in this BREL Compliance Report, and that photographic	
a. Assessor Declaration This declaration by the assessor is considered are a true and accurate reflection based this dwelling for the purpose of carrying evidence (identified in 11.1 and 11.2) amended) has been reviewed in the considered. Signed: Name: b. Client Declaration This declaration by the client is confirmation according to the specifications set out.	ed upon the design and construction information submitted for any out the assessment, and that the supporting documentary pursuant to Part L of the Building Regulations 2010 (as ourse of preparing this BREL Compliance Report. Assessor ID: Date:	
a. Assessor Declaration This declaration by the assessor is considered are a true and accurate reflection based this dwelling for the purpose of carrying evidence (identified in 11.1 and 11.2) amended) has been reviewed in the considered. Signed: Name: b. Client Declaration This declaration by the client is confirmation according to the specifications set out.	ed upon the design and construction information submitted for ag out the assessment, and that the supporting documentary pursuant to Part L of the Building Regulations 2010 (as ourse of preparing this BREL Compliance Report. Assessor ID: Date: mation that the dwelling has been constructed and completed in this BREL Compliance Report, and that photographic	
a. Assessor Declaration This declaration by the assessor is coare a true and accurate reflection bas this dwelling for the purpose of carrying evidence (identified in 11.1 and 11.2) amended) has been reviewed in the coarsess. Signed: Name: b. Client Declaration This declaration by the client is confirmated according to the specifications set out evidence of key stages, as described	ed upon the design and construction information submitted for ag out the assessment, and that the supporting documentary pursuant to Part L of the Building Regulations 2010 (as ourse of preparing this BREL Compliance Report. Assessor ID: Date: mation that the dwelling has been constructed and completed in this BREL Compliance Report, and that photographic in 11.2, has been provided to the Assessor for this dwelling.	
a. Assessor Declaration This declaration by the assessor is coare a true and accurate reflection bas this dwelling for the purpose of carrying evidence (identified in 11.1 and 11.2) amended) has been reviewed in the coare. Signed: Name: b. Client Declaration This declaration by the client is confirmaccording to the specifications set out.	ed upon the design and construction information submitted for ag out the assessment, and that the supporting documentary pursuant to Part L of the Building Regulations 2010 (as ourse of preparing this BREL Compliance Report. Assessor ID: Date: mation that the dwelling has been constructed and completed in this BREL Compliance Report, and that photographic	

Date:

Name:

Approved Document L1 2021 Edition, England assessed by Array SAP 10 program, Array

Date: Sat 16 Mar 2024 13:25:29

Project Information			
Assessed By	Giovanni Maurizi	Building Type	Flat, Semi-detached
OCDEA Registration	EES/022694	Assessment Date	2024-03-16

Dwelling Details			
Assessment Type	As built	Total Floor Area	63 m ²
Site Reference	Flat 05	Plot Reference	Flat 5 Be Lean
Address			

Client Details	
Name	Abbas Datoo
Company	n/a
Address	1a , Croydon, CR2 6EA

1a Target emission rate and dwelling emission	rate			
Fuel for main heating system	Electricity			
Target carbon dioxide emission rate	11.62 kgCO ₂ /m ²			
Dwelling carbon dioxide emission rate	3.98 kgCO ₂ /m ²	OK		
1b Target primary energy rate and dwelling prir	nary energy			
Target primary energy	62.11 kWh _{PE} /m ²			
Dwelling primary energy	42.39 kWh _{PE} /m ²	OK		
1c Target fabric energy efficiency and dwelling fabric energy efficiency				
Target fabric energy efficiency	21.9 kWh/m ²			
Dwelling fabric energy efficiency	19.3 kWh/m ²	OK		

2a Fabric U-values	;			
Element	Maximum permitted average U-Value [W/m²K]	Dwelling average U-Value [W/m²K]	Element with highest individual U-Value	
External walls	0.26	0.12	Walls (1) (0.12)	OK
Party walls	0.2	0	Party Wall (1) (0)	N/A
Curtain walls	1.6	0	N/A	N/A
Floors	0.18	N/A	N/A	N/A
Roofs	0.16	N/A	N/A	N/A
Windows, doors, and roof windows	1.6	0.9	East Windows/Door (0.9)	OK
Rooflights	2.2	N/A	N/A	N/A

2b Envelope elements (better than typically expected values are flagged with a subsequent (!))			
Name	Net area [m ²]	U-Value [W/m ² K]	
Exposed wall: Walls (1)	16.888	0.12 (!)	
Sheltered wall: Walls (2)	3.96	0.11 (!)	
Party wall: Party Wall (1)	53.37	0 (!)	

2c Openings (better than typically expected values are flagged with a subsequent (!))				
Name	Area [m ²]	Orientation	Frame factor	U-Value [W/m ² K]
East Windows/Door, Glazinf	2.91	East	0.7	0.9 (!)
Windows/Door				
NorthWindows/Door, Glazinf	5.432	North	0.7	0.9 (!)
Windows/Door				

2d Thermal bridging (better than typically expected values are flagged with a subsequent (!))					
Building part 1 -	Building part 1 - Main Dwelling: Thermal bridging calculated from linear thermal transmittances for each junction				
Main element Junction detail Source Psi value [W/mK] Drawing / reference					
External wall	E1: Steel lintel with perforated steel base plate	Government-approved scheme	0.5		
External wall	E3: Sill	Government-approved scheme	0.04		
External wall	E4: Jamb	Government-approved scheme	0.05		
External wall	E7: Party floor between dwellings	Government-approved scheme	0.07		

Main element	Junction detail	Source	Psi value [W/mK]	Drawing / reference
	(in blocks of flats)			
External wall	E16: Corner (normal)	Government-approved scheme	0.09	
External wall	E18: Party wall between dwellings	Government-approved scheme	0.06	

3 Air permeability (better than typically expected values are flagged with a subsequent (!))			
Maximum permitted air permeability at 50Pa 8 m³/hm²			
Dwelling air permeability at 50Pa	4 m ³ /hm ² , Measured value	OK	
Air permeability test certificate reference		·	

4 Space heating			
Main heating system 1: Heat pump with radiators or underfloor heating - Electricity			
Efficiency	259.6%		
Emitter type	Radiators		
Flow temperature	45°C		
System type	Heat Pump		
Manufacturer	Grant Engineering (UK) Ltd		
Model	AERONA3		
Commissioning			
Secondary heating system: N/A			
Fuel	N/A		
Efficiency	N/A		
Commissioning			

5 Hot water		
Cylinder/store - type: Cylinder		
Capacity	200 litres	
Declared heat loss	1.65 kWh/day	
Primary pipework insulated	Yes	
Manufacturer		
Model		
Commissioning		
Waste water heat recovery system 1 - type: N/A		
Efficiency		
Manufacturer		
Model		

6 Controls		
Main heating 1 - type: Time and temperature zone control by arrangement of plumbing and electrical services		
Function		
Ecodesign class		
Manufacturer		
Model		
Water heating - type: Cylinder thermostat and HW separately timed		
Manufacturer		
Model		

7 Lighting		
Minimum permitted light source efficacy	75 lm/W	
Lowest light source efficacy	75 lm/W	OK
External lights control	N/A	

8 Mechanical ventilation			
System type: N/A			
Maximum permitted specific fan power	N/A		
Specific fan power	N/A	N/A	
Minimum permitted heat recovery	N/A		
efficiency			
Heat recovery efficiency	N/A	N/A	
Manufacturer/Model			
Commissioning			

9 Local generation N/A

10 Heat networks N/A

11 Supporting documentary evidence Documentary evidence identified in 11.1 and 11.2 is needed to confirm the data values used for any calculations undertaken, manufacturer declarations made, and tests performed as reflected in this "As built" BREL Compliance Report are correct. 11.1 SAP Conventions, Appendix 1 (documentary evidence) schedules the minimum documentary evidence required. 11.2 Indicative photographic evidence of key stages during construction (guidance within Approved Document L, Volume 1 – Appendix B) that confirms the products identified in this BREL Compliance Report are used in this dwelling, and workmanship is of sufficient quality to support the calculated values claimed in 2a to 2d. **12 Declarations** a. Assessor Declaration This declaration by the assessor is confirmation that the contents of this BREL Compliance Report are a true and accurate reflection based upon the design and construction information submitted for this dwelling for the purpose of carrying out the assessment, and that the supporting documentary evidence (identified in 11.1 and 11.2) pursuant to Part L of the Building Regulations 2010 (as amended) has been reviewed in the course of preparing this BREL Compliance Report. Signed: Assessor ID:

b. Client Declaration

Name:

This declaration by the client is confirmation that the dwelling has been constructed and completed according to the specifications set out in this BREL Compliance Report, and that photographic evidence of key stages, as described in 11.2, has been provided to the Assessor for this dwelling.

Signed:	Organisation:
Name:	Date:

Date:

Approved Document L1 2021 Edition, England assessed by Array SAP 10 program, Array

Date: Sat 16 Mar 2024 13:25:31

Project Information			
Assessed By	Giovanni Maurizi	Building Type	Flat, Semi-detached
OCDEA Registration	EES/022694	Assessment Date	2024-03-16

Dwelling Details			
Assessment Type	As built	Total Floor Area	52 m ²
Site Reference	Flat 06	Plot Reference	Flat 6 Baseline
Address		•	

Client Details	
Name	Abbas Datoo
Company	n/a
Address	1a , Croydon, CR2 6EA

1a Target emission rate and dwelling emission	rate	
Fuel for main heating system	Electricity	
Target carbon dioxide emission rate	14.82 kgCO ₂ /m ²	
Dwelling carbon dioxide emission rate	6.41 kgCO ₂ /m ²	OK
1b Target primary energy rate and dwelling primary energy		
Target primary energy	79.36 kWh _{PE} /m ²	
Dwelling primary energy	67.32 kWh _{PE} /m ²	OK
1c Target fabric energy efficiency and dwelling fabric energy efficiency		
Target fabric energy efficiency	33.5 kWh/m²	
Dwelling fabric energy efficiency	57.8 kWh/m ²	FAIL

2a Fabric U-values	•			
Element	Maximum permitted average U-Value [W/m²K]	Dwelling average U-Value [W/m ² K]	Element with highest individual U-Value	
External walls	0.26	0.24	Walls (1) (0.26)	OK
Party walls	0.2	0	Party Wall (1) (0)	N/A
Curtain walls	1.6	0	N/A	N/A
Floors	0.18	N/A	N/A	N/A
Roofs	0.16	0.18	Roof (1) (0.18)	FAIL
Windows, doors,	1.6	1.6	West Windows/Door (1.6)	OK
and roof windows				
Rooflights	2.2	N/A	N/A	N/A

2b Envelope elements (better than typically expected values are flagged with a subsequent (!))		
Name	Net area [m ²]	U-Value [W/m ² K]
Exposed wall: Walls (1)	7.96	0.26
Sheltered wall: Walls (2)	10.11	0.22
Party wall: Party Wall (1)	61.05	0 (!)
Exposed roof: Roof (1)	52	0.18

2c Openings (better than typically expected values are flagged with a subsequent (!))				
Name	Area [m ²]	Orientation	Frame factor	U-Value [W/m ² K]
West Windows/Door, Glazinf	7	West	0.7	1.6
Windows/Door				
West Windows/Door, Glazinf	6.25	West	0.7	1.6
Windows/Door				

2d Thermal bridging (better than typically expected values are flagged with a subsequent (!))	
Building part 1 - Main Dwelling: SAP default y-value (0.2 W/m ² K) used for thermal bridging	

3 Air permeability (better than typically expected values are flagged with a subsequent (!))		
Maximum permitted air permeability at 50Pa	8 m³/hm²	
Dwelling air permeability at 50Pa	8 m ³ /hm ² , Measured value	OK
Air permeability test certificate reference		·

4 Space heating			
_	Main heating system 1: Heat pump with radiators or underfloor heating - Electricity		
Efficiency	264.5%		
Emitter type	Radiators		
Flow temperature	45°C		
System type	Heat Pump		
Manufacturer	Grant Engineering (UK) Ltd		
Model	AERONA3		
Commissioning			
Secondary heating system: N/A			
Fuel	N/A		
Efficiency	N/A		
Commissioning			
5 Hot water			
Cylinder/store - type: Cylinder			
Capacity	200 litres		

5 Hot water		
Cylinder/store - type: Cylinder		
200 litres		
1.65 kWh/day		
Yes		
Waste water heat recovery system 1 - type: N/A		

6 Controls		
Main heating 1 - type: Time and temperature zone control by arrangement of plumbing and electrical services		
Function		
Ecodesign class		
Manufacturer		
Model		
Water heating - type: Cylinder thermostat and HW separately timed		
Manufacturer		
Model		

7 Lighting				
Minimum permitted light source efficacy	75 lm/W			
Lowest light source efficacy	75 lm/W	OK		
External lights control	N/A			

8 Mechanical ventilation			
System type: N/A			
Maximum permitted specific fan power N/A			
Specific fan power	N/A	N/A	
Minimum permitted heat recovery	N/A		
efficiency			
Heat recovery efficiency	N/A	N/A	
Manufacturer/Model			
Commissioning		·	

9 Local generation N/A

10 Heat networks N/A

Supporting documentary evidence Documentary evidence identified in 11.1 and 11.2 is needed to confirm the data values used for any calculations undertaken, manufacturer declarations made, and tests performed as reflected in this "As built" BREL Compliance Report are correct. 11.1 SAP Conventions, Appendix 1 (documentary evidence) schedules the minimum documentary evidence required.

11.2 Indicative photographic evidence of key stages during construction (guidance within Approved Document L, Volume 1 – Appendix B) that confirms the products identified in this BREL Compliance Report are used in this dwelling, and workmanship is of sufficient quality to support the calculated values claimed in 2a to 2d.

the calculated values claimed in Za to Zu.			
12 Declarations			
a. Assessor Declaration			
This declaration by the assessor is confirmation that the co	ontents of this BREL Compliance Report		
are a true and accurate reflection based upon the design a	nd construction information submitted for		
this dwelling for the purpose of carrying out the assessmer	nt, and that the supporting documentary		
evidence (identified in 11.1 and 11.2) pursuant to Part L of	•		
amended) has been reviewed in the course of preparing th			
amended) has been reviewed in the course of preparing th	13 BIXEL Compliance Report.		
Signed:	Assessor ID:		
Name:	Date:		
b. Client Declaration			
This declaration by the client is confirmation that the dwelli	ng has been constructed and completed		
according to the specifications set out in this BREL Compli	ance Report, and that photographic		
evidence of key stages, as described in 11.2, has been pro			
	The same of the sa		
Signed:	Organisation:		
Signed:	Organisation.		
Name: Date:			

Approved Document L1 2021 Edition, England assessed by Array SAP 10 program, Array

Date: Sat 16 Mar 2024 13:25:28

Project Information					
Assessed By	Giovanni Maurizi	Building Type	Flat, Semi-detached		
OCDEA Registration	EES/022694	Assessment Date	2024-03-16		

Dwelling Details				
Assessment Type	As built	Total Floor Area	52 m ²	
Site Reference	Flat 06	Plot Reference	Flat 6 Be Green	
Address				

Client Details	
Name	Abbas Datoo
Company	n/a
Address	1a , Croydon, CR2 6EA

1a Target emission rate and dwelling emission	rate	
Fuel for main heating system	Electricity	
Target carbon dioxide emission rate	13.3 kgCO ₂ /m ²	
Dwelling carbon dioxide emission rate	2.8 kgCO ₂ /m ²	OK
1b Target primary energy rate and dwelling pri	mary energy	
Target primary energy	71.16 kWh _{PE} /m ²	
Dwelling primary energy	28.95 kWh _{PE} /m ²	OK
1c Target fabric energy efficiency and dwelling	fabric energy efficiency	
Target fabric energy efficiency	26.5 kWh/m ²	
Dwelling fabric energy efficiency	23.3 kWh/m ²	OK

2a Fabric U-values						
Element	Maximum permitted average U-Value [W/m²K]	Dwelling average U-Value [W/m²K]	Element with highest individual U-Value			
External walls	0.26	0.11	Walls (1) (0.12)	OK		
Party walls	0.2	0	Party Wall (1) (0)	N/A		
Curtain walls	1.6	0	N/A	N/A		
Floors	0.18	N/A	N/A	N/A		
Roofs	0.16	N/A	N/A	N/A		
Windows, doors, and roof windows	1.6	0.9	West Windows/Door (0.9)	ОК		
Rooflights	2.2	N/A	N/A	N/A		

2b Envelope elements (better than typically expected values are flagged with a subsequent (!))				
Name	Net area [m ²]	U-Value [W/m ² K]		
Exposed wall: Walls (1)	7.96	0.12 (!)		
Sheltered wall: Walls (2)	10.11	0.11 (!)		
Party wall: Party Wall (1)	61.05	0 (!)		

2c Openings (better than typically expected values are flagged with a subsequent (!))						
Name Area [m ²] Orientation Frame factor U-Value [W/m ² K]						
West Windows/Door, Glazinf	7	West	0.7	0.9 (!)		
Windows/Door						
West Windows/Door, Glazinf	6.25	West	0.7	0.9 (!)		
Windows/Door						

2d Thermal bridging (better than typically expected values are flagged with a subsequent (!))						
Building part 1 -	Main Dwelling: Thermal bridging ca	Iculated from linear thermal transm	ittances for eacl	h junction		
Main element						
External wall	E1: Steel lintel with perforated steel base plate	Government-approved scheme	0.5			
External wall	E3: Sill	Government-approved scheme	0.04			
External wall	E4: Jamb	Government-approved scheme	0.05			
External wall	E7: Party floor between dwellings	Government-approved scheme	0.07			

Main element	Junction detail	Source	Psi value [W/mK]	Drawing / reference
	(in blocks of flats)			
External wall	E16: Corner (normal)	Government-approved scheme	0.09	
External wall	E18: Party wall between dwellings	Government-approved scheme	0.06	

3 Air permeability (better than typically expected values are flagged with a subsequent (!))			
Maximum permitted air permeability at 50Pa	$8 \text{ m}^3/\text{hm}^2$		
Dwelling air permeability at 50Pa	4 m ³ /hm ² , Measured value	OK	
Air permeability test certificate reference			

4 Space heating		
Main heating system 1: Heat pump with radiators or underfloor heating - Electricity		
Efficiency	258.8%	
Emitter type	Radiators	
Flow temperature	45°C	
System type	Heat Pump	
Manufacturer	Grant Engineering (UK) Ltd	
Model	AERONA3	
Commissioning		
Secondary heating system: N/A		
Fuel	N/A	
Efficiency	N/A	
Commissioning		

5 Hot water		
Cylinder/store - type: Cylinder		
Capacity	200 litres	
Declared heat loss	1.65 kWh/day	
Primary pipework insulated	Yes	
Manufacturer		
Model		
Commissioning		
Waste water heat recovery system 1 - type: N/A		
Efficiency		
Manufacturer		
Model		

6 Controls	
Main heating 1 - type: Time and tempera	ature zone control by arrangement of plumbing and electrical services
Function	
Ecodesign class	
Manufacturer	
Model	
Water heating - type: Cylinder thermosta	at and HW separately timed
Manufacturer	
Model	

7 Lighting		
Minimum permitted light source efficacy	75 lm/W	
Lowest light source efficacy	75 lm/W	OK
External lights control	N/A	

8 Mechanical ventilation		
System type: N/A		
Maximum permitted specific fan power	N/A	
Specific fan power	N/A	N/A
Minimum permitted heat recovery	N/A	
efficiency		
Heat recovery efficiency	N/A	N/A
Manufacturer/Model		
Commissioning		

9 Local generation		
Technology type: Photovoltaic system		
Peak power	0.75 kWp	
Orientation	South	
Pitch	30°	
Overshading	None or very little	
Manufacturer		
MCS certificate		
10 Heat networks		
N/A		
11 Supporting documentary evidence		
Documentary evidence identified in 11.1	and 11.2 is needed to confirm the data values used for any	
· ·	eclarations made, and tests performed as reflected in this	
"As built" BREL Compliance Report are of	correct.	
11.1 SAP Conventions, Appendix 1 (doc	cumentary evidence) schedules the minimum	
documentary evidence required.		
11.2 Indicative photographic evidence of	f key stages during construction (guidance within Approved	
	B) that confirms the products identified in this BREL	
	dwelling, and workmanship is of sufficient quality to support	
the calculated values claimed in 2a		
12 Declarations		
12 Declarations		
a. Assessor Declaration	infirmation that the contents of this RREL Compliance Penert	
a. Assessor Declaration This declaration by the assessor is co	nfirmation that the contents of this BREL Compliance Report	
a. Assessor Declaration This declaration by the assessor is coare a true and accurate reflection bas	ed upon the design and construction information submitted for	
a. Assessor Declaration This declaration by the assessor is coare a true and accurate reflection bas this dwelling for the purpose of carrying.	ed upon the design and construction information submitted for ago out the assessment, and that the supporting documentary	
a. Assessor Declaration This declaration by the assessor is co are a true and accurate reflection bas this dwelling for the purpose of carryir evidence (identified in 11.1 and 11.2)	ed upon the design and construction information submitted for ng out the assessment, and that the supporting documentary pursuant to Part L of the Building Regulations 2010 (as	
a. Assessor Declaration This declaration by the assessor is co are a true and accurate reflection bas this dwelling for the purpose of carryir evidence (identified in 11.1 and 11.2)	ed upon the design and construction information submitted for ago out the assessment, and that the supporting documentary	
a. Assessor Declaration This declaration by the assessor is co are a true and accurate reflection bas this dwelling for the purpose of carryir evidence (identified in 11.1 and 11.2)	ed upon the design and construction information submitted for ng out the assessment, and that the supporting documentary pursuant to Part L of the Building Regulations 2010 (as	
a. Assessor Declaration This declaration by the assessor is coare a true and accurate reflection bas this dwelling for the purpose of carrying evidence (identified in 11.1 and 11.2) amended) has been reviewed in the co	ed upon the design and construction information submitted for any out the assessment, and that the supporting documentary pursuant to Part L of the Building Regulations 2010 (as ourse of preparing this BREL Compliance Report.	
a. Assessor Declaration This declaration by the assessor is co are a true and accurate reflection bas this dwelling for the purpose of carryir evidence (identified in 11.1 and 11.2)	ed upon the design and construction information submitted for ng out the assessment, and that the supporting documentary pursuant to Part L of the Building Regulations 2010 (as	
a. Assessor Declaration This declaration by the assessor is coare a true and accurate reflection bas this dwelling for the purpose of carrying evidence (identified in 11.1 and 11.2) amended) has been reviewed in the co	ed upon the design and construction information submitted for any out the assessment, and that the supporting documentary pursuant to Part L of the Building Regulations 2010 (as ourse of preparing this BREL Compliance Report.	
a. Assessor Declaration This declaration by the assessor is coare a true and accurate reflection bas this dwelling for the purpose of carrying evidence (identified in 11.1 and 11.2) amended) has been reviewed in the co	ed upon the design and construction information submitted for any out the assessment, and that the supporting documentary pursuant to Part L of the Building Regulations 2010 (as ourse of preparing this BREL Compliance Report. Assessor ID:	
a. Assessor Declaration This declaration by the assessor is coare a true and accurate reflection bas this dwelling for the purpose of carrying evidence (identified in 11.1 and 11.2) amended) has been reviewed in the co	ed upon the design and construction information submitted for any out the assessment, and that the supporting documentary pursuant to Part L of the Building Regulations 2010 (as ourse of preparing this BREL Compliance Report.	
a. Assessor Declaration This declaration by the assessor is coare a true and accurate reflection bas this dwelling for the purpose of carrying evidence (identified in 11.1 and 11.2) amended) has been reviewed in the cost	ed upon the design and construction information submitted for any out the assessment, and that the supporting documentary pursuant to Part L of the Building Regulations 2010 (as ourse of preparing this BREL Compliance Report. Assessor ID:	
a. Assessor Declaration This declaration by the assessor is coare a true and accurate reflection bas this dwelling for the purpose of carrying evidence (identified in 11.1 and 11.2) amended) has been reviewed in the co	ed upon the design and construction information submitted for any out the assessment, and that the supporting documentary pursuant to Part L of the Building Regulations 2010 (as ourse of preparing this BREL Compliance Report. Assessor ID: Date:	
a. Assessor Declaration This declaration by the assessor is coare a true and accurate reflection bas this dwelling for the purpose of carrying evidence (identified in 11.1 and 11.2) amended) has been reviewed in the cost Signed: Name: b. Client Declaration This declaration by the client is confirmation.	ed upon the design and construction information submitted for any out the assessment, and that the supporting documentary pursuant to Part L of the Building Regulations 2010 (as ourse of preparing this BREL Compliance Report. Assessor ID: Date:	
a. Assessor Declaration This declaration by the assessor is considered are a true and accurate reflection based this dwelling for the purpose of carrying evidence (identified in 11.1 and 11.2) amended) has been reviewed in the considered. Signed: Name: b. Client Declaration This declaration by the client is confirmation according to the specifications set out.	ed upon the design and construction information submitted for ag out the assessment, and that the supporting documentary pursuant to Part L of the Building Regulations 2010 (as ourse of preparing this BREL Compliance Report. Assessor ID: Date: mation that the dwelling has been constructed and completed in this BREL Compliance Report, and that photographic	
a. Assessor Declaration This declaration by the assessor is considered are a true and accurate reflection based this dwelling for the purpose of carrying evidence (identified in 11.1 and 11.2) amended) has been reviewed in the considered. Signed: Name: b. Client Declaration This declaration by the client is confirmation according to the specifications set out.	ed upon the design and construction information submitted for any out the assessment, and that the supporting documentary pursuant to Part L of the Building Regulations 2010 (as ourse of preparing this BREL Compliance Report. Assessor ID: Date:	
a. Assessor Declaration This declaration by the assessor is considered are a true and accurate reflection based this dwelling for the purpose of carrying evidence (identified in 11.1 and 11.2) amended) has been reviewed in the considered. Signed: Name: b. Client Declaration This declaration by the client is confirmation according to the specifications set out.	ed upon the design and construction information submitted for ag out the assessment, and that the supporting documentary pursuant to Part L of the Building Regulations 2010 (as ourse of preparing this BREL Compliance Report. Assessor ID: Date: mation that the dwelling has been constructed and completed in this BREL Compliance Report, and that photographic	
a. Assessor Declaration This declaration by the assessor is coare a true and accurate reflection bas this dwelling for the purpose of carrying evidence (identified in 11.1 and 11.2) amended) has been reviewed in the coarsesses. Signed: Name: b. Client Declaration This declaration by the client is confirmaccording to the specifications set out evidence of key stages, as described	ed upon the design and construction information submitted for ag out the assessment, and that the supporting documentary pursuant to Part L of the Building Regulations 2010 (as ourse of preparing this BREL Compliance Report. Assessor ID: Date: mation that the dwelling has been constructed and completed in this BREL Compliance Report, and that photographic in 11.2, has been provided to the Assessor for this dwelling.	
a. Assessor Declaration This declaration by the assessor is coare a true and accurate reflection bas this dwelling for the purpose of carrying evidence (identified in 11.1 and 11.2) amended) has been reviewed in the coare. Signed: Name: b. Client Declaration This declaration by the client is confirmaccording to the specifications set out.	ed upon the design and construction information submitted for ag out the assessment, and that the supporting documentary pursuant to Part L of the Building Regulations 2010 (as ourse of preparing this BREL Compliance Report. Assessor ID: Date: mation that the dwelling has been constructed and completed in this BREL Compliance Report, and that photographic	

Date:

Name:

Approved Document L1 2021 Edition, England assessed by Array SAP 10 program, Array

Date: Sat 16 Mar 2024 13:25:29

Project Information			
Assessed By	Giovanni Maurizi	Building Type	Flat, Semi-detached
OCDEA Registration	EES/022694	Assessment Date	2024-03-16

Dwelling Details			
Assessment Type	As built	Total Floor Area	52 m ²
Site Reference	Flat 06	Plot Reference	Flat 6 Be Lean
Address			

Client Details	
Name	Abbas Datoo
Company	n/a
Address	1a , Croydon, CR2 6EA

1a Target emission rate and dwelling emission	rate	
Fuel for main heating system	Electricity	
Target carbon dioxide emission rate	13.3 kgCO ₂ /m ²	
Dwelling carbon dioxide emission rate	4.43 kgCO ₂ /m ²	OK
1b Target primary energy rate and dwelling pri	mary energy	,
Target primary energy	71.16 kWh _{PE} /m ²	
Dwelling primary energy	47.14 kWh _{PE} /m ²	ОК
1c Target fabric energy efficiency and dwelling	g fabric energy efficiency	
Target fabric energy efficiency	26.5 kWh/m ²	
Dwelling fabric energy efficiency	23.3 kWh/m ²	ОК

2a Fabric U-values				
Element	Maximum permitted average U-Value [W/m²K]	Dwelling average U-Value [W/m²K]	Element with highest individual U-Value	
External walls	0.26	0.11	Walls (1) (0.12)	OK
Party walls	0.2	0	Party Wall (1) (0)	N/A
Curtain walls	1.6	0	N/A	N/A
Floors	0.18	N/A	N/A	N/A
Roofs	0.16	N/A	N/A	N/A
Windows, doors,	1.6	0.9	West Windows/Door (0.9)	OK
and roof windows				
Rooflights	2.2	N/A	N/A	N/A

2b Envelope elements (better than typically expected values are flagged with a subsequent (!))			
Name	Net area [m ²]	U-Value [W/m ² K]	
Exposed wall: Walls (1)	7.96	0.12 (!)	
Sheltered wall: Walls (2)	10.11	0.11 (!)	
Party wall: Party Wall (1)	61.05	0 (!)	

2c Openings (better than typically expected values are flagged with a subsequent (!))					
Name Area [m²] Orientation Frame factor U-Value [W/m²K]					
West Windows/Door, Glazinf	7	West	0.7	0.9 (!)	
Windows/Door					
West Windows/Door, Glazinf	6.25	West	0.7	0.9 (!)	
Windows/Door					

2d Thermal bridging (better than typically expected values are flagged with a subsequent (!)) Building part 1 - Main Dwelling: Thermal bridging calculated from linear thermal transmittances for each junction				
Main element Junction detail Source Psi value Drawing / [W/mK]				
External wall	E1: Steel lintel with perforated steel base plate	Government-approved scheme	0.5	
External wall	E3: Sill	Government-approved scheme	0.04	
External wall	E4: Jamb	Government-approved scheme	0.05	
External wall	E7: Party floor between dwellings	Government-approved scheme	0.07	

Main element	Junction detail	Source	Psi value [W/mK]	Drawing / reference
	(in blocks of flats)			
External wall	E16: Corner (normal)	Government-approved scheme	0.09	
External wall	E18: Party wall between dwellings	Government-approved scheme	0.06	

3 Air permeability (better than typically expected values are flagged with a subsequent (!))			
Maximum permitted air permeability at 50Pa 8 m³/hm²			
Dwelling air permeability at 50Pa 4 m³/hm², Measured value OK			
Air permeability test certificate reference			

4 Space heating					
Main heating system 1: Heat pump with	Main heating system 1: Heat pump with radiators or underfloor heating - Electricity				
Efficiency	258.8%				
Emitter type	Radiators				
Flow temperature	45°C				
System type	Heat Pump				
Manufacturer	Grant Engineering (UK) Ltd				
Model	AERONA3				
Commissioning					
Secondary heating system: N/A					
Fuel	N/A				
Efficiency	N/A				
Commissioning					

5 Hot water			
Cylinder/store - type: Cylinder			
Capacity	200 litres		
Declared heat loss	1.65 kWh/day		
Primary pipework insulated	Yes		
Manufacturer			
Model			
Commissioning			
Waste water heat recovery system 1 - type: N/A			
Efficiency			
Manufacturer			
Model			

6 Controls			
Main heating 1 - type: Time and tempera	ature zone control by arrangement of plumbing and electrical services		
Function			
Ecodesign class			
Manufacturer			
Model			
Water heating - type: Cylinder thermostat and HW separately timed			
Manufacturer			
Model			

7 Lighting			
Minimum permitted light source efficacy	75 lm/W		
Lowest light source efficacy	75 lm/W	OK	
External lights control	N/A	,	

8 Mechanical ventilation			
System type: N/A			
Maximum permitted specific fan power	N/A		
Specific fan power	N/A	N/A	
Minimum permitted heat recovery	N/A		
efficiency			
Heat recovery efficiency	N/A	N/A	
Manufacturer/Model			
Commissioning			

9 Local generation N/A

10 Heat networks N/A

11 Supporting documentary evidence Documentary evidence identified in 11.1 and 11.2 is needed to confirm the data values used for any calculations undertaken, manufacturer declarations made, and tests performed as reflected in this "As built" BREL Compliance Report are correct. 11.1 SAP Conventions, Appendix 1 (documentary evidence) schedules the minimum documentary evidence required. 11.2 Indicative photographic evidence of key stages during construction (guidance within Approved Document L, Volume 1 – Appendix B) that confirms the products identified in this BREL Compliance Report are used in this dwelling, and workmanship is of sufficient quality to support the calculated values claimed in 2a to 2d. **12 Declarations** a. Assessor Declaration This declaration by the assessor is confirmation that the contents of this BREL Compliance Report are a true and accurate reflection based upon the design and construction information submitted for this dwelling for the purpose of carrying out the assessment, and that the supporting documentary evidence (identified in 11.1 and 11.2) pursuant to Part L of the Building Regulations 2010 (as amended) has been reviewed in the course of preparing this BREL Compliance Report. Signed: Assessor ID:

b. Client Declaration

Name:

This declaration by the client is confirmation that the dwelling has been constructed and completed according to the specifications set out in this BREL Compliance Report, and that photographic evidence of key stages, as described in 11.2, has been provided to the Assessor for this dwelling.

Signed:	Organisation:
Name:	Date:

Date:

Approved Document L1 2021 Edition, England assessed by Array SAP 10 program, Array

Date: Sat 16 Mar 2024 13:25:31

Project Information				
Assessed By	Giovanni Maurizi	Building Type	Flat, Semi-detached	
OCDEA Registration	EES/022694	Assessment Date	2024-03-16	

Dwelling Details				
Assessment Type	As built	Total Floor Area	62 m ²	
Site Reference	Flat 07	Plot Reference	Flat 7 Baseline	
Address				

Client Details		
Name	Abbas Datoo	
Company	n/a	
Address	1a , Croydon, CR2 6EA	

This report covers items included within the SAP calculations. It is not a complete report of regulations compliance.

1a Target emission rate and dwelling emission	rate		
Fuel for main heating system	Electricity		
Target carbon dioxide emission rate	12.65 kgCO ₂ /m ²		
Dwelling carbon dioxide emission rate	5.35 kgCO ₂ /m ²	OK	
1b Target primary energy rate and dwelling primary energy			
Target primary energy	67.52 kWh _{PE} /m ²		
Dwelling primary energy	56.21 kWh _{PE} /m ²	OK	
1c Target fabric energy efficiency and dwelling fabric energy efficiency			
Target fabric energy efficiency	28.2 kWh/m ²		
Dwelling fabric energy efficiency	45.4 kWh/m ²	FAIL	

2a Fabric U-values				
Element	Maximum permitted average U-Value [W/m²K]	Dwelling average U-Value [W/m²K]	Element with highest individual U-Value	
External walls	0.26	0.23	Walls (1) (0.26)	OK
Party walls	0.2	0	Party Wall (1) (0)	N/A
Curtain walls	1.6	0	N/A	N/A
Floors	0.18	N/A	N/A	N/A
Roofs	0.16	N/A	N/A	N/A
Windows, doors, and roof windows	1.6	1.6	West Windows/Door (1.6)	ОК
Rooflights	2.2	N/A	N/A	N/A

2b Envelope elements (better than typically expected values are flagged with a subsequent (!))			
Name	Net area [m ²]	U-Value [W/m ² K]	
Exposed wall: Walls (1)	7.34	0.26	
Sheltered wall: Walls (2)	27.09	0.22	
Party wall: Party Wall (1)	61.05	0 (!)	

2c Openings (better than typically expected values are flagged with a subsequent (!))				
Name	Area [m ²]	Orientation	Frame factor	U-Value [W/m ² K]
West Windows/Door, Glazinf	7	West	0.7	1.6
Windows/Door				
West Windows/Door, Glazinf	6.25	West	0.7	1.6
Windows/Door				
West Windows/Door, Glazinf	6.5	West	0.7	1.6
Windows/Door				

2d Thermal bridging (better than typically expected values are flagged with a subsequent (!))
Building part 1 - Main Dwelling: SAP default y-value (0.2 W/m ² K) used for thermal bridging

3 Air permeability (better than typically expected values are flagged with a subsequent (!))			
Maximum permitted air permeability at 50Pa 8 m³/hm²			
Dwelling air permeability at 50Pa	8 m ³ /hm ² , Measured value	OK	
Air permeability test certificate reference			

4 Space heating			
Main heating system 1: Heat pump with radiators or underfloor heating - Electricity			
Efficiency	266.1%		
Emitter type	Radiators		
Flow temperature	45°C		
System type	Heat Pump		
Manufacturer	Grant Engineering (UK) Ltd		
Model	AERONA3		
Commissioning			
Secondary heating system: N/	'A		
Fuel	N/A		
Efficiency	N/A		
Commissioning			
5 Hot water			
Cylinder/store - type: Cylinder			
Capacity	200 litres		
D 1 11 (1	4.05.134/1./1		

5 Hot water			
Cylinder/store - type: Cylinder	Cylinder/store - type: Cylinder		
Capacity	200 litres		
Declared heat loss	1.65 kWh/day		
Primary pipework insulated	Yes		
Manufacturer			
Model			
Commissioning			
Waste water heat recovery system 1 - type: N/A			
Efficiency			
Manufacturer			
Model			

6 Controls		
Main heating 1 - type: Time and temperature zone control by arrangement of plumbing and electrical services		
Function		
Ecodesign class		
Manufacturer		
Model		
Water heating - type: Cylinder thermostat and HW separately timed		
Manufacturer		
Model		

7 Lighting			
Minimum permitted light source efficacy	75 lm/W		
Lowest light source efficacy	75 lm/W	OK	
External lights control	N/A		

8 Mechanical ventilation		
System type: N/A		
Maximum permitted specific fan power	N/A	
Specific fan power	N/A	N/A
Minimum permitted heat recovery	N/A	
efficiency		
Heat recovery efficiency	N/A	N/A
Manufacturer/Model		
Commissioning		·

9 Local generation N/A

10 Heat networks N/A

Supporting documentary evidence Documentary evidence identified in 11.1 and 11.2 is needed to confirm the data values used for any calculations undertaken, manufacturer declarations made, and tests performed as reflected in this "As built" BREL Compliance Report are correct. 11.1 SAP Conventions, Appendix 1 (documentary evidence) schedules the minimum documentary evidence required.

11.2 Indicative photographic evidence of key stages during construction (guidance within Approved Document L, Volume 1 – Appendix B) that confirms the products identified in this BREL Compliance Report are used in this dwelling, and workmanship is of sufficient quality to support the calculated values claimed in 2a to 2d.

the calculated values claimed in 2a to 2a.		
12 Declarations		
a. Assessor Declaration		
This declaration by the assessor is confirmation that the co	ontents of this BREL Compliance Report	
are a true and accurate reflection based upon the design a	nd construction information submitted for	
this dwelling for the purpose of carrying out the assessmer	nt, and that the supporting documentary	
evidence (identified in 11.1 and 11.2) pursuant to Part L of	•	
amended) has been reviewed in the course of preparing th		
amended) has been reviewed in the course of preparing th	13 BIXEL Compliance Report.	
Signed:	Assessor ID:	
Name:	Date:	
b. Client Declaration		
This declaration by the client is confirmation that the dwelli	ng has been constructed and completed	
according to the specifications set out in this BREL Compli	ance Report, and that photographic	
evidence of key stages, as described in 11.2, has been pro		
	The same of the sa	
Signed:	Organisation:	
Signed:	Organisation.	
Name: Date:		

Approved Document L1 2021 Edition, England assessed by Array SAP 10 program, Array

Date: Sat 16 Mar 2024 13:25:28

Project Information			
Assessed By	Giovanni Maurizi	Building Type	Flat, Semi-detached
OCDEA Registration	EES/022694	Assessment Date	2024-03-16

Dwelling Details			
Assessment Type	As built	Total Floor Area	62 m ²
Site Reference	Flat 07	Plot Reference	Flat 7 Be Green
Address			

Client Details	
Name	Abbas Datoo
Company	n/a
Address	1a , Croydon, CR2 6EA

This report covers items included within the SAP calculations. It is not a complete report of regulations compliance.

1a Target emission rate and dwelling emission	rate	
Fuel for main heating system	Electricity	
Target carbon dioxide emission rate	12.83 kgCO ₂ /m ²	
Dwelling carbon dioxide emission rate	2.93 kgCO ₂ /m ²	OK
1b Target primary energy rate and dwelling pri	mary energy	
Target primary energy	68.44 kWh _{PE} /m ²	
Dwelling primary energy	30.25 kWh _{PE} /m ²	OK
1c Target fabric energy efficiency and dwelling	fabric energy efficiency	
Target fabric energy efficiency	29.0 kWh/m ²	
Dwelling fabric energy efficiency	26.9 kWh/m ²	OK

2a Fabric U-values	•			
Element	Maximum permitted average U-Value [W/m²K]	Dwelling average U-Value [W/m²K]	Element with highest individual U-Value	
External walls	0.26	0.11	Walls (1) (0.12)	OK
Party walls	0.2	0	Party Wall (1) (0)	N/A
Curtain walls	1.6	0	N/A	N/A
Floors	0.18	N/A	N/A	N/A
Roofs	0.16	N/A	N/A	N/A
Windows, doors,	1.6	0.9	West Windows/Door (0.9)	OK
and roof windows				
Rooflights	2.2	N/A	N/A	N/A

2b Envelope elements (better than typically expected values are flagged with a subsequent (!))			
Name	Net area [m ²]	U-Value [W/m ² K]	
Exposed wall: Walls (1)	7.34	0.12 (!)	
Sheltered wall: Walls (2)	27.09	0.11 (!)	
Party wall: Party Wall (1)	61.05	0 (!)	

2c Openings (better than typically expected values are flagged with a subsequent (!))				
Name	Area [m ²]	Orientation	Frame factor	U-Value [W/m ² K]
West Windows/Door, Glazinf	7	West	0.7	0.9 (!)
Windows/Door				
West Windows/Door, Glazinf	6.25	West	0.7	0.9 (!)
Windows/Door				
West Windows/Door, Glazinf	6.5	West	0.7	0.9 (!)
Windows/Door				

	2d Thermal bridging (better than typically expected values are flagged with a subsequent (!))				
Building part 1 -	Main Dwelling: Thermal bridging ca	alculated from linear thermal transm	ittances for each	junction	
Main element Junction detail Source Psi value Drawing / [W/mK]				•	
External wall	E1: Steel lintel with perforated steel base plate	Government-approved scheme	0.5		

Main element	Junction detail	Source	Psi value [W/mK]	Drawing / reference
External wall	E3: Sill	Government-approved scheme	0.04	
External wall	E4: Jamb	Government-approved scheme	0.05	
External wall	E7: Party floor between dwellings (in blocks of flats)	Government-approved scheme	0.07	
	,			
External wall	E16: Corner (normal)	Government-approved scheme	0.09	
External wall	E18: Party wall between dwellings	Government-approved scheme	0.06	

3 Air permeability (better than typically expected values are flagged with a subsequent (!))			
Maximum permitted air permeability at 50Pa	8 m ³ /hm ²		
Dwelling air permeability at 50Pa	4 m ³ /hm ² , Measured value	OK	
Air permeability test certificate reference			

4 Space heating		
Main heating system 1: Heat pump with radiators or underfloor heating - Electricity		
Efficiency	263.8%	
Emitter type	Radiators	
Flow temperature	45°C	
System type	Heat Pump	
Manufacturer	Grant Engineering (UK) Ltd	
Model	AERONA3	
Commissioning		
Secondary heating system: N/A		
Fuel	N/A	
Efficiency	N/A	
Commissioning		

5 Hot water		
Cylinder/store - type: Cylinder		
Capacity	200 litres	
Declared heat loss	1.65 kWh/day	
Primary pipework insulated	Yes	
Manufacturer		
Model		
Commissioning		
Waste water heat recovery system 1 - type: N/A		
Efficiency		
Manufacturer		
Model		

6 Controls		
Main heating 1 - type: Time and temperature zone control by arrangement of plumbing and electrical services		
Function		
Ecodesign class		
Manufacturer		
Model		
Water heating - type: Cylinder thermosta	at and HW separately timed	
Manufacturer		
Model		

7 Lighting		
Minimum permitted light source efficacy	75 lm/W	
Lowest light source efficacy	75 lm/W	OK
External lights control	N/A	

8 Mechanical ventilation			
System type: N/A			
Maximum permitted specific fan power	N/A		
Specific fan power	N/A	N/A	
Minimum permitted heat recovery	N/A		
efficiency			
Heat recovery efficiency	N/A	N/A	
Manufacturer/Model			
Commissioning			

9 Local generation		
Technology type: Photovoltaic system		
Peak power	0.75 kWp	
Orientation	South	
Pitch	30°	
Overshading	None or very little	
Manufacturer		
MCS certificate		
10 Heat networks		
N/A		
11 Supporting documentary evidence		
Documentary evidence identified in 11.1	and 11.2 is needed to confirm the data values used for any	
· ·	eclarations made, and tests performed as reflected in this	
"As built" BREL Compliance Report are of	correct.	
11.1 SAP Conventions, Appendix 1 (doc	cumentary evidence) schedules the minimum	
documentary evidence required.		
11.2 Indicative photographic evidence of	f key stages during construction (guidance within Approved	
	B) that confirms the products identified in this BREL	
	dwelling, and workmanship is of sufficient quality to support	
the calculated values claimed in 2a		
12 Declarations		
12 Declarations		
a. Assessor Declaration	infirmation that the contents of this RREL Compliance Penert	
a. Assessor Declaration This declaration by the assessor is co	nfirmation that the contents of this BREL Compliance Report	
a. Assessor Declaration This declaration by the assessor is coare a true and accurate reflection bas	ed upon the design and construction information submitted for	
a. Assessor Declaration This declaration by the assessor is coare a true and accurate reflection bas this dwelling for the purpose of carrying.	ed upon the design and construction information submitted for ago out the assessment, and that the supporting documentary	
a. Assessor Declaration This declaration by the assessor is co are a true and accurate reflection bas this dwelling for the purpose of carryir evidence (identified in 11.1 and 11.2)	ed upon the design and construction information submitted for ng out the assessment, and that the supporting documentary pursuant to Part L of the Building Regulations 2010 (as	
a. Assessor Declaration This declaration by the assessor is co are a true and accurate reflection bas this dwelling for the purpose of carryir evidence (identified in 11.1 and 11.2)	ed upon the design and construction information submitted for ago out the assessment, and that the supporting documentary	
a. Assessor Declaration This declaration by the assessor is co are a true and accurate reflection bas this dwelling for the purpose of carryir evidence (identified in 11.1 and 11.2)	ed upon the design and construction information submitted for ng out the assessment, and that the supporting documentary pursuant to Part L of the Building Regulations 2010 (as	
a. Assessor Declaration This declaration by the assessor is coare a true and accurate reflection bas this dwelling for the purpose of carrying evidence (identified in 11.1 and 11.2) amended) has been reviewed in the co	ed upon the design and construction information submitted for any out the assessment, and that the supporting documentary pursuant to Part L of the Building Regulations 2010 (as ourse of preparing this BREL Compliance Report.	
a. Assessor Declaration This declaration by the assessor is co are a true and accurate reflection bas this dwelling for the purpose of carryir evidence (identified in 11.1 and 11.2)	ed upon the design and construction information submitted for ng out the assessment, and that the supporting documentary pursuant to Part L of the Building Regulations 2010 (as	
a. Assessor Declaration This declaration by the assessor is coare a true and accurate reflection bas this dwelling for the purpose of carrying evidence (identified in 11.1 and 11.2) amended) has been reviewed in the co	ed upon the design and construction information submitted for any out the assessment, and that the supporting documentary pursuant to Part L of the Building Regulations 2010 (as ourse of preparing this BREL Compliance Report.	
a. Assessor Declaration This declaration by the assessor is coare a true and accurate reflection bas this dwelling for the purpose of carrying evidence (identified in 11.1 and 11.2) amended) has been reviewed in the co	ed upon the design and construction information submitted for any out the assessment, and that the supporting documentary pursuant to Part L of the Building Regulations 2010 (as ourse of preparing this BREL Compliance Report. Assessor ID:	
a. Assessor Declaration This declaration by the assessor is coare a true and accurate reflection bas this dwelling for the purpose of carrying evidence (identified in 11.1 and 11.2) amended) has been reviewed in the co	ed upon the design and construction information submitted for any out the assessment, and that the supporting documentary pursuant to Part L of the Building Regulations 2010 (as ourse of preparing this BREL Compliance Report.	
a. Assessor Declaration This declaration by the assessor is coare a true and accurate reflection bas this dwelling for the purpose of carrying evidence (identified in 11.1 and 11.2) amended) has been reviewed in the cost	ed upon the design and construction information submitted for any out the assessment, and that the supporting documentary pursuant to Part L of the Building Regulations 2010 (as ourse of preparing this BREL Compliance Report. Assessor ID:	
a. Assessor Declaration This declaration by the assessor is coare a true and accurate reflection bas this dwelling for the purpose of carrying evidence (identified in 11.1 and 11.2) amended) has been reviewed in the co	ed upon the design and construction information submitted for any out the assessment, and that the supporting documentary pursuant to Part L of the Building Regulations 2010 (as ourse of preparing this BREL Compliance Report. Assessor ID: Date:	
a. Assessor Declaration This declaration by the assessor is coare a true and accurate reflection bas this dwelling for the purpose of carrying evidence (identified in 11.1 and 11.2) amended) has been reviewed in the cost Signed: Name: b. Client Declaration This declaration by the client is confirmation.	ed upon the design and construction information submitted for any out the assessment, and that the supporting documentary pursuant to Part L of the Building Regulations 2010 (as ourse of preparing this BREL Compliance Report. Assessor ID: Date:	
a. Assessor Declaration This declaration by the assessor is considered are a true and accurate reflection based this dwelling for the purpose of carrying evidence (identified in 11.1 and 11.2) amended) has been reviewed in the considered. Signed: Name: b. Client Declaration This declaration by the client is confirmation according to the specifications set out.	ed upon the design and construction information submitted for ag out the assessment, and that the supporting documentary pursuant to Part L of the Building Regulations 2010 (as ourse of preparing this BREL Compliance Report. Assessor ID: Date: mation that the dwelling has been constructed and completed in this BREL Compliance Report, and that photographic	
a. Assessor Declaration This declaration by the assessor is considered are a true and accurate reflection based this dwelling for the purpose of carrying evidence (identified in 11.1 and 11.2) amended) has been reviewed in the considered. Signed: Name: b. Client Declaration This declaration by the client is confirmation according to the specifications set out.	ed upon the design and construction information submitted for any out the assessment, and that the supporting documentary pursuant to Part L of the Building Regulations 2010 (as ourse of preparing this BREL Compliance Report. Assessor ID: Date:	
a. Assessor Declaration This declaration by the assessor is considered are a true and accurate reflection based this dwelling for the purpose of carrying evidence (identified in 11.1 and 11.2) amended) has been reviewed in the considered. Signed: Name: b. Client Declaration This declaration by the client is confirmation according to the specifications set out.	ed upon the design and construction information submitted for ag out the assessment, and that the supporting documentary pursuant to Part L of the Building Regulations 2010 (as ourse of preparing this BREL Compliance Report. Assessor ID: Date: mation that the dwelling has been constructed and completed in this BREL Compliance Report, and that photographic	
a. Assessor Declaration This declaration by the assessor is coare a true and accurate reflection bas this dwelling for the purpose of carrying evidence (identified in 11.1 and 11.2) amended) has been reviewed in the coarsesses. Signed: Name: b. Client Declaration This declaration by the client is confirmaccording to the specifications set out evidence of key stages, as described	ed upon the design and construction information submitted for ag out the assessment, and that the supporting documentary pursuant to Part L of the Building Regulations 2010 (as ourse of preparing this BREL Compliance Report. Assessor ID: Date: mation that the dwelling has been constructed and completed in this BREL Compliance Report, and that photographic in 11.2, has been provided to the Assessor for this dwelling.	
a. Assessor Declaration This declaration by the assessor is coare a true and accurate reflection bas this dwelling for the purpose of carrying evidence (identified in 11.1 and 11.2) amended) has been reviewed in the coare. Signed: Name: b. Client Declaration This declaration by the client is confirmaccording to the specifications set out.	ed upon the design and construction information submitted for ag out the assessment, and that the supporting documentary pursuant to Part L of the Building Regulations 2010 (as ourse of preparing this BREL Compliance Report. Assessor ID: Date: mation that the dwelling has been constructed and completed in this BREL Compliance Report, and that photographic	

Date:

Name:

Approved Document L1 2021 Edition, England assessed by Array SAP 10 program, Array

Date: Sat 16 Mar 2024 13:25:29

Project Information				
Assessed By	Giovanni Maurizi	Building Type	Flat, Semi-detached	
OCDEA Registration	EES/022694	Assessment Date	2024-03-16	

Dwelling Details			
Assessment Type	As built	Total Floor Area	62 m ²
Site Reference	Flat 07	Plot Reference	Flat 7 Be Lean
Address			

Client Details	
Name	Abbas Datoo
Company	n/a
Address	1a , Croydon, CR2 6EA

This report covers items included within the SAP calculations. It is not a complete report of regulations compliance.

1a Target emission rate and dwelling emission i	rate		
Fuel for main heating system	Electricity		
Target carbon dioxide emission rate	12.83 kgCO ₂ /m ²		
Dwelling carbon dioxide emission rate	4.3 kgCO ₂ /m ²	OK	
1b Target primary energy rate and dwelling primary energy			
Target primary energy	68.44 kWh _{PE} /m ²		
Dwelling primary energy	45.55 kWh _{PE} /m ²	OK	
1c Target fabric energy efficiency and dwelling fabric energy efficiency			
Target fabric energy efficiency	29.0 kWh/m²		
Dwelling fabric energy efficiency	26.9 kWh/m ²	OK	

2a Fabric U-values	•			
Element	Maximum permitted average U-Value [W/m²K]	Dwelling average U-Value [W/m²K]	Element with highest individual U-Value	
External walls	0.26	0.11	Walls (1) (0.12)	OK
Party walls	0.2	0	Party Wall (1) (0)	N/A
Curtain walls	1.6	0	N/A	N/A
Floors	0.18	N/A	N/A	N/A
Roofs	0.16	N/A	N/A	N/A
Windows, doors,	1.6	0.9	West Windows/Door (0.9)	OK
and roof windows				
Rooflights	2.2	N/A	N/A	N/A

2b Envelope elements (better than typically expected values are flagged with a subsequent (!))			
Name	Net area [m ²]	U-Value [W/m ² K]	
Exposed wall: Walls (1)	7.34	0.12 (!)	
Sheltered wall: Walls (2)	27.09	0.11 (!)	
Party wall: Party Wall (1)	61.05	0 (!)	

2c Openings (better than typically expected values are flagged with a subsequent (!))				
Name	Area [m ²]	Orientation	Frame factor	U-Value [W/m ² K]
West Windows/Door, Glazinf	7	West	0.7	0.9 (!)
Windows/Door				
West Windows/Door, Glazinf	6.25	West	0.7	0.9 (!)
Windows/Door				
West Windows/Door, Glazinf	6.5	West	0.7	0.9 (!)
Windows/Door				

	2d Thermal bridging (better than typically expected values are flagged with a subsequent (!))				
Building part 1 -	Main Dwelling: Thermal bridging ca	alculated from linear thermal transm	ittances for each	junction	
Main element					
External wall	E1: Steel lintel with perforated steel base plate	Government-approved scheme	0.5		

Main element	Junction detail	Source	Psi value [W/mK]	Drawing / reference
External wall	E3: Sill	Covernment engraved scheme	0.04	reference
External wall	E3. 3III	Government-approved scheme	0.04	
External wall	E4: Jamb	Government-approved scheme	0.05	
External wall	E7: Party floor between dwellings	Government-approved scheme	0.07	
	(in blocks of flats)			
External wall	E16: Corner (normal)	Government-approved scheme	0.09	
External wall	E18: Party wall between dwellings	Government-approved scheme	0.06	

3 Air permeability (better than typically expected values are flagged with a subsequent (!))			
Maximum permitted air permeability at 50Pa 8 m³/hm²			
Dwelling air permeability at 50Pa	4 m ³ /hm ² , Measured value	OK	
Air permeability test certificate reference			

4 Space heating			
Main heating system 1: Heat pump with	radiators or underfloor heating - Electricity		
Efficiency	263.8%		
Emitter type	Radiators		
Flow temperature	45°C		
System type	Heat Pump		
Manufacturer	Grant Engineering (UK) Ltd		
Model	AERONA3		
Commissioning			
Secondary heating system: N/A			
Fuel	N/A		
Efficiency	N/A		
Commissioning			

5 Hot water		
Cylinder/store - type: Cylinder		
Capacity	200 litres	
Declared heat loss	1.65 kWh/day	
Primary pipework insulated	Yes	
Manufacturer		
Model		
Commissioning		
Waste water heat recovery system 1 - type: N/A		
Efficiency		
Manufacturer		
Model		

6 Controls		
Main heating 1 - type: Time and tempera	ature zone control by arrangement of plumbing and electrical services	
Function		
Ecodesign class		
Manufacturer		
Model		
Water heating - type: Cylinder thermostat and HW separately timed		
Manufacturer		
Model		

7 Lighting			
Minimum permitted light source efficacy	75 lm/W		
Lowest light source efficacy	75 lm/W	OK	
External lights control	N/A		

8 Mechanical ventilation			
System type: N/A			
Maximum permitted specific fan power	N/A		
Specific fan power	N/A	N/A	
Minimum permitted heat recovery	N/A		
efficiency			
Heat recovery efficiency	N/A	N/A	
Manufacturer/Model			
Commissioning			

9 Local generation

N/A	
10 Heat networks	
N/A	
11 Supporting documentary evidence	
Documentary evidence identified in 11.1 and 11.2 is needed to confirm the data values used for any	

Documentary evidence identified in 11.1 and 11.2 is needed to confirm the data values used for any calculations undertaken, manufacturer declarations made, and tests performed as reflected in this "As built" BREL Compliance Report are correct.

- 11.1 SAP Conventions, Appendix 1 (documentary evidence) schedules the minimum documentary evidence required.
- 11.2 Indicative photographic evidence of key stages during construction (guidance within Approved Document L, Volume 1 Appendix B) that confirms the products identified in this BREL Compliance Report are used in this dwelling, and workmanship is of sufficient quality to support the calculated values claimed in 2a to 2d

the calculated values claimed in 2a to 2d.			
12 Declarations	·		
a. Assessor Declaration			
This declaration by the assessor is confirmation that the contents of this BREL Compliance Report are a true and accurate reflection based upon the design and construction information submitted for this dwelling for the purpose of carrying out the assessment, and that the supporting documentary evidence (identified in 11.1 and 11.2) pursuant to Part L of the Building Regulations 2010 (as amended) has been reviewed in the course of preparing this BREL Compliance Report.			
Signed:	Assessor ID:		
Name: Date:			
b. Client Declaration			
This declaration by the client is confirmation that the dwellin according to the specifications set out in this BREL Complievidence of key stages, as described in 11.2, has been pro-	ance Report, and that photographic		
Signed:	Organisation:		
Name:	Date:		

Approved Document L1 2021 Edition, England assessed by Array SAP 10 program, Array

Date: Sat 16 Mar 2024 13:25:31

Project Information				
Assessed By	Giovanni Maurizi	Building Type	Flat, Semi-detached	
OCDEA Registration	EES/022694	Assessment Date	2024-03-16	

Dwelling Details				
Assessment Type	As built	Total Floor Area	62 m ²	
Site Reference	Flat 08	Plot Reference	Flat 8 Baseline	
Address				

Client Details		
Name	Abbas Datoo	
Company	n/a	
Address	1a , Croydon, CR2 6EA	

This report covers items included within the SAP calculations. It is not a complete report of regulations compliance.

1a Target emission rate and dwelling emission	rate			
Fuel for main heating system	Electricity			
Target carbon dioxide emission rate	12.65 kgCO ₂ /m ²			
Dwelling carbon dioxide emission rate	5.35 kgCO ₂ /m ²	OK		
1b Target primary energy rate and dwelling primary energy				
Target primary energy	67.52 kWh _{PE} /m ²			
Dwelling primary energy	56.21 kWh _{PE} /m ²	OK		
1c Target fabric energy efficiency and dwelling fabric energy efficiency				
Target fabric energy efficiency	28.2 kWh/m ²			
Dwelling fabric energy efficiency	45.4 kWh/m ²	FAIL		

2a Fabric U-values				
Element	Maximum permitted average U-Value [W/m²K]	Dwelling average U-Value [W/m ² K]	Element with highest individual U-Value	
External walls	0.26	0.23	Walls (1) (0.26)	OK
Party walls	0.2	0	Party Wall (1) (0)	N/A
Curtain walls	1.6	0	N/A	N/A
Floors	0.18	N/A	N/A	N/A
Roofs	0.16	N/A	N/A	N/A
Windows, doors,	1.6	1.6	West Windows/Door (1.6)	OK
and roof windows				
Rooflights	2.2	N/A	N/A	N/A

2b Envelope elements (better than typically expected values are flagged with a subsequent (!))			
Name	Net area [m ²]	U-Value [W/m ² K]	
Exposed wall: Walls (1)	7.34	0.26	
Sheltered wall: Walls (2)	27.09	0.22	
Party wall: Party Wall (1)	61.05	0 (!)	

2c Openings (better than typically expected values are flagged with a subsequent (!))				
Name	Area [m ²]	Orientation	Frame factor	U-Value [W/m ² K]
West Windows/Door, Glazinf	7	West	0.7	1.6
Windows/Door				
West Windows/Door, Glazinf	6.25	West	0.7	1.6
Windows/Door				
West Windows/Door, Glazinf	6.5	West	0.7	1.6
Windows/Door				

2d Thermal bridging (better than typically expected values are flagged with a subsequent (!))
Building part 1 - Main Dwelling: SAP default y-value (0.2 W/m ² K) used for thermal bridging

3 Air permeability (better than typically expected values are flagged with a subsequent (!))			
Maximum permitted air permeability at 50Pa 8 m³/hm²			
Dwelling air permeability at 50Pa	8 m ³ /hm ² , Measured value	OK	
Air permeability test certificate reference			

4 Space heating			
Main heating system 1: Heat pump with	n radiators or underfloor heating - Electricity		
Efficiency	266.1%		
Emitter type	Radiators		
Flow temperature	45°C		
System type	Heat Pump		
Manufacturer	Grant Engineering (UK) Ltd		
Model	AERONA3		
Commissioning			
Secondary heating system: N/A			
Fuel	N/A		
Efficiency	N/A		
Commissioning			
5 Hot water			
Cylinder/store - type: Cylinder			
Capacity	200 litres		
Dealers de la set la se	4.05.134/15/35.		

5 Hot water		
Cylinder/store - type: Cylinder		
Capacity	200 litres	
Declared heat loss	1.65 kWh/day	
Primary pipework insulated	Yes	
Manufacturer		
Model		
Commissioning		
Waste water heat recovery system 1 - type: N/A		
Efficiency		
Manufacturer		
Model		

6 Controls			
Main heating 1 - type: Time and temperature zone control by arrangement of plumbing and electrical services			
Function			
Ecodesign class			
Manufacturer			
Model			
Water heating - type: Cylinder thermostat and HW separately timed			
Manufacturer			
Model			

7 Lighting			
Minimum permitted light source efficacy	75 lm/W		
Lowest light source efficacy	75 lm/W	OK	
External lights control	N/A		

8 Mechanical ventilation		
System type: N/A		
Maximum permitted specific fan power	N/A	
Specific fan power	N/A	N/A
Minimum permitted heat recovery	N/A	
efficiency		
Heat recovery efficiency	N/A	N/A
Manufacturer/Model		
Commissioning		·

9 Local generation N/A

10 Heat networks N/A

Documentary evidence Documentary evidence identified in 11.1 and 11.2 is needed to confirm the data values used for any calculations undertaken, manufacturer declarations made, and tests performed as reflected in this "As built" BREL Compliance Report are correct. 11.1 SAP Conventions, Appendix 1 (documentary evidence) schedules the minimum documentary evidence required.

11.2 Indicative photographic evidence of key stages during construction (guidance within Approved Document L, Volume 1 – Appendix B) that confirms the products identified in this BREL Compliance Report are used in this dwelling, and workmanship is of sufficient quality to support the calculated values claimed in 2a to 2d.

12 Declarations		
a. Assessor Declaration		
This declaration by the assessor is confirmation that the coare a true and accurate reflection based upon the design a	nd construction information submitted for	
this dwelling for the purpose of carrying out the assessmer evidence (identified in 11.1 and 11.2) pursuant to Part L of amended) has been reviewed in the course of preparing the	the Building Regulations 2010 (as	
amended) has been reviewed in the course of preparing th	is BREL Compliance Report.	
Signed:	Assessor ID:	
Name:	Date:	
b. Client Declaration		
This declaration by the client is confirmation that the dwelli according to the specifications set out in this BREL Compli evidence of key stages, as described in 11.2, has been pro	ance Report, and that photographic	
Signed:	Organisation:	
Name: Date:		

Approved Document L1 2021 Edition, England assessed by Array SAP 10 program, Array

Date: Sat 16 Mar 2024 13:25:28

Project Information			
Assessed By	Giovanni Maurizi	Building Type	Flat, Semi-detached
OCDEA Registration	EES/022694	Assessment Date	2024-03-16

Dwelling Details			
Assessment Type	As built	Total Floor Area	62 m ²
Site Reference	Flat 08	Plot Reference	Flat 8 Be Green
Address			

Client Details	
Name	Abbas Datoo
Company	n/a
Address	1a , Croydon, CR2 6EA

This report covers items included within the SAP calculations. It is not a complete report of regulations compliance.

1a Target emission rate and dwelling emission	rate			
Fuel for main heating system	Electricity			
Target carbon dioxide emission rate	12.83 kgCO ₂ /m ²			
Dwelling carbon dioxide emission rate	2.93 kgCO ₂ /m ²	OK		
1b Target primary energy rate and dwelling prin	nary energy			
Target primary energy	68.44 kWh _{PE} /m ²			
Dwelling primary energy	30.25 kWh _{PE} /m ²	OK		
1c Target fabric energy efficiency and dwelling fabric energy efficiency				
Target fabric energy efficiency	29.0 kWh/m ²			
Dwelling fabric energy efficiency	26.9 kWh/m ²	OK		

2a Fabric U-values				
Element	Maximum permitted average U-Value [W/m²K]	Dwelling average U-Value [W/m²K]	Element with highest individual U-Value	
External walls	0.26	0.11	Walls (1) (0.12)	OK
Party walls	0.2	0	Party Wall (1) (0)	N/A
Curtain walls	1.6	0	N/A	N/A
Floors	0.18	N/A	N/A	N/A
Roofs	0.16	N/A	N/A	N/A
Windows, doors,	1.6	0.9	West Windows/Door (0.9)	OK
and roof windows				
Rooflights	2.2	N/A	N/A	N/A

2b Envelope elements (better than typically expected values are flagged with a subsequent (!))			
Name	Net area [m ²]	U-Value [W/m ² K]	
Exposed wall: Walls (1)	7.34	0.12 (!)	
Sheltered wall: Walls (2)	27.09	0.11 (!)	
Party wall: Party Wall (1)	61.05	0 (!)	

2c Openings (better than typically expected values are flagged with a subsequent (!))				
Name	Area [m ²]	Orientation	Frame factor	U-Value [W/m ² K]
West Windows/Door, Glazinf	7	West	0.7	0.9 (!)
Windows/Door				
West Windows/Door, Glazinf	6.25	West	0.7	0.9 (!)
Windows/Door				
West Windows/Door, Glazinf	6.5	West	0.7	0.9 (!)
Windows/Door				

	2d Thermal bridging (better than typically expected values are flagged with a subsequent (!))				
Building part 1 -	Main Dwelling: Thermal bridging ca	alculated from linear thermal transm	ittances for each	junction	
Main element Junction detail Source Psi value Drawing / [W/mK]				•	
External wall	E1: Steel lintel with perforated steel base plate	Government-approved scheme	0.5		

Main element	Junction detail	Source	Psi value [W/mK]	Drawing / reference
External wall	E3: Sill	Government-approved scheme	0.04	
External wall	E4: Jamb	Government-approved scheme	0.05	
External wall	E7: Party floor between dwellings (in blocks of flats)	Government-approved scheme	0.07	
	,			
External wall	E16: Corner (normal)	Government-approved scheme	0.09	
External wall	E18: Party wall between dwellings	Government-approved scheme	0.06	

3 Air permeability (better than typically expected values are flagged with a subsequent (!))			
Maximum permitted air permeability at 50Pa	8 m ³ /hm ²		
Dwelling air permeability at 50Pa	4 m ³ /hm ² , Measured value	OK	
Air permeability test certificate reference			

4 Space heating		
Main heating system 1: Heat pump with radiators or underfloor heating - Electricity		
Efficiency	263.8%	
Emitter type	Radiators	
Flow temperature	45°C	
System type	Heat Pump	
Manufacturer	Grant Engineering (UK) Ltd	
Model	AERONA3	
Commissioning		
Secondary heating system: N/A		
Fuel	N/A	
Efficiency	N/A	
Commissioning		

5 Hot water		
Cylinder/store - type: Cylinder		
Capacity	200 litres	
Declared heat loss	1.65 kWh/day	
Primary pipework insulated	Yes	
Manufacturer		
Model		
Commissioning		
Waste water heat recovery system 1 - type: N/A		
Efficiency		
Manufacturer		
Model		

6 Controls		
Main heating 1 - type: Time and temperature zone control by arrangement of plumbing and electrical services		
Function		
Ecodesign class		
Manufacturer		
Model		
Water heating - type: Cylinder thermosta	at and HW separately timed	
Manufacturer		
Model		

7 Lighting		
Minimum permitted light source efficacy	75 lm/W	
Lowest light source efficacy	75 lm/W	OK
External lights control	N/A	

8 Mechanical ventilation			
System type: N/A			
Maximum permitted specific fan power	N/A		
Specific fan power	N/A	N/A	
Minimum permitted heat recovery	N/A		
efficiency			
Heat recovery efficiency	N/A	N/A	
Manufacturer/Model			
Commissioning			

9 Local generation		
Technology type: Photovoltaic system		
Peak power	0.75 kWp	
Orientation	South	
Pitch	30°	
Overshading	None or very little	
Manufacturer		
MCS certificate		
10 Heat networks		
N/A		
11 Supporting documentary evidence		
Documentary evidence identified in 11.1	and 11.2 is needed to confirm the data values used for any	
· ·	eclarations made, and tests performed as reflected in this	
"As built" BREL Compliance Report are of	correct.	
11.1 SAP Conventions, Appendix 1 (doc	cumentary evidence) schedules the minimum	
documentary evidence required.		
11.2 Indicative photographic evidence of	f key stages during construction (guidance within Approved	
	B) that confirms the products identified in this BREL	
	dwelling, and workmanship is of sufficient quality to support	
the calculated values claimed in 2a		
12 Declarations		
12 Declarations		
a. Assessor Declaration	infirmation that the contents of this RREL Compliance Penert	
a. Assessor Declaration This declaration by the assessor is co	nfirmation that the contents of this BREL Compliance Report	
a. Assessor Declaration This declaration by the assessor is coare a true and accurate reflection bas	ed upon the design and construction information submitted for	
a. Assessor Declaration This declaration by the assessor is coare a true and accurate reflection bas this dwelling for the purpose of carrying.	ed upon the design and construction information submitted for ago out the assessment, and that the supporting documentary	
a. Assessor Declaration This declaration by the assessor is co are a true and accurate reflection bas this dwelling for the purpose of carryir evidence (identified in 11.1 and 11.2)	ed upon the design and construction information submitted for ng out the assessment, and that the supporting documentary pursuant to Part L of the Building Regulations 2010 (as	
a. Assessor Declaration This declaration by the assessor is co are a true and accurate reflection bas this dwelling for the purpose of carryir evidence (identified in 11.1 and 11.2)	ed upon the design and construction information submitted for ago out the assessment, and that the supporting documentary	
a. Assessor Declaration This declaration by the assessor is co are a true and accurate reflection bas this dwelling for the purpose of carryir evidence (identified in 11.1 and 11.2)	ed upon the design and construction information submitted for ng out the assessment, and that the supporting documentary pursuant to Part L of the Building Regulations 2010 (as	
a. Assessor Declaration This declaration by the assessor is coare a true and accurate reflection bas this dwelling for the purpose of carrying evidence (identified in 11.1 and 11.2) amended) has been reviewed in the co	ed upon the design and construction information submitted for any out the assessment, and that the supporting documentary pursuant to Part L of the Building Regulations 2010 (as ourse of preparing this BREL Compliance Report.	
a. Assessor Declaration This declaration by the assessor is co are a true and accurate reflection bas this dwelling for the purpose of carryir evidence (identified in 11.1 and 11.2)	ed upon the design and construction information submitted for ng out the assessment, and that the supporting documentary pursuant to Part L of the Building Regulations 2010 (as	
a. Assessor Declaration This declaration by the assessor is coare a true and accurate reflection bas this dwelling for the purpose of carrying evidence (identified in 11.1 and 11.2) amended) has been reviewed in the co	ed upon the design and construction information submitted for any out the assessment, and that the supporting documentary pursuant to Part L of the Building Regulations 2010 (as ourse of preparing this BREL Compliance Report.	
a. Assessor Declaration This declaration by the assessor is coare a true and accurate reflection bas this dwelling for the purpose of carrying evidence (identified in 11.1 and 11.2) amended) has been reviewed in the co	ed upon the design and construction information submitted for any out the assessment, and that the supporting documentary pursuant to Part L of the Building Regulations 2010 (as ourse of preparing this BREL Compliance Report. Assessor ID:	
a. Assessor Declaration This declaration by the assessor is coare a true and accurate reflection bas this dwelling for the purpose of carrying evidence (identified in 11.1 and 11.2) amended) has been reviewed in the co	ed upon the design and construction information submitted for any out the assessment, and that the supporting documentary pursuant to Part L of the Building Regulations 2010 (as ourse of preparing this BREL Compliance Report.	
a. Assessor Declaration This declaration by the assessor is coare a true and accurate reflection bas this dwelling for the purpose of carrying evidence (identified in 11.1 and 11.2) amended) has been reviewed in the cost	ed upon the design and construction information submitted for any out the assessment, and that the supporting documentary pursuant to Part L of the Building Regulations 2010 (as ourse of preparing this BREL Compliance Report. Assessor ID:	
a. Assessor Declaration This declaration by the assessor is coare a true and accurate reflection bas this dwelling for the purpose of carrying evidence (identified in 11.1 and 11.2) amended) has been reviewed in the co	ed upon the design and construction information submitted for any out the assessment, and that the supporting documentary pursuant to Part L of the Building Regulations 2010 (as ourse of preparing this BREL Compliance Report. Assessor ID: Date:	
a. Assessor Declaration This declaration by the assessor is coare a true and accurate reflection bas this dwelling for the purpose of carrying evidence (identified in 11.1 and 11.2) amended) has been reviewed in the cost Signed: Name: b. Client Declaration This declaration by the client is confirmation.	ed upon the design and construction information submitted for any out the assessment, and that the supporting documentary pursuant to Part L of the Building Regulations 2010 (as ourse of preparing this BREL Compliance Report. Assessor ID: Date:	
a. Assessor Declaration This declaration by the assessor is considered are a true and accurate reflection based this dwelling for the purpose of carrying evidence (identified in 11.1 and 11.2) amended) has been reviewed in the considered. Signed: Name: b. Client Declaration This declaration by the client is confirmation according to the specifications set out.	ed upon the design and construction information submitted for ag out the assessment, and that the supporting documentary pursuant to Part L of the Building Regulations 2010 (as ourse of preparing this BREL Compliance Report. Assessor ID: Date: mation that the dwelling has been constructed and completed in this BREL Compliance Report, and that photographic	
a. Assessor Declaration This declaration by the assessor is considered are a true and accurate reflection based this dwelling for the purpose of carrying evidence (identified in 11.1 and 11.2) amended) has been reviewed in the considered. Signed: Name: b. Client Declaration This declaration by the client is confirmation according to the specifications set out.	ed upon the design and construction information submitted for any out the assessment, and that the supporting documentary pursuant to Part L of the Building Regulations 2010 (as ourse of preparing this BREL Compliance Report. Assessor ID: Date:	
a. Assessor Declaration This declaration by the assessor is considered are a true and accurate reflection based this dwelling for the purpose of carrying evidence (identified in 11.1 and 11.2) amended) has been reviewed in the considered. Signed: Name: b. Client Declaration This declaration by the client is confirmation according to the specifications set out.	ed upon the design and construction information submitted for ag out the assessment, and that the supporting documentary pursuant to Part L of the Building Regulations 2010 (as ourse of preparing this BREL Compliance Report. Assessor ID: Date: mation that the dwelling has been constructed and completed in this BREL Compliance Report, and that photographic	
a. Assessor Declaration This declaration by the assessor is coare a true and accurate reflection bas this dwelling for the purpose of carrying evidence (identified in 11.1 and 11.2) amended) has been reviewed in the coarsesses. Signed: Name: b. Client Declaration This declaration by the client is confirmaccording to the specifications set out evidence of key stages, as described	ed upon the design and construction information submitted for ag out the assessment, and that the supporting documentary pursuant to Part L of the Building Regulations 2010 (as ourse of preparing this BREL Compliance Report. Assessor ID: Date: mation that the dwelling has been constructed and completed in this BREL Compliance Report, and that photographic in 11.2, has been provided to the Assessor for this dwelling.	
a. Assessor Declaration This declaration by the assessor is coare a true and accurate reflection bas this dwelling for the purpose of carrying evidence (identified in 11.1 and 11.2) amended) has been reviewed in the coare. Signed: Name: b. Client Declaration This declaration by the client is confirmaccording to the specifications set out.	ed upon the design and construction information submitted for ag out the assessment, and that the supporting documentary pursuant to Part L of the Building Regulations 2010 (as ourse of preparing this BREL Compliance Report. Assessor ID: Date: mation that the dwelling has been constructed and completed in this BREL Compliance Report, and that photographic	

Date:

Name:

Approved Document L1 2021 Edition, England assessed by Array SAP 10 program, Array

Date: Sat 16 Mar 2024 13:25:29

Project Information				
Assessed By	Giovanni Maurizi	Building Type	Flat, Semi-detached	
OCDEA Registration	EES/022694	Assessment Date	2024-03-16	

Dwelling Details			
Assessment Type	As built	Total Floor Area	62 m ²
Site Reference	Flat 08	Plot Reference	Flat 8 Be Lean
Address			

Client Details	
Name	Abbas Datoo
Company	n/a
Address	1a , Croydon, CR2 6EA

This report covers items included within the SAP calculations. It is not a complete report of regulations compliance.

1a Target emission rate and dwelling emission	rate		
Fuel for main heating system	Electricity		
Target carbon dioxide emission rate	12.83 kgCO ₂ /m ²		
Dwelling carbon dioxide emission rate	4.3 kgCO ₂ /m ²	OK	
1b Target primary energy rate and dwelling primary energy			
Target primary energy	68.44 kWh _{PE} /m ²		
Dwelling primary energy	45.55 kWh _{PE} /m ²	OK	
1c Target fabric energy efficiency and dwelling fabric energy efficiency			
Target fabric energy efficiency	29.0 kWh/m ²		
Dwelling fabric energy efficiency	26.9 kWh/m ²	OK	

2a Fabric U-values	•			
Element	Maximum permitted average U-Value [W/m²K]	Dwelling average U-Value [W/m²K]	Element with highest individual U-Value	
External walls	0.26	0.11	Walls (1) (0.12)	OK
Party walls	0.2	0	Party Wall (1) (0)	N/A
Curtain walls	1.6	0	N/A	N/A
Floors	0.18	N/A	N/A	N/A
Roofs	0.16	N/A	N/A	N/A
Windows, doors,	1.6	0.9	West Windows/Door (0.9)	OK
and roof windows				
Rooflights	2.2	N/A	N/A	N/A

2b Envelope elements (better than typically expected values are flagged with a subsequent (!))			
Name	Net area [m ²]	U-Value [W/m ² K]	
Exposed wall: Walls (1)	7.34	0.12 (!)	
Sheltered wall: Walls (2)	27.09	0.11 (!)	
Party wall: Party Wall (1)	61.05	0 (!)	

2c Openings (better than typically expected values are flagged with a subsequent (!))				
Name	Area [m ²]	Orientation	Frame factor	U-Value [W/m ² K]
West Windows/Door, Glazinf	7	West	0.7	0.9 (!)
Windows/Door				
West Windows/Door, Glazinf	6.25	West	0.7	0.9 (!)
Windows/Door				
West Windows/Door, Glazinf	6.5	West	0.7	0.9 (!)
Windows/Door				

	2d Thermal bridging (better than typically expected values are flagged with a subsequent (!))				
Building part 1 -	Main Dwelling: Thermal bridging ca	alculated from linear thermal transm	ittances for each	junction	
Main element Junction detail Source Psi value Drawing / [W/mK]					
External wall	E1: Steel lintel with perforated steel base plate	Government-approved scheme	0.5		

Main element	Junction detail	Source	Psi value [W/mK]	Drawing / reference
External wall	E3: Sill	Covernment engraved scheme	0.04	reference
External wall	E3. 3III	Government-approved scheme	0.04	
External wall	E4: Jamb	Government-approved scheme	0.05	
External wall	E7: Party floor between dwellings	Government-approved scheme	0.07	
	(in blocks of flats)			
External wall	E16: Corner (normal)	Government-approved scheme	0.09	
External wall	E18: Party wall between dwellings	Government-approved scheme	0.06	

3 Air permeability (better than typically expected values are flagged with a subsequent (!))			
Maximum permitted air permeability at 50Pa 8 m³/hm²			
Dwelling air permeability at 50Pa	4 m ³ /hm ² , Measured value	OK	
Air permeability test certificate reference			

4 Space heating			
Main heating system 1: Heat pump with	radiators or underfloor heating - Electricity		
Efficiency	263.8%		
Emitter type	Radiators		
Flow temperature	45°C		
System type	Heat Pump		
Manufacturer	Grant Engineering (UK) Ltd		
Model	AERONA3		
Commissioning			
Secondary heating system: N/A			
Fuel	N/A		
Efficiency	N/A		
Commissioning			

5 Hot water		
Cylinder/store - type: Cylinder		
Capacity	200 litres	
Declared heat loss	1.65 kWh/day	
Primary pipework insulated	Yes	
Manufacturer		
Model		
Commissioning		
Waste water heat recovery system 1 -	type: N/A	
Efficiency		
Manufacturer		
Model		

6 Controls		
Main heating 1 - type: Time and tempera	ature zone control by arrangement of plumbing and electrical services	
Function		
Ecodesign class		
Manufacturer		
Model		
Water heating - type: Cylinder thermostat and HW separately timed		
Manufacturer		
Model		

7 Lighting			
Minimum permitted light source efficacy	75 lm/W		
Lowest light source efficacy	75 lm/W	OK	
External lights control	N/A		

8 Mechanical ventilation			
System type: N/A			
Maximum permitted specific fan power	N/A		
Specific fan power	N/A	N/A	
Minimum permitted heat recovery	N/A		
efficiency			
Heat recovery efficiency	N/A	N/A	
Manufacturer/Model			
Commissioning			

9 Local generation

N/A	
10 Heat networks	
N/A	
11 Supporting documentary evidence	
Documentary evidence identified in 11.1 and 11.2 is needed to confirm the data values used for any	

Documentary evidence identified in 11.1 and 11.2 is needed to confirm the data values used for any calculations undertaken, manufacturer declarations made, and tests performed as reflected in this "As built" BREL Compliance Report are correct.

- 11.1 SAP Conventions, Appendix 1 (documentary evidence) schedules the minimum documentary evidence required.
- 11.2 Indicative photographic evidence of key stages during construction (guidance within Approved Document L, Volume 1 Appendix B) that confirms the products identified in this BREL Compliance Report are used in this dwelling, and workmanship is of sufficient quality to support the calculated values claimed in 2a to 2d

the calculated values claimed in 2a to 2d.				
12 Declarations	·			
a. Assessor Declaration				
This declaration by the assessor is confirmation that the contents of this BREL Compliance Report are a true and accurate reflection based upon the design and construction information submitted for this dwelling for the purpose of carrying out the assessment, and that the supporting documentary evidence (identified in 11.1 and 11.2) pursuant to Part L of the Building Regulations 2010 (as amended) has been reviewed in the course of preparing this BREL Compliance Report.				
Signed:	Assessor ID:			
Name: Date:				
b. Client Declaration				
This declaration by the client is confirmation that the dwellin according to the specifications set out in this BREL Complievidence of key stages, as described in 11.2, has been pro-	ance Report, and that photographic			
Signed:	Organisation:			
Name:	Date:			

Approved Document L1 2021 Edition, England assessed by Array SAP 10 program, Array

Date: Sat 16 Mar 2024 13:25:31

Project Information				
Assessed By	Giovanni Maurizi	Building Type	Flat, Semi-detached	
OCDEA Registration	EES/022694	Assessment Date	2024-03-16	

Dwelling Details			
Assessment Type	As built	Total Floor Area	77 m ²
Site Reference	Flat 09	Plot Reference	Flat 9 Baseline
Address			•

Client Details	
Name	Abbas Datoo
Company	n/a
Address	1a , Croydon, CR2 6EA

1a Target emission rate and dwelling emission	rate		
Fuel for main heating system	Electricity		
Target carbon dioxide emission rate	12.2 kgCO ₂ /m ²		
Dwelling carbon dioxide emission rate	5.36 kgCO ₂ /m ²	OK	
1b Target primary energy rate and dwelling primary energy			
Target primary energy	64.88 kWh _{PE} /m ²		
Dwelling primary energy	55.99 kWh _{PE} /m ²	OK	
1c Target fabric energy efficiency and dwelling fabric energy efficiency			
Target fabric energy efficiency	31.1 kWh/m ²		
Dwelling fabric energy efficiency	53.0 kWh/m ²	FAIL	

2a Fabric U-values				
Element	Maximum permitted average U-Value [W/m²K]	Dwelling average U-Value [W/m²K]	Element with highest individual U-Value	
External walls	0.26	0.26	Walls (1) (0.26)	OK
Party walls	0.2	0	Party Wall (1) (0)	N/A
Curtain walls	1.6	0	N/A	N/A
Floors	0.18	N/A	N/A	N/A
Roofs	0.16	N/A	N/A	N/A
Windows, doors, and roof windows	1.6	1.6	West Windows/Door (1.6)	ОК
Rooflights	2.2	N/A	N/A	N/A

2b Envelope elements (better than typically expected values are flagged with a subsequent (!))			
Name	Net area [m ²]	U-Value [W/m ² K]	
Exposed wall: Walls (1)	39.135	0.26	
Sheltered wall: Walls (2)	3.9	0.22	
Party wall: Party Wall (1)	53.34	0 (!)	

2c Openings (better than typically expected values are flagged with a subsequent (!))				
Name	Area [m ²]	Orientation	Frame factor	U-Value [W/m ² K]
West Windows/Door, Glazinf	6.25	West	0.7	1.6
Windows/Door				
West Windows/Door, Glazinf	3.75	West	0.7	1.6
Windows/Door				
West Windows/Door, Glazinf	3.75	West	0.7	1.6
Windows/Door				
West Windows/Door, Glazinf	8.375	West	0.7	1.6
Windows/Door				
East Windows/Door, Glazinf	3.75	East	0.7	1.6
Windows/Door				
East Windows/Door, Glazinf	3.75	East	0.7	1.6
Windows/Door				

2d Thermal bridging (better than typically expected values are flagged with a subsequent (!)) Building part 1 - Main Dwelling: SAP default y-value (0.2 W/m²K) used for thermal bridging

3 Air permeability (better than typically expected values are flagged with a subsequent (!))			
Maximum permitted air permeability at 50Pa 8 m³/hm²			
Dwelling air permeability at 50Pa	8 m ³ /hm ² , Measured value	OK	
Air permeability test certificate reference			

4 Space heating		
Main heating system 1: Heat pump with	radiators or underfloor heating - Electricity	
Efficiency	263.2%	
Emitter type	Radiators	
Flow temperature	45°C	
System type	Heat Pump	
Manufacturer	Grant Engineering (UK) Ltd	
Model	AERONA3	
Commissioning		
Secondary heating system: N/A		
Fuel	N/A	
Efficiency	N/A	
Commissioning		

5 Hot water			
Cylinder/store - type: Cylinder	Cylinder/store - type: Cylinder		
Capacity	200 litres		
Declared heat loss	1.65 kWh/day		
Primary pipework insulated	Yes		
Manufacturer			
Model			
Commissioning			
Waste water heat recovery system 1 - type: N/A			
Efficiency			
Manufacturer			
Model			

6 Controls			
Main heating 1 - type: Time and tempera	Main heating 1 - type: Time and temperature zone control by arrangement of plumbing and electrical services		
Function			
Ecodesign class			
Manufacturer			
Model			
Water heating - type: Cylinder thermostat and HW separately timed			
Manufacturer			
Model			

7 Lighting		
Minimum permitted light source efficacy	75 lm/W	
Lowest light source efficacy	75 lm/W	OK
External lights control	N/A	

8 Mechanical ventilation		
System type: N/A		
Maximum permitted specific fan power	N/A	
Specific fan power	N/A	N/A
Minimum permitted heat recovery	N/A	
efficiency		
Heat recovery efficiency	N/A	N/A
Manufacturer/Model		
Commissioning		

9 Local generation
9 Local generation
N/A

10 Heat networks	
N/A	

Documentary evidence Documentary evidence identified in 11.1 and 11.2 is needed to confirm the data values used for any calculations undertaken, manufacturer declarations made, and tests performed as reflected in this "As built" BREL Compliance Report are correct. 11.1 SAP Conventions, Appendix 1 (documentary evidence) schedules the minimum documentary evidence required.

11.2 Indicative photographic evidence of key stages during construction (guidance within Approved Document L, Volume 1 – Appendix B) that confirms the products identified in this BREL Compliance Report are used in this dwelling, and workmanship is of sufficient quality to support the calculated values claimed in 2a to 2d.

12 Declarations	12 Declarations					
a. Assessor Declaration						
This declaration by the assessor is confirmation that the contents of this BREL Compliance Report are a true and accurate reflection based upon the design and construction information submitted for						
this dwelling for the purpose of carrying out the assessmer evidence (identified in 11.1 and 11.2) pursuant to Part L of amended) has been reviewed in the course of preparing the	the Building Regulations 2010 (as					
amended) has been reviewed in the course of preparing th	is BREL Compliance Report.					
Signed:	Assessor ID:					
Name:	Date:					
b. Client Declaration						
This declaration by the client is confirmation that the dwelli according to the specifications set out in this BREL Compli evidence of key stages, as described in 11.2, has been pro	ance Report, and that photographic					
Signed:	Organisation:					
Name:	Date:					

Approved Document L1 2021 Edition, England assessed by Array SAP 10 program, Array

Date: Sat 16 Mar 2024 13:25:28

Project Information						
Assessed By	Giovanni Maurizi	Building Type	Flat, Semi-detached			
OCDEA Registration	EES/022694	Assessment Date	2024-03-16			

Dwelling Details	Dwelling Details					
Assessment Type	As built	Total Floor Area	77 m ²			
Site Reference	Flat 09	Plot Reference	Flat 9 Be Green			
Address						

Client Details		
Name	Abbas Datoo	
Company	n/a	
Address	1a , Croydon, CR2 6EA	

1a Target emission rate and dwelling emission rate					
Fuel for main heating system	Electricity				
Target carbon dioxide emission rate	12.32 kgCO ₂ /m ²				
Dwelling carbon dioxide emission rate	2.93 kgCO ₂ /m ²	OK			
1b Target primary energy rate and dwelling primary energy					
Target primary energy	65.54 kWh _{PE} /m ²				
Dwelling primary energy	30.24 kWh _{PE} /m ²	OK			
1c Target fabric energy efficiency and dwelling fabric energy efficiency					
Target fabric energy efficiency	31.7 kWh/m ²	31.7 kWh/m ²			
Dwelling fabric energy efficiency	30.3 kWh/m ²	OK			

2a Fabric U-values						
Element	Maximum permitted average U-Value [W/m²K]	Dwelling average U-Value [W/m²K]	Element with highest individual U-Value			
External walls	0.26	0.12	Walls (1) (0.12)	OK		
Party walls	0.2	0	Party Wall (1) (0)	N/A		
Curtain walls	1.6	0	N/A	N/A		
Floors	0.18	N/A	N/A	N/A		
Roofs	0.16	N/A	N/A	N/A		
Windows, doors,	1.6	0.9	West Windows/Door (0.9)	ОК		
and roof windows						
Rooflights	2.2	N/A	N/A	N/A		

2b Envelope elements (better than typically expected values are flagged with a subsequent (!))			
Name	Net area [m ²]	U-Value [W/m ² K]	
Exposed wall: Walls (1)	39.135	0.12 (!)	
Sheltered wall: Walls (2)	3.9	0.11 (!)	
Party wall: Party Wall (1)	53.34	0 (!)	

2c Openings (better than typically expected values are flagged with a subsequent (!))				
Name	Area [m ²]	Orientation	Frame factor	U-Value [W/m ² K]
West Windows/Door, Glazinf	6.25	West	0.7	0.9 (!)
Windows/Door				
West Windows/Door, Glazinf	3.75	West	0.7	0.9 (!)
Windows/Door				
West Windows/Door, Glazinf	3.75	West	0.7	0.9 (!)
Windows/Door				
West Windows/Door, Glazinf	8.375	West	0.7	0.9 (!)
Windows/Door				
East Windows/Door, Glazinf	3.75	East	0.7	0.9 (!)
Windows/Door				
East Windows/Door, Glazinf	3.75	East	0.7	0.9 (!)
Windows/Door				

2d Thermal bridging (better than typically expected values are flagged with a subsequent (!)) Building part 1 - Main Dwelling: Thermal bridging calculated from linear thermal transmittances for each junction						
Main element	Junction detail	Source	Psi value [W/mK]	Drawing / reference		
External wall	E1: Steel lintel with perforated steel base plate	Government-approved scheme	0.5			
External wall	E3: Sill	Government-approved scheme	0.04			
External wall	E4: Jamb	Government-approved scheme	0.05			
External wall	E7: Party floor between dwellings (in blocks of flats)	Government-approved scheme	0.07			
External wall	E16: Corner (normal)	Government-approved scheme	0.09			
External wall	E18: Party wall between dwellings	Government-approved scheme	0.06			

3 Air permeability (better than typically expected values are flagged with a subsequent (!))				
Maximum permitted air permeability at 50Pa	8 m ³ /hm ²			
Dwelling air permeability at 50Pa	4 m ³ /hm ² , Measured value	OK		
Air permeability test certificate reference				

4 Space heating				
Main heating system 1: Heat pump with	radiators or underfloor heating - Electricity			
Efficiency	264.3%			
Emitter type	Radiators			
Flow temperature	45°C			
System type	Heat Pump			
Manufacturer	Grant Engineering (UK) Ltd			
Model	AERONA3			
Commissioning				
Secondary heating system: N/A	Secondary heating system: N/A			
Fuel	N/A			
Efficiency	N/A			
Commissioning				

5 Hot water			
Cylinder/store - type: Cylinder			
Capacity	200 litres		
Declared heat loss	1.65 kWh/day		
Primary pipework insulated	Yes		
Manufacturer			
Model			
Commissioning			
Waste water heat recovery system 1 - type: N/A			
Efficiency			
Manufacturer			
Model			

6 Controls					
Main heating 1 - type: Time and tempera	Main heating 1 - type: Time and temperature zone control by arrangement of plumbing and electrical services				
Function					
Ecodesign class					
Manufacturer					
Model					
Water heating - type: Cylinder thermostat and HW separately timed					
Manufacturer					
Model					

7 Lighting			
Minimum permitted light source efficacy	75 lm/W		
Lowest light source efficacy	75 lm/W	OK	
External lights control	N/A		

8 Mechanical ventilation					
System type: N/A					
Maximum permitted specific fan power	N/A				
Specific fan power	N/A		N/A		
Minimum permitted heat recovery	N/A				
efficiency					
Heat recovery efficiency	N/A		N/A		
Manufacturer/Model	1 1111		11-4-1		
Commissioning					
9 Local generation	(4)				
Technology type: Photovoltaic system					
Peak power	0.75 kWp				
Orientation	South				
Pitch	30°				
Overshading	None or very little				
Manufacturer					
MCS certificate					
10 Heat networks					
N/A					
11 Supporting documentary evidence					
Documentary evidence identified in 11.1	and 11.2 is needed to	o confirm the data values used for any			
calculations undertaken, manufacturer d	eclarations made, and	d tests performed as reflected in this			
"As built" BREL Compliance Report are	correct.				
11.1 SAP Conventions, Appendix 1 (doc	cumentary evidence)	schedules the minimum			
documentary evidence required.					
11.2 Indicative photographic evidence o	f key stages during co	onstruction (guidance within Approved			
Document L, Volume 1 – Appendix	B) that confirms the	products identified in this BREL			
Compliance Report are used in this dwelling, and workmanship is of sufficient quality to support					
the calculated values claimed in 2a	•	. , , , , ,			
40 De alamatiana			•		
12 Declarations					
a. Assessor Declaration	6 6 4 6				
		ontents of this BREL Compliance Report			
are a true and accurate reflection based upon the design and construction information submitted for					
this dwelling for the purpose of carrying out the assessment, and that the supporting documentary					
evidence (identified in 11.1 and 11.2) pursuant to Part L of the Building Regulations 2010 (as					
amended) has been reviewed in the o	course of preparing th	is BREL Compliance Report.			
Signed:		Assessor ID:			
Name: Date:					
b. Client Declaration					
This declaration by the client is confir	mation that the dwelli	ng has been constructed and completed			
according to the specifications set out in this BREL Compliance Report, and that photographic					
evidence of key stages, as described in 11.2, has been provided to the Assessor for this dwelling.					
Signed:		Organisation:			
Name:		Date:			

Approved Document L1 2021 Edition, England assessed by Array SAP 10 program, Array

Date: Sat 16 Mar 2024 13:25:29

Project Information					
Assessed By Giovanni Maurizi Building Type Flat, Semi-detached					
OCDEA Registration	EES/022694	Assessment Date	2024-03-16		

Dwelling Details				
Assessment Type	As built	Total Floor Area	77 m ²	
Site Reference	Flat 09	Plot Reference	Flat 9 Be Lean	
Address			•	

Client Details	
Name	Abbas Datoo
Company	n/a
Address	1a , Croydon, CR2 6EA

1a Target emission rate and dwelling emission	rate			
Fuel for main heating system	Electricity			
Target carbon dioxide emission rate	12.32 kgCO ₂ /m ²			
Dwelling carbon dioxide emission rate	4.03 kgCO ₂ /m ²	ОК		
1b Target primary energy rate and dwelling primary energy				
Target primary energy	65.54 kWh _{PE} /m ²			
Dwelling primary energy	42.59 kWh _{PE} /m ²	ОК		
1c Target fabric energy efficiency and dwelling fabric energy efficiency				
Target fabric energy efficiency	31.7 kWh/m ²			
Dwelling fabric energy efficiency	30.3 kWh/m ²	ОК		

2a Fabric U-values					
Element	Maximum permitted average U-Value [W/m²K]	Dwelling average U-Value [W/m²K]	Element with highest individual U-Value		
External walls	0.26	0.12	Walls (1) (0.12)	OK	
Party walls	0.2	0	Party Wall (1) (0)	N/A	
Curtain walls	1.6	0	N/A	N/A	
Floors	0.18	N/A	N/A	N/A	
Roofs	0.16	N/A	N/A	N/A	
Windows, doors,	1.6	0.9	West Windows/Door (0.9)	ОК	
and roof windows					
Rooflights	2.2	N/A	N/A	N/A	

2b Envelope elements (better than typically expected values are flagged with a subsequent (!))				
Name	Net area [m ²]	U-Value [W/m ² K]		
Exposed wall: Walls (1)	39.135	0.12 (!)		
Sheltered wall: Walls (2)	3.9	0.11 (!)		
Party wall: Party Wall (1)	53.34	0 (!)		

2c Openings (better than typically expected values are flagged with a subsequent (!))					
Name	Area [m ²]	Orientation	Frame factor	U-Value [W/m ² K]	
West Windows/Door, Glazinf	6.25	West	0.7	0.9 (!)	
Windows/Door					
West Windows/Door, Glazinf	3.75	West	0.7	0.9 (!)	
Windows/Door					
West Windows/Door, Glazinf	3.75	West	0.7	0.9 (!)	
Windows/Door					
West Windows/Door, Glazinf	8.375	West	0.7	0.9 (!)	
Windows/Door					
East Windows/Door, Glazinf	3.75	East	0.7	0.9 (!)	
Windows/Door					
East Windows/Door, Glazinf	3.75	East	0.7	0.9 (!)	
Windows/Door					

Main element	Junction detail	Source	Psi value [W/mK]	Drawing / reference
External wall	E1: Steel lintel with perforated steel base plate	Government-approved scheme	0.5	
External wall	E3: Sill	Government-approved scheme	0.04	
External wall	E4: Jamb	Government-approved scheme	0.05	
External wall	E7: Party floor between dwellings (in blocks of flats)	Government-approved scheme	0.07	
External wall	E16: Corner (normal)	Government-approved scheme	0.09	
External wall	E18: Party wall between dwellings	Government-approved scheme	0.06	

3 Air permeability (better than typically expected values are flagged with a subsequent (!))			
Maximum permitted air permeability at 50Pa	8 m ³ /hm ²		
Dwelling air permeability at 50Pa	4 m ³ /hm ² , Measured value	OK	
Air permeability test certificate reference			

4 Space heating		
Main heating system 1: Heat pump with radiators or underfloor heating - Electricity		
Efficiency	264.3%	
Emitter type	Radiators	
Flow temperature	45°C	
System type	Heat Pump	
Manufacturer	Grant Engineering (UK) Ltd	
Model	AERONA3	
Commissioning		
Secondary heating system: N/A		
Fuel	N/A	
Efficiency	N/A	
Commissioning		

5 Hot water		
Cylinder/store - type: Cylinder		
Capacity	200 litres	
Declared heat loss	1.65 kWh/day	
Primary pipework insulated	Yes	
Manufacturer		
Model		
Commissioning		
Waste water heat recovery system 1 - type: N/A		
Efficiency		
Manufacturer		
Model		

6 Controls			
Main heating 1 - type: Time and temperature zone control by arrangement of plumbing and electrical services			
Function			
Ecodesign class			
Manufacturer			
Model			
Water heating - type: Cylinder thermostat and HW separately timed			
Manufacturer			
Model			

7 Lighting		
Minimum permitted light source efficacy	75 lm/W	
Lowest light source efficacy	75 lm/W	OK
External lights control	N/A	

8 Mechanical ventilation				
System type: N/A				
Maximum permitted specific fan power	N/A			
Specific fan power	N/A		N/A	
Minimum permitted heat recovery	N/A		14/74	
efficiency	7 477			
Heat recovery efficiency	N/A		N/A	
Manufacturer/Model	14/71		1471	
Commissioning				
9 Local generation				
N/A				
10 Heat networks				
N/A				
11 Supporting documentary evidence				
Documentary evidence identified in 11.1				
calculations undertaken, manufacturer d		tests performed as reflected in this		
"As built" BREL Compliance Report are				
11.1 SAP Conventions, Appendix 1 (doc	cumentary evidence)	schedules the minimum		
documentary evidence required.				
11.2 Indicative photographic evidence o				
Document L, Volume 1 – Appendix				
		nanship is of sufficient quality to support		
the calculated values claimed in 2a	to 2d.			
12 Declarations				
a. Assessor Declaration				
This declaration by the assessor is co	onfirmation that the co	ontents of this BREL Compliance Report		
		nd construction information submitted for		
		nt, and that the supporting documentary		
evidence (identified in 11.1 and 11.2)				
amended) has been reviewed in the o				
	reales of propaining an	le Divide Compilation Reports		
Signed:		Assessor ID:		
Olginou.		7.6000001 12.		
Name:		Date:		
ramo.		Buto.		
b. Client Declaration				
	mation that the dwelli	ng has been constructed and completed		
according to the specifications set ou				
		ovided to the Assessor for this dwelling.		
Straction of Rey Stages, as described	11.2, Hao 500H pre	Traca to the rescoon for the awelling.	1	
Signed:		Organisation:		
3.g.13d.		- Organication.		

Date:

Name:

Approved Document L1 2021 Edition, England assessed by Array SAP 10 program, Array

Date: Sat 16 Mar 2024 13:25:31

Project Information			
Assessed By	Giovanni Maurizi	Building Type	Flat, Semi-detached
OCDEA Registration	EES/022694	Assessment Date	2024-03-16

Dwelling Details			
Assessment Type	As built	Total Floor Area	92 m ²
Site Reference	Flat 10	Plot Reference	Flat 10 Baseline
Address			

Client Details	
Name	Abbas Datoo
Company	n/a
Address	1a , Croydon, CR2 6EA

1a Target emission rate and dwelling emission	rate	
Fuel for main heating system	Electricity	
Target carbon dioxide emission rate	11.62 kgCO ₂ /m ²	
Dwelling carbon dioxide emission rate	4.95 kgCO ₂ /m ²	OK
1b Target primary energy rate and dwelling primary energy		
Target primary energy	61.64 kWh _{PE} /m ²	
Dwelling primary energy	51.71 kWh _{PE} /m ²	OK
1c Target fabric energy efficiency and dwelling fabric energy efficiency		
Target fabric energy efficiency	32.0 kWh/m ²	
Dwelling fabric energy efficiency	48.6 kWh/m ²	FAIL

2a Fabric U-values				
Element	Maximum permitted average U-Value [W/m²K]	Dwelling average U-Value [W/m²K]	Element with highest individual U-Value	
External walls	0.26	0.24	Walls (1) (0.26)	OK
Party walls	0.2	0	Party Wall (1) (0)	N/A
Curtain walls	1.6	0	N/A	N/A
Floors	0.18	N/A	N/A	N/A
Roofs	0.16	N/A	N/A	N/A
Windows, doors, and roof windows	1.6	1.6	North Windows/Door (1.6)	OK
Rooflights	2.2	N/A	N/A	N/A

2b Envelope elements (better than typically expected values are flagged with a subsequent (!))		
Name	Net area [m ²]	U-Value [W/m ² K]
Exposed wall: Walls (1)	37.02	0.26
Sheltered wall: Walls (2)	23.94	0.22
Party wall: Party Wall (1)	51.54	0 (!)

2c Openings (better than typically expected values are flagged with a subsequent (!))				
Name	Area [m ²]	Orientation	Frame factor	U-Value [W/m ² K]
North Windows/Door, Glazinf	6.25	North	0.7	1.6
Windows/Door				
North Windows/Door, Glazinf	3	North	0.7	1.6
Windows/Door				
East Windows/Door, Glazinf	5.6	East	0.7	1.6
Windows/Door				
East Windows/Door, Glazinf	5.6	East	0.7	1.6
Windows/Door				
East Windows/Door, Glazinf	2.8	East	0.7	1.6
Windows/Door				

2d Thermal bridging (better than typically expected values are flagged with a subsequent (!))
Building part 1 - Main Dwelling: SAP default y-value (0.2 W/m ² K) used for thermal bridging

3 Air permeability (better than typically expected values are flagged with a subsequent (!))		
Maximum permitted air permeability at 50Pa	8 m ³ /hm ²	
Dwelling air permeability at 50Pa	8 m ³ /hm ² , Measured value	OK
Air permeability test certificate reference		

4 Space heating		
Main heating system 1: Heat pump with	radiators or underfloor heating - Electricity	
Efficiency	261.9%	
Emitter type	Radiators	
Flow temperature	45°C	
System type	Heat Pump	
Manufacturer	Grant Engineering (UK) Ltd	
Model	AERONA3	
Commissioning		
Secondary heating system: N/A		
Fuel	N/A	
Efficiency	N/A	
Commissioning		

5 Hot water		
Cylinder/store - type: Cylinder		
Capacity	200 litres	
Declared heat loss	1.65 kWh/day	
Primary pipework insulated	Yes	
Manufacturer		
Model		
Commissioning		
Waste water heat recovery system 1 -	type: N/A	
Efficiency		
Manufacturer		
Model		

6 Controls			
Main heating 1 - type: Time and tempera	Main heating 1 - type: Time and temperature zone control by arrangement of plumbing and electrical services		
Function			
Ecodesign class			
Manufacturer			
Model			
Water heating - type: Cylinder thermosta	at and HW separately timed		
Manufacturer			
Model			

7 Lighting			
Minimum permitted light source efficacy	75 lm/W		
Lowest light source efficacy	75 lm/W	OK	
External lights control	N/A		

8 Mechanical ventilation		
System type: N/A		
Maximum permitted specific fan power	N/A	
Specific fan power	N/A	N/A
Minimum permitted heat recovery	N/A	
efficiency		
Heat recovery efficiency	N/A	N/A
Manufacturer/Model		
Commissioning		

9 Local generation N/A

10 Heat networks
N/A

11 Supporting documentary evidence Documentary evidence identified in 11.1 and 11.2 is needed to confirm the data values used for any calculations undertaken, manufacturer declarations made, and tests performed as reflected in this "As built" BREL Compliance Report are correct. 11.1 SAP Conventions, Appendix 1 (documentary evidence) schedules the minimum documentary evidence required.

11.2 Indicative photographic evidence of key stages during construction (guidance within Approved Document L, Volume 1 – Appendix B) that confirms the products identified in this BREL Compliance Report are used in this dwelling, and workmanship is of sufficient quality to support the calculated values claimed in 2a to 2d.

the calculated values claimed in 2a to 2a.		
12 Declarations		
a. Assessor Declaration		
This declaration by the assessor is confirmation that the co	ontents of this BREL Compliance Report	
are a true and accurate reflection based upon the design a	• • • •	
this dwelling for the purpose of carrying out the assessmen		
evidence (identified in 11.1 and 11.2) pursuant to Part L of	· · ·	
amended) has been reviewed in the course of preparing th	is BREL Compliance Report.	
Signed:	Assessor ID:	
olgilod.	710000001 12.	
Name:	Date:	
b. Client Declaration		
This declaration by the client is confirmation that the dwelli	ng has been constructed and completed	
according to the specifications set out in this BREL Compli	ance Report, and that photographic	
evidence of key stages, as described in 11.2, has been provided to the Assessor for this dwelling.		
evidence of key stages, as assenbed in 11.2, has been pre	what to the 7 tooosser for this awening.	
Signed:	Organisation:	
Name:	Date:	

Approved Document L1 2021 Edition, England assessed by Array SAP 10 program, Array

Date: Sat 16 Mar 2024 13:25:28

Project Information				
Assessed By	Giovanni Maurizi	Building Type	Flat, Semi-detached	
OCDEA Registration	EES/022694	Assessment Date	2024-03-16	

Dwelling Details			
Assessment Type	As built	Total Floor Area	92 m ²
Site Reference	Flat 10	Plot Reference	Flat 10 Be Green
Address			

Client Details	
Name	Abbas Datoo
Company	n/a
Address	1a , Croydon, CR2 6EA

1a Target emission rate and dwelling emission	rate			
Fuel for main heating system	Electricity			
Target carbon dioxide emission rate	11.72 kgCO ₂ /m ²			
Dwelling carbon dioxide emission rate	2.84 kgCO ₂ /m ²	OK		
1b Target primary energy rate and dwelling primary energy				
Target primary energy	62.19 kWh _{PE} /m ²			
Dwelling primary energy	29.26 kWh _{PE} /m ²	OK		
1c Target fabric energy efficiency and dwelling fabric energy efficiency				
Target fabric energy efficiency	32.5 kWh/m ²			
Dwelling fabric energy efficiency	28.4 kWh/m ²	OK		

2a Fabric U-values				
Element	Maximum permitted average U-Value [W/m²K]	Dwelling average U-Value [W/m ² K]	Element with highest individual U-Value	
External walls	0.26	0.12	Walls (1) (0.12)	OK
Party walls	0.2	0	Party Wall (1) (0)	N/A
Curtain walls	1.6	0	N/A	N/A
Floors	0.18	N/A	N/A	N/A
Roofs	0.16	N/A	N/A	N/A
Windows, doors,	1.6	0.9	North Windows/Door (0.9)	OK
and roof windows				
Rooflights	2.2	N/A	N/A	N/A

2b Envelope elements (better than typically expected values are flagged with a subsequent (!))			
Name	Net area [m ²]	U-Value [W/m ² K]	
Exposed wall: Walls (1)	37.02	0.12 (!)	
Sheltered wall: Walls (2)	23.94	0.11 (!)	
Party wall: Party Wall (1)	51.54	0 (!)	

2c Openings (better than typically expected values are flagged with a subsequent (!))					
Name	Area [m ²]	Orientation	Frame factor	U-Value [W/m ² K]	
North Windows/Door, Glazinf	6.25	North	0.7	0.9 (!)	
Windows/Door					
North Windows/Door, Glazinf	3	North	0.7	0.9 (!)	
Windows/Door					
East Windows/Door, Glazinf	5.6	East	0.7	0.9 (!)	
Windows/Door					
East Windows/Door, Glazinf	5.6	East	0.7	0.9 (!)	
Windows/Door					
East Windows/Door, Glazinf	2.8	East	0.7	0.9 (!)	
Windows/Door					

2d Thermal bridging (better than typically expected values are flagged with a subsequent (!))	
Building part 1 - Main Dwelling: Thermal bridging calculated from linear thermal transmittances for each junction	

Main element	Junction detail	Source	Psi value [W/mK]	Drawing / reference
External wall	E1: Steel lintel with perforated steel base plate	Government-approved scheme	0.5	
External wall	E3: Sill	Government-approved scheme	0.04	
External wall	E4: Jamb	Government-approved scheme	0.05	
External wall	E7: Party floor between dwellings (in blocks of flats)	Government-approved scheme	0.07	
External wall	E16: Corner (normal)	Government-approved scheme	0.09	
External wall	E18: Party wall between dwellings	Government-approved scheme	0.06	

3 Air permeability (better than typically expected values are flagged with a subsequent (!))				
Maximum permitted air permeability at 50Pa 8 m³/hm²				
Dwelling air permeability at 50Pa	4 m ³ /hm ² , Measured value	OK		
Air permeability test certificate reference				

4 Space heating			
Main heating system 1: Heat pump with	radiators or underfloor heating - Electricity		
Efficiency	266.6%		
Emitter type	Radiators		
Flow temperature	45°C		
System type	Heat Pump		
Manufacturer	Grant Engineering (UK) Ltd		
Model	AERONA3		
Commissioning			
Secondary heating system: N/A			
Fuel N/A			
Efficiency	N/A		
Commissioning			

5 Hot water			
Cylinder/store - type: Cylinder			
Capacity	200 litres		
Declared heat loss	1.65 kWh/day		
Primary pipework insulated	Yes		
Manufacturer			
Model			
Commissioning			
Waste water heat recovery system 1 - type: N/A			
Efficiency			
Manufacturer			
Model			

6 Controls				
Main heating 1 - type: Time and tempera	Main heating 1 - type: Time and temperature zone control by arrangement of plumbing and electrical services			
Function				
Ecodesign class				
Manufacturer				
Model				
Water heating - type: Cylinder thermostat and HW separately timed				
Manufacturer				
Model				

7 Lighting				
Minimum permitted light source efficacy	75 lm/W			
Lowest light source efficacy	75 lm/W	OK		
External lights control	N/A			

8 Mechanical ventilation		
System type: N/A		
Maximum permitted specific fan power	N/A	
Specific fan power	N/A	N/A
Minimum permitted heat recovery	N/A	•
efficiency		
Heat recovery efficiency	N/A	N/A
Manufacturer/Model		•
Commissioning		

9 Local generation				
Technology type: Photovoltaic system (1)				
Peak power	0.75 kWp			
Orientation	South			
Pitch	30°			
Overshading	None or very little			
Manufacturer				
MCS certificate				
10 Heat networks				
N/A				
11 Supporting documentary evidence				
Documentary evidence identified in 11.1 and 11.2 is needed to confirm the data values used for any calculations undertaken, manufacturer declarations made, and tests performed as reflected in this "As built" BREL Compliance Report are correct. 11.1 SAP Conventions, Appendix 1 (documentary evidence) schedules the minimum documentary evidence required. 11.2 Indicative photographic evidence of key stages during construction (guidance within Approved Document L, Volume 1 – Appendix B) that confirms the products identified in this BREL Compliance Report are used in this dwelling, and workmanship is of sufficient quality to support the calculated values claimed in 2a to 2d.				
12 Declarations				
a. Assessor Declaration				
are a true and accurate reflection bas this dwelling for the purpose of carryir evidence (identified in 11.1 and 11.2)	This declaration by the assessor is confirmation that the contents of this BREL Compliance Report are a true and accurate reflection based upon the design and construction information submitted for this dwelling for the purpose of carrying out the assessment, and that the supporting documentary evidence (identified in 11.1 and 11.2) pursuant to Part L of the Building Regulations 2010 (as amended) has been reviewed in the course of preparing this BREL Compliance Report.			
Signed: Assessor ID:		Assessor ID:		
Name: Date:				
b. Client Declaration				
This declaration by the client is confirmation that the dwelling has been constructed and completed according to the specifications set out in this BREL Compliance Report, and that photographic evidence of key stages, as described in 11.2, has been provided to the Assessor for this dwelling.				
Signed:	Organisation:			

Approved Document L1 2021 Edition, England assessed by Array SAP 10 program, Array

Date: Sat 16 Mar 2024 13:25:29

Project Information					
Assessed By	Giovanni Maurizi	Building Type	Flat, Semi-detached		
OCDEA Registration	EES/022694	Assessment Date	2024-03-16		

Dwelling Details				
Assessment Type	As built	Total Floor Area	92 m ²	
Site Reference	Flat 10	Plot Reference	Flat 10 Be Lean	
Address				

Client Details		
Name	Abbas Datoo	
Company	n/a	
Address	1a , Croydon, CR2 6EA	

1a Target emission rate and dwelling emission	rate			
Fuel for main heating system	Electricity			
Target carbon dioxide emission rate	11.72 kgCO ₂ /m ²			
Dwelling carbon dioxide emission rate	3.76 kgCO ₂ /m ²	ОК		
1b Target primary energy rate and dwelling primary energy				
Target primary energy	62.19 kWh _{PE} /m ²			
Dwelling primary energy	39.61 kWh _{PE} /m ²	ОК		
1c Target fabric energy efficiency and dwelling fabric energy efficiency				
Target fabric energy efficiency	32.5 kWh/m ²			
Dwelling fabric energy efficiency	28.4 kWh/m ²	ОК		

2a Fabric U-values					
Element	Maximum permitted average U-Value [W/m²K]	Dwelling average U-Value [W/m²K]	Element with highest individual U-Value		
External walls	0.26	0.12	Walls (1) (0.12)	OK	
Party walls	0.2	0	Party Wall (1) (0)	N/A	
Curtain walls	1.6	0	N/A	N/A	
Floors	0.18	N/A	N/A	N/A	
Roofs	0.16	N/A	N/A	N/A	
Windows, doors,	1.6	0.9	North Windows/Door (0.9)	OK	
and roof windows			, ,		
Rooflights	2.2	N/A	N/A	N/A	

2b Envelope elements (better than typically expected values are flagged with a subsequent (!))			
Name	Net area [m ²]	U-Value [W/m ² K]	
Exposed wall: Walls (1)	37.02	0.12 (!)	
Sheltered wall: Walls (2)	23.94	0.11 (!)	
Party wall: Party Wall (1)	51.54	0 (!)	

2c Openings (better than typically expected values are flagged with a subsequent (!))				
Name	Area [m ²]	Orientation	Frame factor	U-Value [W/m ² K]
North Windows/Door, Glazinf	6.25	North	0.7	0.9 (!)
Windows/Door				
North Windows/Door, Glazinf	3	North	0.7	0.9 (!)
Windows/Door				
East Windows/Door, Glazinf	5.6	East	0.7	0.9 (!)
Windows/Door				
East Windows/Door, Glazinf	5.6	East	0.7	0.9 (!)
Windows/Door				
East Windows/Door, Glazinf	2.8	East	0.7	0.9 (!)
Windows/Door				

2d Thermal bridging (better than typically expected values are flagged with a subsequent (!))	
Building part 1 - Main Dwelling: Thermal bridging calculated from linear thermal transmittances for each junction	

Main element	Junction detail	Source	Psi value [W/mK]	Drawing / reference
External wall	E1: Steel lintel with perforated steel base plate	Government-approved scheme	0.5	
External wall	E3: Sill	Government-approved scheme	0.04	
External wall	E4: Jamb	Government-approved scheme	0.05	
External wall	E7: Party floor between dwellings (in blocks of flats)	Government-approved scheme	0.07	
External wall	E16: Corner (normal)	Government-approved scheme	0.09	
External wall	E18: Party wall between dwellings	Government-approved scheme	0.06	

3 Air permeability (better than typically expected values are flagged with a subsequent (!))				
Maximum permitted air permeability at 50Pa 8 m³/hm²				
Dwelling air permeability at 50Pa	4 m ³ /hm ² , Measured value	OK		
Air permeability test certificate reference				

4 Space heating				
Main heating system 1: Heat pump with	Main heating system 1: Heat pump with radiators or underfloor heating - Electricity			
Efficiency	266.6%			
Emitter type	Radiators			
Flow temperature	45°C			
System type	Heat Pump			
Manufacturer	Grant Engineering (UK) Ltd			
Model	AERONA3			
Commissioning				
Secondary heating system: N/A				
Fuel	N/A			
Efficiency	N/A			
Commissioning				

5 Hot water			
Cylinder/store - type: Cylinder			
Capacity	200 litres		
Declared heat loss	1.65 kWh/day		
Primary pipework insulated	Yes		
Manufacturer			
Model			
Commissioning			
Waste water heat recovery system 1 - type: N/A			
Efficiency			
Manufacturer			
Model			

6 Controls				
Main heating 1 - type: Time and tempera	ature zone control by arrangement of plumbing and electrical services			
Function				
Ecodesign class				
Manufacturer				
Model				
Water heating - type: Cylinder thermostat and HW separately timed				
Manufacturer				
Model				

7 Lighting			
Minimum permitted light source efficacy 75 lm/W			
Lowest light source efficacy	75 lm/W	OK	
External lights control	N/A		

8 Mechanical ventilation				
System type: N/A				
Maximum permitted specific fan power N/A				
Specific fan power	N/A	N/A		
Minimum permitted heat recovery	N/A			
efficiency				
Heat recovery efficiency	N/A	N/A		
Manufacturer/Model				
Commissioning				

N/A				
10 Heat networks N/A				
11 Supporting documen	tary evidence			
Documentary evidence id calculations undertaken, r "As built" BREL Complian 11.1 SAP Conventions, A documentary eviden 11.2 Indicative photograp Document L, Volume Compliance Report	entified in 11.1 and 11.2 is needed to manufacturer declarations made, and ce Report are correct. Appendix 1 (documentary evidence) since required. Whice evidence of key stages during core 1 – Appendix B) that confirms the part of the	schedules the minimum onstruction (guidance within Approved		
12 Declarations				
a. Assessor Declarati	ion			
This declaration by the assessor is confirmation that the contents of this BREL Compliance Report are a true and accurate reflection based upon the design and construction information submitted for this dwelling for the purpose of carrying out the assessment, and that the supporting documentary evidence (identified in 11.1 and 11.2) pursuant to Part L of the Building Regulations 2010 (as amended) has been reviewed in the course of preparing this BREL Compliance Report.				
Signed:		Assessor ID:		
Name: Date:				
b. Client Declaration				
according to the specif	ications set out in this BREL Compli	ng has been constructed and completed ance Report, and that photographic divided to the Assessor for this dwelling.		
Signed:		Organisation:		

9 Local generation

Approved Document L1 2021 Edition, England assessed by Array SAP 10 program, Array

Date: Sat 16 Mar 2024 13:25:32

Project Information			
Assessed By	Giovanni Maurizi	Building Type	Flat, Semi-detached
OCDEA Registration	EES/022694	Assessment Date	2024-03-16

Dwelling Details			
Assessment Type	As built	Total Floor Area	66 m ²
Site Reference	Flat 11	Plot Reference	Flat 11 Baseline
Address		·	•

Client Details	
Name	Abbas Datoo
Company	n/a
Address	1a , Croydon, CR2 6EA

1a Target emission rate and dwelling emission	rate	
Fuel for main heating system	Electricity	
Target carbon dioxide emission rate	12.4 kgCO ₂ /m ²	
Dwelling carbon dioxide emission rate	5.11 kgCO ₂ /m ²	OK
1b Target primary energy rate and dwelling primary energy		
Target primary energy	66.09 kWh _{PE} /m ²	
Dwelling primary energy	53.69 kWh _{PE} /m ²	OK
1c Target fabric energy efficiency and dwelling fabric energy efficiency		
Target fabric energy efficiency	28.3 kWh/m ²	
Dwelling fabric energy efficiency	42.7 kWh/m ²	FAIL

2a Fabric U-values				
Element	Maximum permitted average U-Value [W/m²K]	Dwelling average U-Value [W/m ² K]	Element with highest individual U-Value	
External walls	0.26	0.22	Walls (1) (0.26)	OK
Party walls	0.2	0	Party Wall (1) (0)	N/A
Curtain walls	1.6	0	N/A	N/A
Floors	0.18	N/A	N/A	N/A
Roofs	0.16	N/A	N/A	N/A
Windows, doors,	1.6	1.6	East Windows/Door (1.6)	OK
and roof windows				
Rooflights	2.2	N/A	N/A	N/A

2b Envelope elements (better than typically expected values are flagged with a subsequent (!))		
Name	Net area [m ²]	U-Value [W/m ² K]
Exposed wall: Walls (1)	20.486	0.26
Sheltered wall: Walls (2)	3.96	0.22
Sheltered wall: Walls (3)	11.16	0.16
Party wall: Party Wall (1)	56.91	0 (!)

2c Openings (better than typically expected values are flagged with a subsequent (!))				
Name	Area [m ²]	Orientation	Frame factor	U-Value [W/m ² K]
East Windows/Door, Glazinf	5.432	East	0.7	1.6
Windows/Door				
East Windows/Door, Glazinf	5.432	East	0.7	1.6
Windows/Door				
East Windows/Door, Glazinf	2.91	East	0.7	1.6
Windows/Door				
NorthWindows/Door, Glazinf	2.91	North	0.7	1.6
Windows/Door				

2d Thermal bridging (better than typically expected values are flagged with a subsequent (!))
Building part 1 - Main Dwelling: SAP default y-value (0.2 W/m ² K) used for thermal bridging

3 Air permeability (better than typically expected values are flagged with a subsequent (!))		
Maximum permitted air permeability at 50Pa	8 m ³ /hm ²	
Dwelling air permeability at 50Pa	8 m ³ /hm ² , Measured value	OK
Air permeability test certificate reference		

4 Space heating		
Main heating system 1: Heat pump with	radiators or underfloor heating - Electricity	
Efficiency	264.9%	
Emitter type	Radiators	
Flow temperature	45°C	
System type	Heat Pump	
Manufacturer	Grant Engineering (UK) Ltd	
Model	AERONA3	
Commissioning		
Secondary heating system: N/A		
Fuel	N/A	
Efficiency	N/A	
Commissioning		

5 Hot water		
Cylinder/store - type: Cylinder		
Capacity	200 litres	
Declared heat loss	1.65 kWh/day	
Primary pipework insulated	Yes	
Manufacturer		
Model		
Commissioning		
Waste water heat recovery system 1 - type: N/A		
Efficiency		
Manufacturer		
Model		

6 Controls	
Main heating 1 - type: Time and tempera	ature zone control by arrangement of plumbing and electrical services
Function	
Ecodesign class	
Manufacturer	
Model	
Water heating - type: Cylinder thermosta	at and HW separately timed
Manufacturer	
Model	

7 Lighting		
Minimum permitted light source efficacy	75 lm/W	
Lowest light source efficacy	75 lm/W	OK
External lights control	N/A	

8 Mechanical ventilation		
System type: N/A		
Maximum permitted specific fan power	N/A	
Specific fan power	N/A	N/A
Minimum permitted heat recovery	N/A	
efficiency		
Heat recovery efficiency	N/A	N/A
Manufacturer/Model		
Commissioning		

9 Local generation N/A

10 Heat networks	
N/A	1

11 Supporting documentary evidence Documentary evidence identified in 11.1 and 11.2 is needed to confirm the data values used for any calculations undertaken, manufacturer declarations made, and tests performed as reflected in this "As built" BREL Compliance Report are correct. 11.1 SAP Conventions, Appendix 1 (documentary evidence) schedules the minimum documentary evidence required.

11.2 Indicative photographic evidence of key stages during construction (guidance within Approved Document L, Volume 1 – Appendix B) that confirms the products identified in this BREL Compliance Report are used in this dwelling, and workmanship is of sufficient quality to support the calculated values claimed in 2a to 2d.

the calculated values claimed in 2a to 2a.	
12 Declarations	
a. Assessor Declaration	
This declaration by the assessor is confirmation that the co	ontents of this BREL Compliance Report
are a true and accurate reflection based upon the design a	• • • •
this dwelling for the purpose of carrying out the assessmen	
evidence (identified in 11.1 and 11.2) pursuant to Part L of	· · ·
amended) has been reviewed in the course of preparing th	is BREL Compliance Report.
Signed:	Assessor ID:
olgilod.	710000001 12.
Name:	Date:
b. Client Declaration	
This declaration by the client is confirmation that the dwelli	ng has been constructed and completed
according to the specifications set out in this BREL Compli	ance Report, and that photographic
evidence of key stages, as described in 11.2, has been pro	
evidence of key stages, as assenbed in 11.2, has been pre	what to the 7 tooosser for this awening.
Signed:	Organisation:
Name:	Date:

Approved Document L1 2021 Edition, England assessed by Array SAP 10 program, Array

Date: Sat 16 Mar 2024 13:25:32

Project Information			
Assessed By	Giovanni Maurizi	Building Type	Flat, Semi-detached
OCDEA Registration	EES/022694	Assessment Date	2024-03-16

Dwelling Details			
Assessment Type	As built	Total Floor Area	66 m ²
Site Reference	Flat 11	Plot Reference	Flat 11 Be Green
Address			

Client Details	
Name	Abbas Datoo
Company	n/a
Address	1a , Croydon, CR2 6EA

1a Target emission rate and dwelling emission	rate	
Fuel for main heating system	Electricity	
Target carbon dioxide emission rate	12.67 kgCO ₂ /m ²	
Dwelling carbon dioxide emission rate	2.88 kgCO ₂ /m ²	ОК
1b Target primary energy rate and dwelling pri	mary energy	,
Target primary energy	67.53 kWh _{PE} /m ²	
Dwelling primary energy	29.74 kWh _{PE} /m ²	ОК
1c Target fabric energy efficiency and dwelling	g fabric energy efficiency	
Target fabric energy efficiency	29.5 kWh/m ²	
Dwelling fabric energy efficiency	26.0 kWh/m ²	ОК

2a Fabric U-values	;			
Element	Maximum permitted average U-Value [W/m²K]	Dwelling average U-Value [W/m²K]	Element with highest individual U-Value	
External walls	0.26	0.11	Walls (1) (0.12)	OK
Party walls	0.2	0	Party Wall (1) (0)	N/A
Curtain walls	1.6	0	N/A	N/A
Floors	0.18	N/A	N/A	N/A
Roofs	0.16	N/A	N/A	N/A
Windows, doors, and roof windows	1.6	0.9	East Windows/Door (0.9)	OK
Rooflights	2.2	N/A	N/A	N/A

2b Envelope elements (better than typically expected values are flagged with a subsequent (!))			
Name	Net area [m ²]	U-Value [W/m ² K]	
Exposed wall: Walls (1)	20.486	0.12 (!)	
Sheltered wall: Walls (2)	3.96	0.11 (!)	
Sheltered wall: Walls (3)	11.16	0.09 (!)	
Party wall: Party Wall (1)	56.91	0 (!)	

Name	Area [m ²]	Orientation	Frame factor	U-Value [W/m ² K]
East Windows/Door, Glazinf	5.432	East	0.7	0.9 (!)
Windows/Door				
East Windows/Door, Glazinf	5.432	East	0.7	0.9 (!)
Windows/Door				
East Windows/Door, Glazinf	2.91	East	0.7	0.9 (!)
Windows/Door				
NorthWindows/Door, Glazinf	2.91	North	0.7	0.9 (!)
Windows/Door				

2d Thermal bridging (better than typically expected values are flagged with a subsequent (!))
Building part 1 - Main Dwelling: Thermal bridging calculated from linear thermal transmittances for each junction

Main element	Junction detail	Source	Psi value [W/mK]	Drawing / reference
External wall	E1: Steel lintel with perforated steel base plate	Government-approved scheme	0.5	
External wall	E3: Sill	Government-approved scheme	0.04	
External wall	E4: Jamb	Government-approved scheme	0.05	
External wall	E7: Party floor between dwellings (in blocks of flats)	Government-approved scheme	0.07	
External wall	E16: Corner (normal)	Government-approved scheme	0.09	
External wall	E18: Party wall between dwellings	Government-approved scheme	0.06	

3 Air permeability (better than typically expected values are flagged with a subsequent (!))				
Maximum permitted air permeability at 50Pa 8 m³/hm²				
Dwelling air permeability at 50Pa	4 m ³ /hm ² , Measured value	OK		
Air permeability test certificate reference				

4 Space heating			
Main heating system 1: Heat pump with	radiators or underfloor heating - Electricity		
Efficiency	263.8%		
Emitter type	Radiators		
Flow temperature	45°C		
System type	Heat Pump		
Manufacturer	Grant Engineering (UK) Ltd		
Model	AERONA3		
Commissioning			
Secondary heating system: N/A			
Fuel N/A			
fficiency N/A			
Commissioning			

5 Hot water			
Cylinder/store - type: Cylinder			
Capacity	200 litres		
Declared heat loss	1.65 kWh/day		
Primary pipework insulated	Yes		
Manufacturer			
Model			
Commissioning			
Waste water heat recovery system 1 - type: N/A			
Efficiency			
Manufacturer			
Model			

6 Controls			
Main heating 1 - type: Time and temperature zone control by arrangement of plumbing and electrical services			
Function			
Ecodesign class	esign class		
Manufacturer			
Model			
Water heating - type: Cylinder thermostat and HW separately timed			
Manufacturer			
Model			

7 Lighting				
Minimum permitted light source efficacy 75 lm/W				
Lowest light source efficacy	75 lm/W	OK		
External lights control	N/A			

8 Mechanical ventilation				
System type: N/A				
Maximum permitted specific fan power N/A				
Specific fan power	N/A	N/A		
Minimum permitted heat recovery	N/A			
efficiency				
Heat recovery efficiency	N/A	N/A		
Manufacturer/Model				
Commissioning				

9 Local generation					
Technology type: Photovoltaic system (1)					
Peak power	0.75 kWp				
Orientation	South				
Pitch	30°				
Overshading	None or very little				
Manufacturer					
MCS certificate					
10 Heat networks					
N/A					
11 Supporting documentary evidence					
Documentary evidence identified in 11.1 and 11.2 is needed to confirm the data values used for any calculations undertaken, manufacturer declarations made, and tests performed as reflected in this "As built" BREL Compliance Report are correct. 11.1 SAP Conventions, Appendix 1 (documentary evidence) schedules the minimum documentary evidence required. 11.2 Indicative photographic evidence of key stages during construction (guidance within Approved Document L, Volume 1 – Appendix B) that confirms the products identified in this BREL Compliance Report are used in this dwelling, and workmanship is of sufficient quality to support the calculated values claimed in 2a to 2d.					
12 Declarations	12 Declarations				
a. Assessor Declaration					
are a true and accurate reflection bas this dwelling for the purpose of carryir evidence (identified in 11.1 and 11.2)	This declaration by the assessor is confirmation that the contents of this BREL Compliance Report are a true and accurate reflection based upon the design and construction information submitted for this dwelling for the purpose of carrying out the assessment, and that the supporting documentary evidence (identified in 11.1 and 11.2) pursuant to Part L of the Building Regulations 2010 (as amended) has been reviewed in the course of preparing this BREL Compliance Report.				
Signed: Assessor ID:		Assessor ID:			
Name: Date:					
b. Client Declaration					
This declaration by the client is confirmation that the dwelling has been constructed and completed according to the specifications set out in this BREL Compliance Report, and that photographic evidence of key stages, as described in 11.2, has been provided to the Assessor for this dwelling.					
Signed:	ed: Organisation:				

Approved Document L1 2021 Edition, England assessed by Array SAP 10 program, Array

Date: Sat 16 Mar 2024 13:25:32

Project Information					
Assessed By	Giovanni Maurizi	Building Type	Flat, Semi-detached		
OCDEA Registration	EES/022694	Assessment Date	2024-03-16		

Dwelling Details				
Assessment Type	As built	Total Floor Area	66 m ²	
Site Reference	Flat 11	Plot Reference	Flat 11 Be Lean	
Address		·		

Client Details	
Name	Abbas Datoo
Company	n/a
Address	1a , Croydon, CR2 6EA

1a Target emission rate and dwelling emission	rate			
Fuel for main heating system	Electricity	Electricity		
Target carbon dioxide emission rate	12.64 kgCO ₂ /m ²			
Dwelling carbon dioxide emission rate	4.16 kgCO ₂ /m ²	OK		
1b Target primary energy rate and dwelling primary energy				
Target primary energy	67.39 kWh _{PE} /m ²			
Dwelling primary energy	44.07 kWh _{PE} /m ²	OK		
1c Target fabric energy efficiency and dwelling	fabric energy efficiency			
Target fabric energy efficiency 29.4 kWh/m ²				
Dwelling fabric energy efficiency	25.9 kWh/m ²	OK		

2a Fabric U-values					
Element	Maximum permitted average U-Value [W/m²K]	Dwelling average U-Value [W/m²K]	Element with highest individual U-Value		
External walls	0.26	0.11	Walls (1) (0.12)	OK	
Party walls	0.2	0	Party Wall (1) (0)	N/A	
Curtain walls	1.6	0	N/A	N/A	
Floors	0.18	N/A	N/A	N/A	
Roofs	0.16	N/A	N/A	N/A	
Windows, doors,	1.6	0.9	East Windows/Door (0.9)	ОК	
and roof windows					
Rooflights	2.2	N/A	N/A	N/A	

2b Envelope elements (better than typically expected values are flagged with a subsequent (!))			
Name	Net area [m ²]	U-Value [W/m ² K]	
Exposed wall: Walls (1)	20.486	0.12 (!)	
Sheltered wall: Walls (2)	3.96	0.11 (!)	
Sheltered wall: Walls (3)	11.16	0.09 (!)	
Party wall: Party Wall (1)	56.91	0 (!)	

2c Openings (better than typically expected values are flagged with a subsequent (!))				
Name	Area [m ²]	Orientation	Frame factor	U-Value [W/m ² K]
East Windows/Door, Glazinf	5.432	East	0.7	0.9 (!)
Windows/Door				
East Windows/Door, Glazinf	5.432	East	0.7	0.9 (!)
Windows/Door				
East Windows/Door, Glazinf	2.91	East	0.7	0.9 (!)
Windows/Door				
NorthWindows/Door, Glazinf	2.91	North	0.7	0.9 (!)
Windows/Door				

2d Thermal bridging (better than typically expected values are flagged with a subsequent (!))			
Building part 1 - Main Dwelling: Thermal bridging calculated from linear thermal transmittances for each junction			

Main element	Junction detail	Source	Psi value [W/mK]	Drawing / reference
External wall	E1: Steel lintel with perforated steel base plate	Government-approved scheme	0.5	
External wall	E3: Sill	Government-approved scheme	0.04	
External wall	E4: Jamb	Government-approved scheme	0.05	
External wall	E7: Party floor between dwellings (in blocks of flats)	Government-approved scheme	0.07	
External wall	E16: Corner (normal)	Government-approved scheme	0.09	
External wall	E18: Party wall between dwellings	Government-approved scheme	0.06	

3 Air permeability (better than typically expected values are flagged with a subsequent (!))				
Maximum permitted air permeability at 50Pa 8 m³/hm²				
Dwelling air permeability at 50Pa	4 m ³ /hm ² , Measured value	OK		
Air permeability test certificate reference				

4 Space heating				
Main heating system 1: Heat pump with	Main heating system 1: Heat pump with radiators or underfloor heating - Electricity			
Efficiency	263.8%			
Emitter type	Radiators			
Flow temperature	45°C			
System type	Heat Pump			
Manufacturer	Grant Engineering (UK) Ltd			
Model	AERONA3			
Commissioning				
Secondary heating system: N/A	Secondary heating system: N/A			
Fuel	N/A			
Efficiency	N/A			
Commissioning				

5 Hot water			
Cylinder/store - type: Cylinder			
Capacity	200 litres		
Declared heat loss	1.65 kWh/day		
Primary pipework insulated	Yes		
Manufacturer			
Model			
Commissioning			
Waste water heat recovery system 1 - type: N/A			
Efficiency			
Manufacturer			
Model			

6 Controls				
Main heating 1 - type: Time and tempera	Main heating 1 - type: Time and temperature zone control by arrangement of plumbing and electrical services			
Function				
Ecodesign class				
Manufacturer				
Model				
Water heating - type: Cylinder thermostat and HW separately timed				
Manufacturer				
Model				

7 Lighting		
Minimum permitted light source efficacy	75 lm/W	
Lowest light source efficacy	75 lm/W	OK
External lights control	N/A	

8 Mechanical ventilation				
System type: N/A				
Maximum permitted specific fan power	N/A			
Specific fan power	N/A	N/A		
Minimum permitted heat recovery	N/A			
efficiency				
Heat recovery efficiency	N/A	N/A		
Manufacturer/Model				
Commissioning				

N/A				
10 Heat networks N/A				
11 Supporting documen	tary evidence			
Documentary evidence id calculations undertaken, r "As built" BREL Complian 11.1 SAP Conventions, A documentary eviden 11.2 Indicative photograp Document L, Volume Compliance Report	entified in 11.1 and 11.2 is needed to manufacturer declarations made, and ce Report are correct. Appendix 1 (documentary evidence) since required. Whice evidence of key stages during core 1 – Appendix B) that confirms the part of the	schedules the minimum onstruction (guidance within Approved		
12 Declarations				
a. Assessor Declarati	ion			
This declaration by the assessor is confirmation that the contents of this BREL Compliance Report are a true and accurate reflection based upon the design and construction information submitted for this dwelling for the purpose of carrying out the assessment, and that the supporting documentary evidence (identified in 11.1 and 11.2) pursuant to Part L of the Building Regulations 2010 (as amended) has been reviewed in the course of preparing this BREL Compliance Report.				
Signed:		Assessor ID:		
Name: Date:				
b. Client Declaration				
according to the specif	ications set out in this BREL Compli	ng has been constructed and completed ance Report, and that photographic divided to the Assessor for this dwelling.		
Signed:		Organisation:		

9 Local generation

Approved Document L1 2021 Edition, England assessed by Array SAP 10 program, Array

Date: Sat 16 Mar 2024 13:25:33

Project Information			
Assessed By	Giovanni Maurizi	Building Type	Flat, Semi-detached
OCDEA Registration	EES/022694	Assessment Date	2024-03-16

Dwelling Details			
Assessment Type	As built	Total Floor Area	63 m ²
Site Reference	Flat 12	Plot Reference	Flat 12 Baseline
Address			

Client Details	
Name	Abbas Datoo
Company	n/a
Address	1a , Croydon, CR2 6EA

This report covers items included within the SAP calculations. It is not a complete report of regulations compliance.

1a Target emission rate and dwelling emission	rate	
Fuel for main heating system	Electricity	
Target carbon dioxide emission rate	11.44 kgCO ₂ /m ²	
Dwelling carbon dioxide emission rate	4.63 kgCO ₂ /m ²	ОК
1b Target primary energy rate and dwelling primary energy		
Target primary energy	61.12 kWh _{PE} /m ²	
Dwelling primary energy	48.93 kWh _{PE} /m ²	ОК
1c Target fabric energy efficiency and dwelling fabric energy efficiency		
Target fabric energy efficiency	21.1 kWh/m ²	
Dwelling fabric energy efficiency	31.6 kWh/m ²	FAIL

2a Fabric U-values				
Element	Maximum permitted average U-Value [W/m²K]	Dwelling average U-Value [W/m²K]	Element with highest individual U-Value	
External walls	0.26	0.25	Walls (1) (0.26)	OK
Party walls	0.2	0	Party Wall (1) (0)	N/A
Curtain walls	1.6	0	N/A	N/A
Floors	0.18	N/A	N/A	N/A
Roofs	0.16	N/A	N/A	N/A
Windows, doors,	1.6	1.6	East Windows/Door (1.6)	ОК
and roof windows				
Rooflights	2.2	N/A	N/A	N/A

2b Envelope elements (better than typically expected values are flagged with a subsequent (!))		
Name	Net area [m ²]	U-Value [W/m ² K]
Exposed wall: Walls (1)	16.888	0.26
Sheltered wall: Walls (2)	3.96	0.22
Party wall: Party Wall (1)	53.37	0 (!)

2c Openings (better than typically expected values are flagged with a subsequent (!))				
Name	Area [m ²]	Orientation	Frame factor	U-Value [W/m ² K]
East Windows/Door, Glazinf	2.91	East	0.7	1.6
Windows/Door				
NorthWindows/Door, Glazinf	5.432	North	0.7	1.6
Windows/Door				

2d -	Thermal bridging (better than typically expected values are flagged with a subsequent (!))
Buil	Iding part 1 - Main Dwelling : SAP default y-value (0.2 W/m ² K) used for thermal bridging

3 Air permeability (better than typically expected values are flagged with a subsequent (!))		
Maximum permitted air permeability at 50Pa 8 m³/hm²		
Dwelling air permeability at 50Pa	8 m ³ /hm ² , Measured value	OK
Air permeability test certificate reference		

Date generated: 2024-03-16 13:25:33

4 Space heating			
Main heating system 1: Heat	Main heating system 1: Heat pump with radiators or underfloor heating - Electricity		
Efficiency	263.5%		
Emitter type	Radiators		
Flow temperature	45°C		
System type	Heat Pump		
Manufacturer	Grant Engineering (UK) Ltd		
Model	AERONA3		
Commissioning			
Secondary heating system: N/A			
Fuel	N/A		
Efficiency	N/A		
Commissioning			
5 Hot water			
Cylinder/store - type: Cylinder			

5 Hot water		
Cylinder/store - type: Cylinder		
Capacity	200 litres	
Declared heat loss	1.65 kWh/day	
Primary pipework insulated	Yes	
Manufacturer		
Model		
Commissioning		
Waste water heat recovery system 1 - type: N/A		
Efficiency		
Manufacturer		
Model		

6 Controls		
Main heating 1 - type: Time and temperature zone control by arrangement of plumbing and electrical services		
Function		
Ecodesign class		
Manufacturer		
Model		
Water heating - type: Cylinder thermostat and HW separately timed		
Manufacturer		
Model		

7 Lighting				
Minimum permitted light source efficacy	75 lm/W			
Lowest light source efficacy	75 lm/W	OK		
External lights control	N/A			

8 Mechanical ventilation				
System type: N/A				
Maximum permitted specific fan power	N/A			
Specific fan power	N/A	N/A		
Minimum permitted heat recovery	N/A			
efficiency				
Heat recovery efficiency	N/A	N/A		
Manufacturer/Model				
Commissioning				

9 Local generation N/A

10 Heat networks N/A

Supporting documentary evidence Documentary evidence identified in 11.1 and 11.2 is needed to confirm the data values used for any calculations undertaken, manufacturer declarations made, and tests performed as reflected in this "As built" BREL Compliance Report are correct. 11.1 SAP Conventions, Appendix 1 (documentary evidence) schedules the minimum documentary evidence required.

11.2 Indicative photographic evidence of key stages during construction (guidance within Approved Document L, Volume 1 – Appendix B) that confirms the products identified in this BREL Compliance Report are used in this dwelling, and workmanship is of sufficient quality to support the calculated values claimed in 2a to 2d.

12 Declarations				
a. Assessor Declaration				
This declaration by the assessor is confirmation that the contents of this BREL Compliance Report are a true and accurate reflection based upon the design and construction information submitted for				
this dwelling for the purpose of carrying out the assessmer				
evidence (identified in 11.1 and 11.2) pursuant to Part L of	,			
amended) has been reviewed in the course of preparing th	is BREL Compliance Report.			
Signed:	Assessor ID:			
News	Deter			
Name:	Date:			
b. Client Declaration				
This declaration by the client is confirmation that the dwelli	• •			
according to the specifications set out in this BREL Compli evidence of key stages, as described in 11.2, has been pro				
evidence of key stages, as described in 11.2, has been pro	white to the Assessor for this dwelling.			
Signed:	Organisation:			
Name:	Date:			

Approved Document L1 2021 Edition, England assessed by Array SAP 10 program, Array

Date: Sat 16 Mar 2024 13:25:32

Project Information				
Assessed By	Giovanni Maurizi	Building Type	Flat, Semi-detached	
OCDEA Registration	EES/022694	Assessment Date	2024-03-16	

Dwelling Details				
Assessment Type	As built	Total Floor Area	63 m ²	
Site Reference	Flat 12	Plot Reference	Flat 12 Be Green	
Address		•		

Client Details	
Name	Abbas Datoo
Company	n/a
Address	1a , Croydon, CR2 6EA

1a Target emission rate and dwelling emission rate					
Fuel for main heating system	Electricity				
Target carbon dioxide emission rate	11.62 kgCO ₂ /m ²				
Dwelling carbon dioxide emission rate	2.82 kgCO ₂ /m ²	OK			
1b Target primary energy rate and dwelling primary energy					
Target primary energy	62.11 kWh _{PE} /m ²				
Dwelling primary energy	30.09 kWh _{PE} /m ²	OK			
1c Target fabric energy efficiency and dwelling fabric e	1c Target fabric energy efficiency and dwelling fabric energy efficiency				
Target fabric energy efficiency	21.9 kWh/m²				
Dwelling fabric energy efficiency	19.3 kWh/m ²	ОК			

2a Fabric U-values					
Element	Maximum permitted average U-Value [W/m²K]	Dwelling average U-Value [W/m²K]	Element with highest individual U-Value		
External walls	0.26	0.12	Walls (1) (0.12)	OK	
Party walls	0.2	0	Party Wall (1) (0)	N/A	
Curtain walls	1.6	0	N/A	N/A	
Floors	0.18	N/A	N/A	N/A	
Roofs	0.16	N/A	N/A	N/A	
Windows, doors,	1.6	0.9	East Windows/Door (0.9)	ОК	
and roof windows					
Rooflights	2.2	N/A	N/A	N/A	

2b Envelope elements (better than typically expected values are flagged with a subsequent (!))				
Name	Net area [m ²]	U-Value [W/m ² K]		
Exposed wall: Walls (1)	16.888	0.12 (!)		
Sheltered wall: Walls (2)	3.96	0.11 (!)		
Party wall: Party Wall (1)	53.37	0 (!)		

2c Openings (better than typically expected values are flagged with a subsequent (!))					
Name	Area [m ²]	Orientation	Frame factor	U-Value [W/m ² K]	
East Windows/Door, Glazinf	2.91	East	0.7	0.9 (!)	
Windows/Door					
NorthWindows/Door, Glazinf	5.432	North	0.7	0.9 (!)	
Windows/Door					

2d Thermal bridging (better than typically expected values are flagged with a subsequent (!)) Building part 1 - Main Dwelling: Thermal bridging calculated from linear thermal transmittances for each junction					
Main element					
External wall	E1: Steel lintel with perforated steel base plate	Government-approved scheme	0.5		
External wall	E3: Sill	Government-approved scheme	0.04		
External wall	E4: Jamb	Government-approved scheme	0.05		
External wall	E7: Party floor between dwellings	Government-approved scheme	0.07		

Main element	Junction detail	Source	Psi value [W/mK]	Drawing / reference
	(in blocks of flats)			
External wall	E16: Corner (normal)	Government-approved scheme	0.09	
External wall	E18: Party wall between dwellings	Government-approved scheme	0.06	

3 Air permeability (better than typically expected values are flagged with a subsequent (!))			
Maximum permitted air permeability at 50Pa	$8 \text{ m}^3/\text{hm}^2$		
Dwelling air permeability at 50Pa	4 m ³ /hm ² , Measured value	OK	
Air permeability test certificate reference		·	

4 Space heating	
Main heating system 1: Heat pump wit	n radiators or underfloor heating - Electricity
Efficiency	259.6%
Emitter type	Radiators
Flow temperature	45°C
System type	Heat Pump
Manufacturer	Grant Engineering (UK) Ltd
Model	AERONA3
Commissioning	
Secondary heating system: N/A	
Fuel	N/A
Efficiency	N/A
Commissioning	

5 Hot water		
Cylinder/store - type: Cylinder		
Capacity	200 litres	
Declared heat loss	1.65 kWh/day	
Primary pipework insulated	Yes	
Manufacturer		
Model		
Commissioning		
Waste water heat recovery system 1 - type: N/A		
Efficiency		
Manufacturer		
Model		

6 Controls		
Main heating 1 - type: Time and tempera	ature zone control by arrangement of plumbing and electrical services	
Function		
Ecodesign class		
Manufacturer		
Model		
Water heating - type: Cylinder thermostat and HW separately timed		
Manufacturer		
Model		

7 Lighting		
Minimum permitted light source efficacy	75 lm/W	
Lowest light source efficacy	75 lm/W	OK
External lights control	N/A	

8 Mechanical ventilation		
System type: N/A		
Maximum permitted specific fan power	N/A	
Specific fan power	N/A	N/A
Minimum permitted heat recovery	N/A	
efficiency		
Heat recovery efficiency	N/A	N/A
Manufacturer/Model		
Commissioning		

9 Local generation		
Technology type: Photovoltaic system		
Peak power	0.75 kWp	
Orientation	South	
Pitch	30°	
Overshading	None or very little	
Manufacturer		
MCS certificate		
10 Heat networks		
N/A		
11 Supporting documentary evidence		
Documentary evidence identified in 11.1	and 11.2 is needed to confirm the data values used for any	
· ·	eclarations made, and tests performed as reflected in this	
"As built" BREL Compliance Report are of	correct.	
11.1 SAP Conventions, Appendix 1 (doc	cumentary evidence) schedules the minimum	
documentary evidence required.		
11.2 Indicative photographic evidence of	f key stages during construction (guidance within Approved	
	B) that confirms the products identified in this BREL	
	dwelling, and workmanship is of sufficient quality to support	
the calculated values claimed in 2a		
12 Declarations		
12 Declarations		
a. Assessor Declaration	infirmation that the contents of this RREL Compliance Penert	
a. Assessor Declaration This declaration by the assessor is co	nfirmation that the contents of this BREL Compliance Report	
a. Assessor Declaration This declaration by the assessor is co are a true and accurate reflection bas	ed upon the design and construction information submitted for	
a. Assessor Declaration This declaration by the assessor is coare a true and accurate reflection bas this dwelling for the purpose of carrying the company of the purpose of the coare of the purpose of the coare of the purpose of the coare of the	ed upon the design and construction information submitted for ago out the assessment, and that the supporting documentary	
a. Assessor Declaration This declaration by the assessor is co are a true and accurate reflection bas this dwelling for the purpose of carryir evidence (identified in 11.1 and 11.2)	ed upon the design and construction information submitted for ng out the assessment, and that the supporting documentary pursuant to Part L of the Building Regulations 2010 (as	
a. Assessor Declaration This declaration by the assessor is co are a true and accurate reflection bas this dwelling for the purpose of carryir evidence (identified in 11.1 and 11.2)	ed upon the design and construction information submitted for ago out the assessment, and that the supporting documentary	
a. Assessor Declaration This declaration by the assessor is co are a true and accurate reflection bas this dwelling for the purpose of carryir evidence (identified in 11.1 and 11.2)	ed upon the design and construction information submitted for ng out the assessment, and that the supporting documentary pursuant to Part L of the Building Regulations 2010 (as	
a. Assessor Declaration This declaration by the assessor is coare a true and accurate reflection bas this dwelling for the purpose of carrying evidence (identified in 11.1 and 11.2) amended) has been reviewed in the co	ed upon the design and construction information submitted for any out the assessment, and that the supporting documentary pursuant to Part L of the Building Regulations 2010 (as ourse of preparing this BREL Compliance Report.	
a. Assessor Declaration This declaration by the assessor is co are a true and accurate reflection bas this dwelling for the purpose of carryir evidence (identified in 11.1 and 11.2)	ed upon the design and construction information submitted for ng out the assessment, and that the supporting documentary pursuant to Part L of the Building Regulations 2010 (as	
a. Assessor Declaration This declaration by the assessor is coare a true and accurate reflection bas this dwelling for the purpose of carrying evidence (identified in 11.1 and 11.2) amended) has been reviewed in the co	ed upon the design and construction information submitted for any out the assessment, and that the supporting documentary pursuant to Part L of the Building Regulations 2010 (as ourse of preparing this BREL Compliance Report.	
a. Assessor Declaration This declaration by the assessor is coare a true and accurate reflection bas this dwelling for the purpose of carrying evidence (identified in 11.1 and 11.2) amended) has been reviewed in the co	ed upon the design and construction information submitted for any out the assessment, and that the supporting documentary pursuant to Part L of the Building Regulations 2010 (as ourse of preparing this BREL Compliance Report. Assessor ID:	
a. Assessor Declaration This declaration by the assessor is coare a true and accurate reflection bas this dwelling for the purpose of carrying evidence (identified in 11.1 and 11.2) amended) has been reviewed in the co	ed upon the design and construction information submitted for any out the assessment, and that the supporting documentary pursuant to Part L of the Building Regulations 2010 (as ourse of preparing this BREL Compliance Report.	
a. Assessor Declaration This declaration by the assessor is coare a true and accurate reflection bas this dwelling for the purpose of carrying evidence (identified in 11.1 and 11.2) amended) has been reviewed in the cost	ed upon the design and construction information submitted for any out the assessment, and that the supporting documentary pursuant to Part L of the Building Regulations 2010 (as ourse of preparing this BREL Compliance Report. Assessor ID:	
a. Assessor Declaration This declaration by the assessor is coare a true and accurate reflection bas this dwelling for the purpose of carrying evidence (identified in 11.1 and 11.2) amended) has been reviewed in the co	ed upon the design and construction information submitted for any out the assessment, and that the supporting documentary pursuant to Part L of the Building Regulations 2010 (as ourse of preparing this BREL Compliance Report. Assessor ID: Date:	
a. Assessor Declaration This declaration by the assessor is coare a true and accurate reflection bas this dwelling for the purpose of carrying evidence (identified in 11.1 and 11.2) amended) has been reviewed in the cost Signed: Name: b. Client Declaration This declaration by the client is confirmation.	ed upon the design and construction information submitted for any out the assessment, and that the supporting documentary pursuant to Part L of the Building Regulations 2010 (as ourse of preparing this BREL Compliance Report. Assessor ID: Date:	
a. Assessor Declaration This declaration by the assessor is considered are a true and accurate reflection based this dwelling for the purpose of carrying evidence (identified in 11.1 and 11.2) amended) has been reviewed in the considered. Signed: Name: b. Client Declaration This declaration by the client is confirmated according to the specifications set out.	ed upon the design and construction information submitted for ag out the assessment, and that the supporting documentary pursuant to Part L of the Building Regulations 2010 (as ourse of preparing this BREL Compliance Report. Assessor ID: Date: mation that the dwelling has been constructed and completed in this BREL Compliance Report, and that photographic	
a. Assessor Declaration This declaration by the assessor is considered are a true and accurate reflection based this dwelling for the purpose of carrying evidence (identified in 11.1 and 11.2) amended) has been reviewed in the considered. Signed: Name: b. Client Declaration This declaration by the client is confirmated according to the specifications set out.	ed upon the design and construction information submitted for any out the assessment, and that the supporting documentary pursuant to Part L of the Building Regulations 2010 (as ourse of preparing this BREL Compliance Report. Assessor ID: Date:	
a. Assessor Declaration This declaration by the assessor is considered are a true and accurate reflection based this dwelling for the purpose of carrying evidence (identified in 11.1 and 11.2) amended) has been reviewed in the considered. Signed: Name: b. Client Declaration This declaration by the client is confirmated according to the specifications set out.	ed upon the design and construction information submitted for ag out the assessment, and that the supporting documentary pursuant to Part L of the Building Regulations 2010 (as ourse of preparing this BREL Compliance Report. Assessor ID: Date: mation that the dwelling has been constructed and completed in this BREL Compliance Report, and that photographic	
a. Assessor Declaration This declaration by the assessor is coare a true and accurate reflection bas this dwelling for the purpose of carrying evidence (identified in 11.1 and 11.2) amended) has been reviewed in the coarsesses. Signed: Name: b. Client Declaration This declaration by the client is confirmaccording to the specifications set out evidence of key stages, as described	ed upon the design and construction information submitted for ag out the assessment, and that the supporting documentary pursuant to Part L of the Building Regulations 2010 (as ourse of preparing this BREL Compliance Report. Assessor ID: Date: mation that the dwelling has been constructed and completed in this BREL Compliance Report, and that photographic in 11.2, has been provided to the Assessor for this dwelling.	
a. Assessor Declaration This declaration by the assessor is coare a true and accurate reflection bas this dwelling for the purpose of carrying evidence (identified in 11.1 and 11.2) amended) has been reviewed in the coare. Signed: Name: b. Client Declaration This declaration by the client is confirmaccording to the specifications set out.	ed upon the design and construction information submitted for ag out the assessment, and that the supporting documentary pursuant to Part L of the Building Regulations 2010 (as ourse of preparing this BREL Compliance Report. Assessor ID: Date: mation that the dwelling has been constructed and completed in this BREL Compliance Report, and that photographic	

Approved Document L1 2021 Edition, England assessed by Array SAP 10 program, Array

Date: Sat 16 Mar 2024 13:25:33

Project Information			
Assessed By	Giovanni Maurizi	Building Type	Flat, Semi-detached
OCDEA Registration	EES/022694	Assessment Date	2024-03-16

Dwelling Details			
Assessment Type	As built	Total Floor Area	63 m ²
Site Reference	Flat 12	Plot Reference	Flat 12 Be Lean
Address			

Client Details	
Name	Abbas Datoo
Company	n/a
Address	1a , Croydon, CR2 6EA

1a Target emission rate and dwelling emission	rate	
Fuel for main heating system	Electricity	
Target carbon dioxide emission rate	11.62 kgCO ₂ /m ²	
Dwelling carbon dioxide emission rate	3.98 kgCO ₂ /m ²	OK
1b Target primary energy rate and dwelling pri	mary energy	,
Target primary energy	62.11 kWh _{PE} /m ²	
Dwelling primary energy	42.39 kWh _{PE} /m ²	ОК
1c Target fabric energy efficiency and dwelling	g fabric energy efficiency	
Target fabric energy efficiency	21.9 kWh/m ²	
Dwelling fabric energy efficiency	19.3 kWh/m ²	ОК

2a Fabric U-values				
Element	Maximum permitted average U-Value [W/m²K]	Dwelling average U-Value [W/m²K]	Element with highest individual U-Value	
External walls	0.26	0.12	Walls (1) (0.12)	OK
Party walls	0.2	0	Party Wall (1) (0)	N/A
Curtain walls	1.6	0	N/A	N/A
Floors	0.18	N/A	N/A	N/A
Roofs	0.16	N/A	N/A	N/A
Windows, doors,	1.6	0.9	East Windows/Door (0.9)	ОК
and roof windows				
Rooflights	2.2	N/A	N/A	N/A

2b Envelope elements (better than typically expected values are flagged with a subsequent (!))			
Name	Net area [m ²]	U-Value [W/m ² K]	
Exposed wall: Walls (1)	16.888	0.12 (!)	
Sheltered wall: Walls (2)	3.96	0.11 (!)	
Party wall: Party Wall (1)	53.37	0 (!)	

2c Openings (better than typically expected values are flagged with a subsequent (!))				
Name	Area [m ²]	Orientation	Frame factor	U-Value [W/m ² K]
East Windows/Door, Glazinf	2.91	East	0.7	0.9 (!)
Windows/Door				
NorthWindows/Door, Glazinf	5.432	North	0.7	0.9 (!)
Windows/Door				

	dging (better than typically expected Main Dwelling: Thermal bridging ca			h junction
Main element	Junction detail	Source	Psi value [W/mK]	Drawing / reference
External wall	E1: Steel lintel with perforated steel base plate	Government-approved scheme	0.5	
External wall	E3: Sill	Government-approved scheme	0.04	
External wall	E4: Jamb	Government-approved scheme	0.05	
External wall	E7: Party floor between dwellings	Government-approved scheme	0.07	

Main element	Junction detail	Source	Psi value [W/mK]	Drawing / reference
	(in blocks of flats)			
External wall	E16: Corner (normal)	Government-approved scheme	0.09	
External wall	E18: Party wall between dwellings	Government-approved scheme	0.06	

3 Air permeability (better than typically expected values are flagged with a subsequent (!))			
Maximum permitted air permeability at 50Pa 8 m³/hm²			
Dwelling air permeability at 50Pa	4 m ³ /hm ² , Measured value	OK	
Air permeability test certificate reference			

4 Space heating			
Main heating system 1: Heat pump with	radiators or underfloor heating - Electricity		
Efficiency	259.6%		
Emitter type	Radiators		
Flow temperature	45°C		
System type	Heat Pump		
Manufacturer	Grant Engineering (UK) Ltd		
Model	AERONA3		
Commissioning			
Secondary heating system: N/A	Secondary heating system: N/A		
Fuel	N/A		
Efficiency	N/A		
Commissioning			

5 Hot water		
Cylinder/store - type: Cylinder		
Capacity	200 litres	
Declared heat loss	1.65 kWh/day	
Primary pipework insulated	Yes	
Manufacturer		
Model		
Commissioning		
Waste water heat recovery system 1 - type: N/A		
Efficiency		
Manufacturer		
Model		

6 Controls		
Main heating 1 - type: Time and tempera	ature zone control by arrangement of plumbing and electrical services	
Function		
Ecodesign class		
Manufacturer		
Model		
Water heating - type: Cylinder thermostat and HW separately timed		
Manufacturer		
Model		

7 Lighting		
Minimum permitted light source efficacy	75 lm/W	
Lowest light source efficacy	75 lm/W	OK
External lights control	N/A	

8 Mechanical ventilation		
System type: N/A		
Maximum permitted specific fan power	N/A	
Specific fan power	N/A	N/A
Minimum permitted heat recovery	N/A	
efficiency		
Heat recovery efficiency	N/A	N/A
Manufacturer/Model		
Commissioning		

9 Local generation N/A

10 Heat networks N/A

11 Supporting documentary evidence Documentary evidence identified in 11.1 and 11.2 is needed to confirm the data values used for any calculations undertaken, manufacturer declarations made, and tests performed as reflected in this "As built" BREL Compliance Report are correct. 11.1 SAP Conventions, Appendix 1 (documentary evidence) schedules the minimum documentary evidence required. 11.2 Indicative photographic evidence of key stages during construction (guidance within Approved Document L, Volume 1 - Appendix B) that confirms the products identified in this BREL Compliance Report are used in this dwelling, and workmanship is of sufficient quality to support the calculated values claimed in 2a to 2d. **12 Declarations** a. Assessor Declaration This declaration by the assessor is confirmation that the contents of this BREL Compliance Report are a true and accurate reflection based upon the design and construction information submitted for this dwelling for the purpose of carrying out the assessment, and that the supporting documentary evidence (identified in 11.1 and 11.2) pursuant to Part L of the Building Regulations 2010 (as amended) has been reviewed in the course of preparing this BREL Compliance Report. Signed: Assessor ID:

b. Client Declaration

Name:

This declaration by the client is confirmation that the dwelling has been constructed and completed according to the specifications set out in this BREL Compliance Report, and that photographic evidence of key stages, as described in 11.2, has been provided to the Assessor for this dwelling.

Signed:

Organisation:

Date:

Date:

Approved Document L1 2021 Edition, England assessed by Array SAP 10 program, Array

Date: Sat 16 Mar 2024 13:25:33

Project Information			
Assessed By	Giovanni Maurizi	Building Type	Flat, Semi-detached
OCDEA Registration	EES/022694	Assessment Date	2024-03-16

Dwelling Details			
Assessment Type	As built	Total Floor Area	52 m ²
Site Reference	Flat 13	Plot Reference	Flat 13 Baseline
Address		•	

Client Details	
Name	Abbas Datoo
Company	n/a
Address	1a , Croydon, CR2 6EA

This report covers items included within the SAP calculations. It is not a complete report of regulations compliance.

1a Target emission rate and dwelling emission rate		
Fuel for main heating system	Electricity	
Target carbon dioxide emission rate	13.07 kgCO ₂ /m ²	
Dwelling carbon dioxide emission rate	5.24 kgCO ₂ /m ²	OK
1b Target primary energy rate and dwelling primary energy		
Target primary energy	$69.97 kWh_{PE}/m^2$	
Dwelling primary energy	55.37 kWh _{PE} /m ²	OK
1c Target fabric energy efficiency and dwelling fabric en	ergy efficiency	
Target fabric energy efficiency	25.5 kWh/m ²	
Dwelling fabric energy efficiency	38.3 kWh/m ²	FAIL

2a Fabric U-values				
Element	Maximum permitted average U-Value [W/m²K]	Dwelling average U-Value [W/m²K]	Element with highest individual U-Value	
External walls	0.26	0.24	Walls (1) (0.26)	OK
Party walls	0.2	0	Party Wall (1) (0)	N/A
Curtain walls	1.6	0	N/A	N/A
Floors	0.18	N/A	N/A	N/A
Roofs	0.16	N/A	N/A	N/A
Windows, doors,	1.6	1.6	West Windows/Door (1.6)	OK
and roof windows				
Rooflights	2.2	N/A	N/A	N/A

2b Envelope elements (better than typically expected values are flagged with a subsequent (!))		
Name	Net area [m ²]	U-Value [W/m ² K]
Exposed wall: Walls (1)	7.96	0.26
Sheltered wall: Walls (2)	10.11	0.22
Party wall: Party Wall (1)	61.05	0 (!)

2c Openings (better than typically expected values are flagged with a subsequent (!))				
Name	Area [m ²]	Orientation	Frame factor	U-Value [W/m ² K]
West Windows/Door, Glazinf	7	West	0.7	1.6
Windows/Door				
West Windows/Door, Glazinf	6.25	West	0.7	1.6
Windows/Door				

2d Thermal bridging (better than typically expected values are flagged with a subsequent (!))
Building part 1 - Main Dwelling: SAP default y-value (0.2 W/m ² K) used for thermal bridging

3 Air permeability (better than typically expected values are flagged with a subsequent (!))		
Maximum permitted air permeability at 50Pa	8 m ³ /hm ²	
Dwelling air permeability at 50Pa	8 m ³ /hm ² , Measured value	OK
Air permeability test certificate reference		

Date generated: 2024-03-16 13:25:33

4 Space heating	
	np with radiators or underfloor heating - Electricity
Efficiency	263.7%
Emitter type	Radiators
Flow temperature	45°C
System type	Heat Pump
Manufacturer	Grant Engineering (UK) Ltd
Model	AERONA3
Commissioning	
Secondary heating system: N/A	·
Fuel	N/A
Efficiency	N/A
Commissioning	
5 Hot water	
Cylinder/store - type: Cylinder	
Capacity	200 litres
Declared heat loss	1.65 kWh/day
Primary pipework insulated	Yes
Manufacturer	
Model	
Commissioning	
Waste water heat recovery systematical	em 1 - type: N/A
· · · ·	

waste water near recovery system 1 -	type. N/A
Efficiency	
Manufacturer	
Model	
6 Controls	
Main heating 1 - type: Time and tempera	ature zone control by arrangement of plumbing and electrical services
Function	
Ecodesign class	
Manufacturer	
Model	
Water heating - type: Cylinder thermosta	at and HW separately timed
Manufacturer	
Model	

7 Lighting		
Minimum permitted light source efficacy	75 lm/W	
Lowest light source efficacy	75 lm/W	OK
External lights control	N/A	

8 Mechanical ventilation		
System type: N/A		
Maximum permitted specific fan power	N/A	
Specific fan power	N/A	N/A
Minimum permitted heat recovery	N/A	
efficiency		
Heat recovery efficiency	N/A	N/A
Manufacturer/Model		
Commissioning		·

9 Local generation N/A

10 Heat networks N/A

Supporting documentary evidence Documentary evidence identified in 11.1 and 11.2 is needed to confirm the data values used for any calculations undertaken, manufacturer declarations made, and tests performed as reflected in this "As built" BREL Compliance Report are correct. 11.1 SAP Conventions, Appendix 1 (documentary evidence) schedules the minimum documentary evidence required.

11.2 Indicative photographic evidence of key stages during construction (guidance within Approved Document L, Volume 1 – Appendix B) that confirms the products identified in this BREL Compliance Report are used in this dwelling, and workmanship is of sufficient quality to support the calculated values claimed in 2a to 2d.

12 Declarations			
a. Assessor Declaration			
This declaration by the assessor is confirmation that the co are a true and accurate reflection based upon the design a			
this dwelling for the purpose of carrying out the assessmer			
evidence (identified in 11.1 and 11.2) pursuant to Part L of	,		
amended) has been reviewed in the course of preparing th	is BREL Compliance Report.		
Signed:	Assessor ID:		
News	Deter		
Name:	Date:		
b. Client Declaration			
This declaration by the client is confirmation that the dwelling has been constructed and completed			
according to the specifications set out in this BREL Compliance Report, and that photographic evidence of key stages, as described in 11.2, has been provided to the Assessor for this dwelling.			
evidence of key stages, as described in 11.2, has been pro	white to the Assessor for this dwelling.		
Signed:	Organisation:		
Name:	Date:		

Approved Document L1 2021 Edition, England assessed by Array SAP 10 program, Array

Date: Sat 16 Mar 2024 13:25:33

Project Information			
Assessed By	Giovanni Maurizi	Building Type	Flat, Semi-detached
OCDEA Registration	EES/022694	Assessment Date	2024-03-16

Dwelling Details			
Assessment Type	As built	Total Floor Area	52 m ²
Site Reference	Flat 13	Plot Reference	Flat 13 Be Green
Address		•	

Client Details	
Name	Abbas Datoo
Company	n/a
Address	1a , Croydon, CR2 6EA

As Tanact and also not and describe a substant	note:	
1a Target emission rate and dwelling emission	rate	
Fuel for main heating system	Electricity	
Target carbon dioxide emission rate	13.3 kgCO ₂ /m ²	
Dwelling carbon dioxide emission rate	2.8 kgCO ₂ /m ²	OK
1b Target primary energy rate and dwelling prir	nary energy	
Target primary energy	71.16 kWh _{PE} /m ²	
Dwelling primary energy	28.95 kWh _{PE} /m ²	OK
1c Target fabric energy efficiency and dwelling	fabric energy efficiency	
Target fabric energy efficiency	26.5 kWh/m ²	
Dwelling fabric energy efficiency	23.3 kWh/m ²	OK

2a Fabric U-values	•			
Element	Maximum permitted average U-Value [W/m²K]	Dwelling average U-Value [W/m²K]	Element with highest individual U-Value	
External walls	0.26	0.11	Walls (1) (0.12)	OK
Party walls	0.2	0	Party Wall (1) (0)	N/A
Curtain walls	1.6	0	N/A	N/A
Floors	0.18	N/A	N/A	N/A
Roofs	0.16	N/A	N/A	N/A
Windows, doors,	1.6	0.9	West Windows/Door (0.9)	OK
and roof windows				
Rooflights	2.2	N/A	N/A	N/A

2b Envelope elements (better than typically expected values are flagged with a subsequent (!))			
Name	Net area [m ²]	U-Value [W/m ² K]	
Exposed wall: Walls (1)	7.96	0.12 (!)	
Sheltered wall: Walls (2)	10.11	0.11 (!)	
Party wall: Party Wall (1)	61.05	0 (!)	

2c Openings (better than typically expected values are flagged with a subsequent (!))				
Name	Area [m ²]	Orientation	Frame factor	U-Value [W/m ² K]
West Windows/Door, Glazinf	7	West	0.7	0.9 (!)
Windows/Door				
West Windows/Door, Glazinf	6.25	West	0.7	0.9 (!)
Windows/Door				

Building part 1 - Main Dwelling: Thermal bridging calculated from linear thermal transmittances for each junction				
Main element	Junction detail	Source	Psi value [W/mK]	Drawing / reference
External wall	E1: Steel lintel with perforated steel base plate	Government-approved scheme	0.5	
External wall	E3: Sill	Government-approved scheme	0.04	
External wall	E4: Jamb	Government-approved scheme	0.05	
External wall	E7: Party floor between dwellings	Government-approved scheme	0.07	

Main element	Junction detail	Source	Psi value [W/mK]	Drawing / reference
	(in blocks of flats)			
External wall	E16: Corner (normal)	Government-approved scheme	0.09	
External wall	E18: Party wall between dwellings	Government-approved scheme	0.06	

3 Air permeability (better than typically expected values are flagged with a subsequent (!))			
Maximum permitted air permeability at 50Pa	$8 \text{ m}^3/\text{hm}^2$		
Dwelling air permeability at 50Pa	4 m ³ /hm ² , Measured value	OK	
Air permeability test certificate reference			

4 Space heating		
Main heating system 1: Heat pump with radiators or underfloor heating - Electricity		
Efficiency	258.8%	
Emitter type	Radiators	
Flow temperature	45°C	
System type	Heat Pump	
Manufacturer	Grant Engineering (UK) Ltd	
Model	AERONA3	
Commissioning		
Secondary heating system: N/A		
Fuel	N/A	
Efficiency	N/A	
Commissioning		

5 Hot water		
Cylinder/store - type: Cylinder		
Capacity	200 litres	
Declared heat loss	1.65 kWh/day	
Primary pipework insulated	Yes	
Manufacturer		
Model		
Commissioning		
Waste water heat recovery system 1 -	type: N/A	
Efficiency		
Manufacturer		
Model		

6 Controls	
Main heating 1 - type: Time and tempera	ature zone control by arrangement of plumbing and electrical services
Function	
Ecodesign class	
Manufacturer	
Model	
Water heating - type: Cylinder thermosta	at and HW separately timed
Manufacturer	
Model	

7 Lighting		
Minimum permitted light source efficacy	75 lm/W	
Lowest light source efficacy	75 lm/W	OK
External lights control	N/A	,

8 Mechanical ventilation		
System type: N/A		
Maximum permitted specific fan power	N/A	
Specific fan power	N/A	N/A
Minimum permitted heat recovery	N/A	
efficiency		
Heat recovery efficiency	N/A	N/A
Manufacturer/Model		
Commissioning		

9 Local generation		
Technology type: Photovoltaic system		
Peak power	0.75 kWp	
Orientation	South	
Pitch	30°	
Overshading	None or very little	
Manufacturer		
MCS certificate		
10 Heat networks		
N/A		
11 Supporting documentary evidence		
Documentary evidence identified in 11.1	and 11.2 is needed to confirm the data values used for any	
· ·	eclarations made, and tests performed as reflected in this	
"As built" BREL Compliance Report are of	correct.	
11.1 SAP Conventions, Appendix 1 (doc	cumentary evidence) schedules the minimum	
documentary evidence required.		
11.2 Indicative photographic evidence of	f key stages during construction (guidance within Approved	
	B) that confirms the products identified in this BREL	
	dwelling, and workmanship is of sufficient quality to support	
the calculated values claimed in 2a		
12 Declarations		
12 Declarations		
a. Assessor Declaration	infirmation that the contents of this RREL Compliance Penert	
a. Assessor Declaration This declaration by the assessor is co	nfirmation that the contents of this BREL Compliance Report	
a. Assessor Declaration This declaration by the assessor is coare a true and accurate reflection bas	ed upon the design and construction information submitted for	
a. Assessor Declaration This declaration by the assessor is coare a true and accurate reflection bas this dwelling for the purpose of carrying the company of the purpose of the coare of the purpose of the coare of the purpose of the coare of the	ed upon the design and construction information submitted for ago out the assessment, and that the supporting documentary	
a. Assessor Declaration This declaration by the assessor is co are a true and accurate reflection bas this dwelling for the purpose of carryir evidence (identified in 11.1 and 11.2)	ed upon the design and construction information submitted for ng out the assessment, and that the supporting documentary pursuant to Part L of the Building Regulations 2010 (as	
a. Assessor Declaration This declaration by the assessor is co are a true and accurate reflection bas this dwelling for the purpose of carryir evidence (identified in 11.1 and 11.2)	ed upon the design and construction information submitted for ago out the assessment, and that the supporting documentary	
a. Assessor Declaration This declaration by the assessor is co are a true and accurate reflection bas this dwelling for the purpose of carryir evidence (identified in 11.1 and 11.2)	ed upon the design and construction information submitted for ng out the assessment, and that the supporting documentary pursuant to Part L of the Building Regulations 2010 (as	
a. Assessor Declaration This declaration by the assessor is coare a true and accurate reflection bas this dwelling for the purpose of carrying evidence (identified in 11.1 and 11.2) amended) has been reviewed in the co	ed upon the design and construction information submitted for any out the assessment, and that the supporting documentary pursuant to Part L of the Building Regulations 2010 (as ourse of preparing this BREL Compliance Report.	
a. Assessor Declaration This declaration by the assessor is co are a true and accurate reflection bas this dwelling for the purpose of carryir evidence (identified in 11.1 and 11.2)	ed upon the design and construction information submitted for ng out the assessment, and that the supporting documentary pursuant to Part L of the Building Regulations 2010 (as	
a. Assessor Declaration This declaration by the assessor is coare a true and accurate reflection bas this dwelling for the purpose of carrying evidence (identified in 11.1 and 11.2) amended) has been reviewed in the co	ed upon the design and construction information submitted for any out the assessment, and that the supporting documentary pursuant to Part L of the Building Regulations 2010 (as ourse of preparing this BREL Compliance Report.	
a. Assessor Declaration This declaration by the assessor is coare a true and accurate reflection bas this dwelling for the purpose of carrying evidence (identified in 11.1 and 11.2) amended) has been reviewed in the co	ed upon the design and construction information submitted for any out the assessment, and that the supporting documentary pursuant to Part L of the Building Regulations 2010 (as ourse of preparing this BREL Compliance Report. Assessor ID:	
a. Assessor Declaration This declaration by the assessor is coare a true and accurate reflection bas this dwelling for the purpose of carrying evidence (identified in 11.1 and 11.2) amended) has been reviewed in the co	ed upon the design and construction information submitted for any out the assessment, and that the supporting documentary pursuant to Part L of the Building Regulations 2010 (as ourse of preparing this BREL Compliance Report.	
a. Assessor Declaration This declaration by the assessor is coare a true and accurate reflection bas this dwelling for the purpose of carrying evidence (identified in 11.1 and 11.2) amended) has been reviewed in the cost	ed upon the design and construction information submitted for any out the assessment, and that the supporting documentary pursuant to Part L of the Building Regulations 2010 (as ourse of preparing this BREL Compliance Report. Assessor ID:	
a. Assessor Declaration This declaration by the assessor is coare a true and accurate reflection bas this dwelling for the purpose of carrying evidence (identified in 11.1 and 11.2) amended) has been reviewed in the co	ed upon the design and construction information submitted for any out the assessment, and that the supporting documentary pursuant to Part L of the Building Regulations 2010 (as ourse of preparing this BREL Compliance Report. Assessor ID: Date:	
a. Assessor Declaration This declaration by the assessor is coare a true and accurate reflection bas this dwelling for the purpose of carrying evidence (identified in 11.1 and 11.2) amended) has been reviewed in the cost Signed: Name: b. Client Declaration This declaration by the client is confirmation.	ed upon the design and construction information submitted for any out the assessment, and that the supporting documentary pursuant to Part L of the Building Regulations 2010 (as ourse of preparing this BREL Compliance Report. Assessor ID: Date:	
a. Assessor Declaration This declaration by the assessor is considered are a true and accurate reflection based this dwelling for the purpose of carrying evidence (identified in 11.1 and 11.2) amended) has been reviewed in the considered. Signed: Name: b. Client Declaration This declaration by the client is confirmated according to the specifications set out.	ed upon the design and construction information submitted for ag out the assessment, and that the supporting documentary pursuant to Part L of the Building Regulations 2010 (as ourse of preparing this BREL Compliance Report. Assessor ID: Date: mation that the dwelling has been constructed and completed in this BREL Compliance Report, and that photographic	
a. Assessor Declaration This declaration by the assessor is considered are a true and accurate reflection based this dwelling for the purpose of carrying evidence (identified in 11.1 and 11.2) amended) has been reviewed in the considered. Signed: Name: b. Client Declaration This declaration by the client is confirmated according to the specifications set out.	ed upon the design and construction information submitted for any out the assessment, and that the supporting documentary pursuant to Part L of the Building Regulations 2010 (as ourse of preparing this BREL Compliance Report. Assessor ID: Date:	
a. Assessor Declaration This declaration by the assessor is considered are a true and accurate reflection based this dwelling for the purpose of carrying evidence (identified in 11.1 and 11.2) amended) has been reviewed in the considered. Signed: Name: b. Client Declaration This declaration by the client is confirmated according to the specifications set out.	ed upon the design and construction information submitted for ag out the assessment, and that the supporting documentary pursuant to Part L of the Building Regulations 2010 (as ourse of preparing this BREL Compliance Report. Assessor ID: Date: mation that the dwelling has been constructed and completed in this BREL Compliance Report, and that photographic	
a. Assessor Declaration This declaration by the assessor is coare a true and accurate reflection bas this dwelling for the purpose of carrying evidence (identified in 11.1 and 11.2) amended) has been reviewed in the coarsesses. Signed: Name: b. Client Declaration This declaration by the client is confirmaccording to the specifications set out evidence of key stages, as described	ed upon the design and construction information submitted for ag out the assessment, and that the supporting documentary pursuant to Part L of the Building Regulations 2010 (as ourse of preparing this BREL Compliance Report. Assessor ID: Date: mation that the dwelling has been constructed and completed in this BREL Compliance Report, and that photographic in 11.2, has been provided to the Assessor for this dwelling.	
a. Assessor Declaration This declaration by the assessor is coare a true and accurate reflection bas this dwelling for the purpose of carrying evidence (identified in 11.1 and 11.2) amended) has been reviewed in the coare. Signed: Name: b. Client Declaration This declaration by the client is confirmaccording to the specifications set out.	ed upon the design and construction information submitted for ag out the assessment, and that the supporting documentary pursuant to Part L of the Building Regulations 2010 (as ourse of preparing this BREL Compliance Report. Assessor ID: Date: mation that the dwelling has been constructed and completed in this BREL Compliance Report, and that photographic	

Approved Document L1 2021 Edition, England assessed by Array SAP 10 program, Array

Date: Sat 16 Mar 2024 13:25:33

Project Information				
Assessed By Giovanni Maurizi Building Type Flat, Semi-detached				
OCDEA Registration	EES/022694	Assessment Date	2024-03-16	

Dwelling Details			
Assessment Type	As built	Total Floor Area	52 m ²
Site Reference	Flat 13	Plot Reference	Flat 13 Be Lean
Address			

Client Details	
Name	Abbas Datoo
Company	n/a
Address	1a , Croydon, CR2 6EA

1a Target emission rate and dwelling emission	rate	
Fuel for main heating system	Electricity	
Target carbon dioxide emission rate	13.3 kgCO ₂ /m ²	
Dwelling carbon dioxide emission rate	4.43 kgCO ₂ /m ²	OK
1b Target primary energy rate and dwelling prir	nary energy	
Target primary energy	71.16 kWh _{PE} /m ²	
Dwelling primary energy	47.14 kWh _{PE} /m ²	OK
1c Target fabric energy efficiency and dwelling	fabric energy efficiency	
Target fabric energy efficiency	26.5 kWh/m ²	
Dwelling fabric energy efficiency	23.3 kWh/m ²	OK

2a Fabric U-values				
Element	Maximum permitted average U-Value [W/m²K]	Dwelling average U-Value [W/m²K]	Element with highest individual U-Value	
External walls	0.26	0.11	Walls (1) (0.12)	OK
Party walls	0.2	0	Party Wall (1) (0)	N/A
Curtain walls	1.6	0	N/A	N/A
Floors	0.18	N/A	N/A	N/A
Roofs	0.16	N/A	N/A	N/A
Windows, doors,	1.6	0.9	West Windows/Door (0.9)	OK
and roof windows				
Rooflights	2.2	N/A	N/A	N/A

2b Envelope elements (better than typically expected values are flagged with a subsequent (!))			
Name	Net area [m ²]	U-Value [W/m ² K]	
Exposed wall: Walls (1)	7.96	0.12 (!)	
Sheltered wall: Walls (2)	10.11	0.11 (!)	
Party wall: Party Wall (1)	61.05	0 (!)	

2c Openings (better than typically expected values are flagged with a subsequent (!))				
Name	Area [m ²]	Orientation	Frame factor	U-Value [W/m ² K]
West Windows/Door, Glazinf	7	West	0.7	0.9 (!)
Windows/Door				
West Windows/Door, Glazinf	6.25	West	0.7	0.9 (!)
Windows/Door				

	dging (better than typically expected Main Dwelling: Thermal bridging ca			h junction
Main element				
External wall	E1: Steel lintel with perforated steel base plate	Government-approved scheme	0.5	
External wall	E3: Sill	Government-approved scheme	0.04	
External wall	E4: Jamb	Government-approved scheme	0.05	
External wall	E7: Party floor between dwellings	Government-approved scheme	0.07	

Main element	Junction detail	Source	Psi value [W/mK]	Drawing / reference
	(in blocks of flats)			
External wall	E16: Corner (normal)	Government-approved scheme	0.09	
External wall	E18: Party wall between dwellings	Government-approved scheme	0.06	

3 Air permeability (better than typically expected values are flagged with a subsequent (!))			
Maximum permitted air permeability at 50Pa	8 m ³ /hm ²		
Dwelling air permeability at 50Pa	4 m ³ /hm ² , Measured value	OK	
Air permeability test certificate reference			

4 Space heating		
Main heating system 1: Heat pump with radiators or underfloor heating - Electricity		
Efficiency	258.8%	
Emitter type	Radiators	
Flow temperature	45°C	
System type	Heat Pump	
Manufacturer	Grant Engineering (UK) Ltd	
Model	AERONA3	
Commissioning		
Secondary heating system: N/A		
Fuel	N/A	
Efficiency	N/A	
Commissioning		

5 Hot water		
Cylinder/store - type: Cylinder		
Capacity	200 litres	
Declared heat loss	1.65 kWh/day	
Primary pipework insulated	Yes	
Manufacturer		
Model		
Commissioning		
Waste water heat recovery system 1 - type: N/A		
Efficiency		
Manufacturer		
Model		

6 Controls		
Main heating 1 - type: Time and temperature zone control by arrangement of plumbing and electrical services		
Function		
Ecodesign class		
Manufacturer		
Model		
Water heating - type: Cylinder thermostat and HW separately timed		
Manufacturer		
Model		

7 Lighting		
Minimum permitted light source efficacy	75 lm/W	
Lowest light source efficacy	75 lm/W	OK
External lights control	N/A	

8 Mechanical ventilation		
System type: N/A		
Maximum permitted specific fan power	N/A	
Specific fan power	N/A	N/A
Minimum permitted heat recovery	N/A	
efficiency		
Heat recovery efficiency	N/A	N/A
Manufacturer/Model		
Commissioning		

9 Local generation N/A

10 Heat networks N/A

11 Supporting documentary evidence Documentary evidence identified in 11.1 and 11.2 is needed to confirm the data values used for any calculations undertaken, manufacturer declarations made, and tests performed as reflected in this "As built" BREL Compliance Report are correct. 11.1 SAP Conventions, Appendix 1 (documentary evidence) schedules the minimum documentary evidence required. 11.2 Indicative photographic evidence of key stages during construction (guidance within Approved Document L, Volume 1 - Appendix B) that confirms the products identified in this BREL Compliance Report are used in this dwelling, and workmanship is of sufficient quality to support the calculated values claimed in 2a to 2d. **12 Declarations** a. Assessor Declaration This declaration by the assessor is confirmation that the contents of this BREL Compliance Report are a true and accurate reflection based upon the design and construction information submitted for this dwelling for the purpose of carrying out the assessment, and that the supporting documentary evidence (identified in 11.1 and 11.2) pursuant to Part L of the Building Regulations 2010 (as amended) has been reviewed in the course of preparing this BREL Compliance Report. Signed: Assessor ID:

b. Client Declaration

Name:

This declaration by the client is confirmation that the dwelling has been constructed and completed according to the specifications set out in this BREL Compliance Report, and that photographic evidence of key stages, as described in 11.2, has been provided to the Assessor for this dwelling.

Signed:

Organisation:

Date:

Date:

Approved Document L1 2021 Edition, England assessed by Array SAP 10 program, Array

Date: Sat 16 Mar 2024 13:25:33

Project Information			
Assessed By	Giovanni Maurizi	Building Type	Flat, Semi-detached
OCDEA Registration	EES/022694	Assessment Date	2024-03-16

Dwelling Details			
Assessment Type	As built	Total Floor Area	62 m ²
Site Reference	Flat 14	Plot Reference	Flat 14 Baseline
Address			

Client Details	
Name	Abbas Datoo
Company	n/a
Address	1a , Croydon, CR2 6EA

This report covers items included within the SAP calculations. It is not a complete report of regulations compliance.

1a Target emission rate and dwelling emission	rate	
Fuel for main heating system	Electricity	
Target carbon dioxide emission rate	12.65 kgCO ₂ /m ²	
Dwelling carbon dioxide emission rate	5.35 kgCO ₂ /m ²	OK
1b Target primary energy rate and dwelling primary energy		
Target primary energy	67.52 kWh _{PE} /m ²	
Dwelling primary energy	56.21 kWh _{PE} /m ²	OK
1c Target fabric energy efficiency and dwelling fabric energy efficiency		
Target fabric energy efficiency	28.2 kWh/m ²	
Dwelling fabric energy efficiency	45.4 kWh/m ²	FAIL

2a Fabric U-values				
Element	Maximum permitted average U-Value [W/m²K]	Dwelling average U-Value [W/m ² K]	Element with highest individual U-Value	
External walls	0.26	0.23	Walls (1) (0.26)	OK
Party walls	0.2	0	Party Wall (1) (0)	N/A
Curtain walls	1.6	0	N/A	N/A
Floors	0.18	N/A	N/A	N/A
Roofs	0.16	N/A	N/A	N/A
Windows, doors,	1.6	1.6	West Windows/Door (1.6)	OK
and roof windows				
Rooflights	2.2	N/A	N/A	N/A

2b Envelope elements (better than typically expected values are flagged with a subsequent (!))		
Name	Net area [m ²]	U-Value [W/m ² K]
Exposed wall: Walls (1)	7.34	0.26
Sheltered wall: Walls (2)	27.09	0.22
Party wall: Party Wall (1)	61.05	0 (!)

2c Openings (better than typically expected values are flagged with a subsequent (!))				
Name	Area [m ²]	Orientation	Frame factor	U-Value [W/m ² K]
West Windows/Door, Glazinf	7	West	0.7	1.6
Windows/Door				
West Windows/Door, Glazinf	6.25	West	0.7	1.6
Windows/Door				
West Windows/Door, Glazinf	6.5	West	0.7	1.6
Windows/Door				

2d Thermal bridging (better than typically expected values are flagged with a subsequent (!))		
Building part 1 - Main Dwelling: SAP default y-value (0.2 W/m²K) used for thermal bridging		

3 Air permeability (better than typically expected values are flagged with a subsequent (!))		
Maximum permitted air permeability at 50Pa	8 m ³ /hm ²	
Dwelling air permeability at 50Pa	8 m ³ /hm ² , Measured value	OK
Air permeability test certificate reference		

4 Space heating			
Main heating system 1: Heat pump with	Main heating system 1: Heat pump with radiators or underfloor heating - Electricity		
Efficiency	266.1%		
Emitter type	Radiators		
Flow temperature	45°C		
System type	Heat Pump		
Manufacturer	Grant Engineering (UK) Ltd		
Model	AERONA3		
Commissioning			
Secondary heating system: N/A			
Fuel	N/A		
Efficiency	N/A		
Commissioning			
E Het weter			
5 Hot water			
Cylinder/store - type: Cylinder			
Capacity	200 litres		

5 Hot water		
Cylinder/store - type: Cylinder		
Capacity	200 litres	
Declared heat loss	1.65 kWh/day	
Primary pipework insulated	Yes	
Manufacturer		
Model		
Commissioning		
Waste water heat recovery system 1 - type: N/A		
Efficiency		
Manufacturer		
Model		

6 Controls		
Main heating 1 - type: Time and temperature zone control by arrangement of plumbing and electrical services		
Function		
Ecodesign class		
Manufacturer		
Model		
Water heating - type: Cylinder thermosta	at and HW separately timed	
Manufacturer		
Model		

7 Lighting				
Minimum permitted light source efficacy	75 lm/W			
Lowest light source efficacy	75 lm/W	OK		
External lights control	N/A			

8 Mechanical ventilation				
System type: N/A				
Maximum permitted specific fan power N/A				
Specific fan power	N/A		N/A	
Minimum permitted heat recovery	N/A			
efficiency				
Heat recovery efficiency	N/A		N/A	
Manufacturer/Model				
Commissioning		<u> </u>		

9 Local generation N/A

10 Heat networks N/A

Supporting documentary evidence Documentary evidence identified in 11.1 and 11.2 is needed to confirm the data values used for any calculations undertaken, manufacturer declarations made, and tests performed as reflected in this "As built" BREL Compliance Report are correct. 11.1 SAP Conventions, Appendix 1 (documentary evidence) schedules the minimum documentary evidence required.

11.2 Indicative photographic evidence of key stages during construction (guidance within Approved Document L, Volume 1 – Appendix B) that confirms the products identified in this BREL Compliance Report are used in this dwelling, and workmanship is of sufficient quality to support the calculated values claimed in 2a to 2d.

12 Declarations				
a. Assessor Declaration				
This declaration by the assessor is confirmation that the contents of this BREL Compliance Report are a true and accurate reflection based upon the design and construction information submitted for				
this dwelling for the purpose of carrying out the assessmer evidence (identified in 11.1 and 11.2) pursuant to Part L of amended) has been reviewed in the course of preparing the	the Building Regulations 2010 (as			
amended) has been reviewed in the course of preparing th	is BREL Compliance Report.			
Signed:	Assessor ID:			
Name:	Date:			
b. Client Declaration				
This declaration by the client is confirmation that the dwelli according to the specifications set out in this BREL Compli evidence of key stages, as described in 11.2, has been pro	ance Report, and that photographic			
Signed:	Organisation:			
Name:	Date:			

Approved Document L1 2021 Edition, England assessed by Array SAP 10 program, Array

Date: Sat 16 Mar 2024 13:25:33

Project Information				
Assessed By	Giovanni Maurizi	Building Type	Flat, Semi-detached	
OCDEA Registration	EES/022694	Assessment Date	2024-03-16	

Dwelling Details			
Assessment Type	As built	Total Floor Area	62 m ²
Site Reference	Flat 14	Plot Reference	Flat 14 Be Green
Address			

Client Details		
Name	Abbas Datoo	
Company	n/a	
Address	1a , Croydon, CR2 6EA	

This report covers items included within the SAP calculations. It is not a complete report of regulations compliance.

1a Target emission rate and dwelling emission rate					
Fuel for main heating system	Electricity				
Target carbon dioxide emission rate	12.83 kgCO ₂ /m ²				
Dwelling carbon dioxide emission rate	2.93 kgCO ₂ /m ²	OK			
1b Target primary energy rate and dwelling primary ener	1b Target primary energy rate and dwelling primary energy				
Target primary energy	68.44 kWh _{PE} /m ²				
Dwelling primary energy	30.25 kWh _{PE} /m ²	OK			
1c Target fabric energy efficiency and dwelling fabric energy efficiency					
Target fabric energy efficiency	29.0 kWh/m ²				
Dwelling fabric energy efficiency	26.9 kWh/m ²	OK			

2a Fabric U-values					
Element	Maximum permitted average U-Value [W/m²K]	Dwelling average U-Value [W/m²K]	Element with highest individual U-Value		
External walls	0.26	0.11	Walls (1) (0.12)	OK	
Party walls	0.2	0	Party Wall (1) (0)	N/A	
Curtain walls	1.6	0	N/A	N/A	
Floors	0.18	N/A	N/A	N/A	
Roofs	0.16	N/A	N/A	N/A	
Windows, doors, and roof windows	1.6	0.9	West Windows/Door (0.9)	OK	
Rooflights	2.2	N/A	N/A	N/A	

2b Envelope elements (better than typically expected values are flagged with a subsequent (!))				
Name	Net area [m ²]	U-Value [W/m ² K]		
Exposed wall: Walls (1)	7.34	0.12 (!)		
Sheltered wall: Walls (2)	27.09	0.11 (!)		
Party wall: Party Wall (1)	61.05	0 (!)		

2c Openings (better than typically expected values are flagged with a subsequent (!))					
Name	Area [m ²]	Orientation	Frame factor	U-Value [W/m ² K]	
West Windows/Door, Glazinf	7	West	0.7	0.9 (!)	
Windows/Door					
West Windows/Door, Glazinf	6.25	West	0.7	0.9 (!)	
Windows/Door					
West Windows/Door, Glazinf	6.5	West	0.7	0.9 (!)	
Windows/Door					

2d Thermal bridging (better than typically expected values are flagged with a subsequent (!))						
Building part 1 -	Main Dwelling: Thermal bridging ca	alculated from linear thermal transm	ittances for each	junction		
Main element						
External wall	E1: Steel lintel with perforated steel base plate	Government-approved scheme	0.5			

Main element	Junction detail	Source	Psi value [W/mK]	Drawing / reference
External wall	E3: Sill	Government-approved scheme	0.04	
External wall	E4: Jamb	Government-approved scheme	0.05	
External wall	E7: Party floor between dwellings (in blocks of flats)	Government-approved scheme	0.07	
External wall	E16: Corner (normal)	Government-approved scheme	0.09	
External wall	E18: Party wall between dwellings	Government-approved scheme	0.06	

3 Air permeability (better than typically expected values are flagged with a subsequent (!))			
Maximum permitted air permeability at 50Pa	8 m ³ /hm ²		
Dwelling air permeability at 50Pa	4 m ³ /hm ² , Measured value	OK	
Air permeability test certificate reference			

4 Space heating		
Main heating system 1: Heat pump with radiators or underfloor heating - Electricity		
Efficiency	263.8%	
Emitter type	Radiators	
Flow temperature	45°C	
System type	Heat Pump	
Manufacturer	Grant Engineering (UK) Ltd	
Model	AERONA3	
Commissioning		
Secondary heating system: N/A		
Fuel	N/A	
Efficiency	N/A	
Commissioning		

5 Hot water		
Cylinder/store - type: Cylinder		
Capacity	200 litres	
Declared heat loss	1.65 kWh/day	
Primary pipework insulated	Yes	
Manufacturer		
Model		
Commissioning		
Waste water heat recovery system 1 - type: N/A		
Efficiency		
Manufacturer		
Model		

6 Controls		
Main heating 1 - type: Time and temperature zone control by arrangement of plumbing and electrical services		
Function		
Ecodesign class		
Manufacturer		
Model		
Water heating - type: Cylinder thermostat and HW separately timed		
Manufacturer		
Model		

7 Lighting		
Minimum permitted light source efficacy	75 lm/W	
Lowest light source efficacy	75 lm/W	OK
External lights control	N/A	

8 Mechanical ventilation		
System type: N/A		
Maximum permitted specific fan power	N/A	
Specific fan power	N/A	N/A
Minimum permitted heat recovery	N/A	
efficiency		
Heat recovery efficiency	N/A	N/A
Manufacturer/Model		
Commissioning		

9 Local generation		
Technology type: Photovoltaic system		
Peak power	0.75 kWp	
Orientation	South	
Pitch	30°	
Overshading	None or very little	
Manufacturer		
MCS certificate		
10 Heat networks		
N/A		
11 Supporting documentary evidence		
Documentary evidence identified in 11.1	and 11.2 is needed to confirm the data values used for any	
· ·	eclarations made, and tests performed as reflected in this	
"As built" BREL Compliance Report are of	correct.	
11.1 SAP Conventions, Appendix 1 (doc	cumentary evidence) schedules the minimum	
documentary evidence required.		
11.2 Indicative photographic evidence of	f key stages during construction (guidance within Approved	
	B) that confirms the products identified in this BREL	
	dwelling, and workmanship is of sufficient quality to support	
the calculated values claimed in 2a		
12 Declarations		
12 Declarations		
a. Assessor Declaration	infirmation that the contents of this RREL Compliance Penert	
a. Assessor Declaration This declaration by the assessor is co	nfirmation that the contents of this BREL Compliance Report	
a. Assessor Declaration This declaration by the assessor is coare a true and accurate reflection bas	ed upon the design and construction information submitted for	
a. Assessor Declaration This declaration by the assessor is coare a true and accurate reflection bas this dwelling for the purpose of carrying the company of the purpose of the purpose of carrying the company of the purpose of the company o	ed upon the design and construction information submitted for ago out the assessment, and that the supporting documentary	
a. Assessor Declaration This declaration by the assessor is co are a true and accurate reflection bas this dwelling for the purpose of carryir evidence (identified in 11.1 and 11.2)	ed upon the design and construction information submitted for ng out the assessment, and that the supporting documentary pursuant to Part L of the Building Regulations 2010 (as	
a. Assessor Declaration This declaration by the assessor is co are a true and accurate reflection bas this dwelling for the purpose of carryir evidence (identified in 11.1 and 11.2)	ed upon the design and construction information submitted for ago out the assessment, and that the supporting documentary	
a. Assessor Declaration This declaration by the assessor is co are a true and accurate reflection bas this dwelling for the purpose of carryir evidence (identified in 11.1 and 11.2)	ed upon the design and construction information submitted for ng out the assessment, and that the supporting documentary pursuant to Part L of the Building Regulations 2010 (as	
a. Assessor Declaration This declaration by the assessor is coare a true and accurate reflection bas this dwelling for the purpose of carrying evidence (identified in 11.1 and 11.2) amended) has been reviewed in the co	ed upon the design and construction information submitted for any out the assessment, and that the supporting documentary pursuant to Part L of the Building Regulations 2010 (as ourse of preparing this BREL Compliance Report.	
a. Assessor Declaration This declaration by the assessor is co are a true and accurate reflection bas this dwelling for the purpose of carryir evidence (identified in 11.1 and 11.2)	ed upon the design and construction information submitted for ng out the assessment, and that the supporting documentary pursuant to Part L of the Building Regulations 2010 (as	
a. Assessor Declaration This declaration by the assessor is coare a true and accurate reflection bas this dwelling for the purpose of carrying evidence (identified in 11.1 and 11.2) amended) has been reviewed in the co	ed upon the design and construction information submitted for any out the assessment, and that the supporting documentary pursuant to Part L of the Building Regulations 2010 (as ourse of preparing this BREL Compliance Report.	
a. Assessor Declaration This declaration by the assessor is coare a true and accurate reflection bas this dwelling for the purpose of carrying evidence (identified in 11.1 and 11.2) amended) has been reviewed in the co	ed upon the design and construction information submitted for any out the assessment, and that the supporting documentary pursuant to Part L of the Building Regulations 2010 (as ourse of preparing this BREL Compliance Report. Assessor ID:	
a. Assessor Declaration This declaration by the assessor is coare a true and accurate reflection bas this dwelling for the purpose of carrying evidence (identified in 11.1 and 11.2) amended) has been reviewed in the co	ed upon the design and construction information submitted for any out the assessment, and that the supporting documentary pursuant to Part L of the Building Regulations 2010 (as ourse of preparing this BREL Compliance Report.	
a. Assessor Declaration This declaration by the assessor is coare a true and accurate reflection bas this dwelling for the purpose of carrying evidence (identified in 11.1 and 11.2) amended) has been reviewed in the cost	ed upon the design and construction information submitted for any out the assessment, and that the supporting documentary pursuant to Part L of the Building Regulations 2010 (as ourse of preparing this BREL Compliance Report. Assessor ID:	
a. Assessor Declaration This declaration by the assessor is coare a true and accurate reflection bas this dwelling for the purpose of carrying evidence (identified in 11.1 and 11.2) amended) has been reviewed in the co	ed upon the design and construction information submitted for any out the assessment, and that the supporting documentary pursuant to Part L of the Building Regulations 2010 (as ourse of preparing this BREL Compliance Report. Assessor ID: Date:	
a. Assessor Declaration This declaration by the assessor is coare a true and accurate reflection bas this dwelling for the purpose of carrying evidence (identified in 11.1 and 11.2) amended) has been reviewed in the cost Signed: Name: b. Client Declaration This declaration by the client is confirmation.	ed upon the design and construction information submitted for any out the assessment, and that the supporting documentary pursuant to Part L of the Building Regulations 2010 (as ourse of preparing this BREL Compliance Report. Assessor ID: Date:	
a. Assessor Declaration This declaration by the assessor is considered are a true and accurate reflection based this dwelling for the purpose of carrying evidence (identified in 11.1 and 11.2) amended) has been reviewed in the considered. Signed: Name: b. Client Declaration This declaration by the client is confirmated according to the specifications set out.	ed upon the design and construction information submitted for ag out the assessment, and that the supporting documentary pursuant to Part L of the Building Regulations 2010 (as ourse of preparing this BREL Compliance Report. Assessor ID: Date: mation that the dwelling has been constructed and completed in this BREL Compliance Report, and that photographic	
a. Assessor Declaration This declaration by the assessor is considered are a true and accurate reflection based this dwelling for the purpose of carrying evidence (identified in 11.1 and 11.2) amended) has been reviewed in the considered. Signed: Name: b. Client Declaration This declaration by the client is confirmated according to the specifications set out.	ed upon the design and construction information submitted for any out the assessment, and that the supporting documentary pursuant to Part L of the Building Regulations 2010 (as ourse of preparing this BREL Compliance Report. Assessor ID: Date:	
a. Assessor Declaration This declaration by the assessor is considered are a true and accurate reflection based this dwelling for the purpose of carrying evidence (identified in 11.1 and 11.2) amended) has been reviewed in the considered. Signed: Name: b. Client Declaration This declaration by the client is confirmated according to the specifications set out.	ed upon the design and construction information submitted for ag out the assessment, and that the supporting documentary pursuant to Part L of the Building Regulations 2010 (as ourse of preparing this BREL Compliance Report. Assessor ID: Date: mation that the dwelling has been constructed and completed in this BREL Compliance Report, and that photographic	
a. Assessor Declaration This declaration by the assessor is coare a true and accurate reflection bas this dwelling for the purpose of carrying evidence (identified in 11.1 and 11.2) amended) has been reviewed in the coarsesses. Signed: Name: b. Client Declaration This declaration by the client is confirmaccording to the specifications set out evidence of key stages, as described	ed upon the design and construction information submitted for ag out the assessment, and that the supporting documentary pursuant to Part L of the Building Regulations 2010 (as ourse of preparing this BREL Compliance Report. Assessor ID: Date: mation that the dwelling has been constructed and completed in this BREL Compliance Report, and that photographic in 11.2, has been provided to the Assessor for this dwelling.	
a. Assessor Declaration This declaration by the assessor is coare a true and accurate reflection bas this dwelling for the purpose of carrying evidence (identified in 11.1 and 11.2) amended) has been reviewed in the coare. Signed: Name: b. Client Declaration This declaration by the client is confirmaccording to the specifications set out.	ed upon the design and construction information submitted for ag out the assessment, and that the supporting documentary pursuant to Part L of the Building Regulations 2010 (as ourse of preparing this BREL Compliance Report. Assessor ID: Date: mation that the dwelling has been constructed and completed in this BREL Compliance Report, and that photographic	

Date:

Name:

Approved Document L1 2021 Edition, England assessed by Array SAP 10 program, Array

Date: Sat 16 Mar 2024 13:25:33

Project Information			
Assessed By	Giovanni Maurizi	Building Type	Flat, Semi-detached
OCDEA Registration	EES/022694	Assessment Date	2024-03-16

Dwelling Details			
Assessment Type	As built	Total Floor Area	62 m ²
Site Reference	Flat 14	Plot Reference	Flat 14 Be Lean
Address			•

Client Details	
Name	Abbas Datoo
Company	n/a
Address	1a , Croydon, CR2 6EA

This report covers items included within the SAP calculations. It is not a complete report of regulations compliance.

1a Target emission rate and dwelling emission i	rate	
Fuel for main heating system	Electricity	
Target carbon dioxide emission rate	12.83 kgCO ₂ /m ²	
Dwelling carbon dioxide emission rate	4.3 kgCO ₂ /m ²	OK
1b Target primary energy rate and dwelling prim	nary energy	
Target primary energy	68.44 kWh _{PE} /m ²	
Dwelling primary energy	45.55 kWh _{PE} /m ²	OK
1c Target fabric energy efficiency and dwelling	fabric energy efficiency	
Target fabric energy efficiency	29.0 kWh/m²	
Dwelling fabric energy efficiency	26.9 kWh/m ²	OK

2a Fabric U-values				
Element	Maximum permitted average U-Value [W/m²K]	Dwelling average U-Value [W/m²K]	Element with highest individual U-Value	
External walls	0.26	0.11	Walls (1) (0.12)	OK
Party walls	0.2	0	Party Wall (1) (0)	N/A
Curtain walls	1.6	0	N/A	N/A
Floors	0.18	N/A	N/A	N/A
Roofs	0.16	N/A	N/A	N/A
Windows, doors,	1.6	0.9	West Windows/Door (0.9)	OK
and roof windows				
Rooflights	2.2	N/A	N/A	N/A

2b Envelope elements (better than typically expected values are flagged with a subsequent (!))		
Name	Net area [m ²]	U-Value [W/m ² K]
Exposed wall: Walls (1)	7.34	0.12 (!)
Sheltered wall: Walls (2)	27.09	0.11 (!)
Party wall: Party Wall (1)	61.05	0 (!)

2c Openings (better than typically exp	c Openings (better than typically expected values are flagged with a subsequent (!))			
Name	Area [m ²]	Orientation	Frame factor	U-Value [W/m ² K]
West Windows/Door, Glazinf	7	West	0.7	0.9 (!)
Windows/Door				
West Windows/Door, Glazinf	6.25	West	0.7	0.9 (!)
Windows/Door				
West Windows/Door, Glazinf	6.5	West	0.7	0.9 (!)
Windows/Door				

	2d Thermal bridging (better than typically expected values are flagged with a subsequent (!))			
Building part 1 -	Building part 1 - Main Dwelling: Thermal bridging calculated from linear thermal transmittances for each junction			junction
Main element	Junction detail	Source	Psi value [W/mK]	Drawing / reference
External wall	E1: Steel lintel with perforated steel base plate	Government-approved scheme	0.5	

Main element	Junction detail	Source	Psi value	Drawing /
			[W/mK]	reference
External wall	E3: Sill	Government-approved scheme	0.04	
External wall	E4: Jamb	Government-approved scheme	0.05	
External wall	E7: Party floor between dwellings	Government-approved scheme	0.07	
	(in blocks of flats)			
External wall	E16: Corner (normal)	Government-approved scheme	0.09	
External wall	E18: Party wall between dwellings	Government-approved scheme	0.06	

3 Air permeability (better than typically expected values are flagged with a subsequent (!))		
Maximum permitted air permeability at 50Pa	8 m ³ /hm ²	
Dwelling air permeability at 50Pa	4 m ³ /hm ² , Measured value	OK
Air permeability test certificate reference		·

4 Space heating		
Main heating system 1: Heat pump with	radiators or underfloor heating - Electricity	
Efficiency	263.8%	
Emitter type	Radiators	
Flow temperature	45°C	
System type	Heat Pump	
Manufacturer	Grant Engineering (UK) Ltd	
Model	AERONA3	
Commissioning		
Secondary heating system: N/A		
Fuel	N/A	
Efficiency	N/A	
Commissioning		

5 Hot water		
Cylinder/store - type: Cylinder		
Capacity	200 litres	
Declared heat loss	1.65 kWh/day	
Primary pipework insulated	Yes	
Manufacturer		
Model		
Commissioning		
Waste water heat recovery system 1 - type: N/A		
Efficiency		
Manufacturer		
Model		

6 Controls	
Main heating 1 - type: Time and tempera	ature zone control by arrangement of plumbing and electrical services
Function	
Ecodesign class	
Manufacturer	
Model	
Water heating - type: Cylinder thermostat and HW separately timed	
Manufacturer	
Model	

7 Lighting		
Minimum permitted light source efficacy	75 lm/W	
Lowest light source efficacy	75 lm/W	OK
External lights control	N/A	

8 Mechanical ventilation		
System type: N/A		
Maximum permitted specific fan power	N/A	
Specific fan power	N/A	N/A
Minimum permitted heat recovery	N/A	
efficiency		
Heat recovery efficiency	N/A	N/A
Manufacturer/Model		
Commissioning		

9 Local generation

N/A
10 Heat networks
N/A
11 Supporting documentary evidence

Documentary evidence identified in 11.1 and 11.2 is needed to confirm the data values used for any calculations undertaken, manufacturer declarations made, and tests performed as reflected in this "As built" BREL Compliance Report are correct.

- 11.1 SAP Conventions, Appendix 1 (documentary evidence) schedules the minimum documentary evidence required.
- 11.2 Indicative photographic evidence of key stages during construction (guidance within Approved Document L, Volume 1 Appendix B) that confirms the products identified in this BREL Compliance Report are used in this dwelling, and workmanship is of sufficient quality to support the calculated values claimed in 2a to 2d.

the calculated values claimed in 2a to 2d.			
12 Declarations			
a. Assessor Declaration			
This declaration by the assessor is confirmation that the contents of this BREL Compliance Report are a true and accurate reflection based upon the design and construction information submitted for this dwelling for the purpose of carrying out the assessment, and that the supporting documentary evidence (identified in 11.1 and 11.2) pursuant to Part L of the Building Regulations 2010 (as amended) has been reviewed in the course of preparing this BREL Compliance Report.			
Signed:	Assessor ID:		
Name:	Date:		
b. Client Declaration			
This declaration by the client is confirmation that the dwelling has been constructed and completed according to the specifications set out in this BREL Compliance Report, and that photographic evidence of key stages, as described in 11.2, has been provided to the Assessor for this dwelling.			
Signed:	Organisation:		
Name: Date:			

Approved Document L1 2021 Edition, England assessed by Array SAP 10 program, Array

Date: Sat 16 Mar 2024 13:25:34

Project Information			
Assessed By	Giovanni Maurizi	Building Type	Flat, Semi-detached
OCDEA Registration	EES/022694	Assessment Date	2024-03-16

Dwelling Details			
Assessment Type	As built	Total Floor Area	62 m ²
Site Reference	Flat 15	Plot Reference	Flat 15 Baseline
Address			

Client Details	
Name	Abbas Datoo
Company	n/a
Address	1a , Croydon, CR2 6EA

This report covers items included within the SAP calculations. It is not a complete report of regulations compliance.

1a Target emission rate and dwelling emission	rate	
Fuel for main heating system	Electricity	
Target carbon dioxide emission rate	12.65 kgCO ₂ /m ²	
Dwelling carbon dioxide emission rate	5.35 kgCO ₂ /m ²	OK
1b Target primary energy rate and dwelling primary energy		
Target primary energy	67.52 kWh _{PE} /m ²	
Dwelling primary energy	56.21 kWh _{PE} /m ²	OK
1c Target fabric energy efficiency and dwelling fabric energy efficiency		
Target fabric energy efficiency	28.2 kWh/m ²	
Dwelling fabric energy efficiency	45.4 kWh/m ²	FAIL

2a Fabric U-values				
Element	Maximum permitted average U-Value [W/m²K]	Dwelling average U-Value [W/m²K]	Element with highest individual U-Value	
External walls	0.26	0.23	Walls (1) (0.26)	OK
Party walls	0.2	0	Party Wall (1) (0)	N/A
Curtain walls	1.6	0	N/A	N/A
Floors	0.18	N/A	N/A	N/A
Roofs	0.16	N/A	N/A	N/A
Windows, doors,	1.6	1.6	West Windows/Door (1.6)	OK
and roof windows				
Rooflights	2.2	N/A	N/A	N/A

2b Envelope elements (better than typically expected values are flagged with a subsequent (!))		
Name	Net area [m ²]	U-Value [W/m ² K]
Exposed wall: Walls (1)	7.34	0.26
Sheltered wall: Walls (2)	27.09	0.22
Party wall: Party Wall (1)	61.05	0 (!)

2c Openings (better than typically expected values are flagged with a subsequent (!))				
Name	Area [m ²]	Orientation	Frame factor	U-Value [W/m ² K]
West Windows/Door, Glazinf	7	West	0.7	1.6
Windows/Door				
West Windows/Door, Glazinf	6.25	West	0.7	1.6
Windows/Door				
West Windows/Door, Glazinf	6.5	West	0.7	1.6
Windows/Door				

2d Thermal bridging (better than typically expected values are flagged with a subsequent (!))		
Building part 1 - Main Dwelling: SAP default y-value (0.2 W/m²K) used for thermal bridging		

3 Air permeability (better than typically expected values are flagged with a subsequent (!))		
Maximum permitted air permeability at 50Pa	8 m ³ /hm ²	
Dwelling air permeability at 50Pa	8 m ³ /hm ² , Measured value	OK
Air permeability test certificate reference		

4 Space heating			
Main heating system 1: Heat	Main heating system 1: Heat pump with radiators or underfloor heating - Electricity		
Efficiency	266.1%		
Emitter type	Radiators		
Flow temperature	45°C		
System type	Heat Pump		
Manufacturer	Grant Engineering (UK) Ltd		
Model	AERONA3		
Commissioning			
Secondary heating system: N	Secondary heating system: N/A		
Fuel	N/A		
Efficiency	N/A		
Commissioning			
5 Hot water			
Cylinder/store - type: Cylinder			
Canacity	200 litros		

5 Hot water		
Cylinder/store - type: Cylinder		
Capacity	200 litres	
Declared heat loss	1.65 kWh/day	
Primary pipework insulated	Yes	
Manufacturer		
Model		
Commissioning		
Waste water heat recovery system 1 - type: N/A		
Efficiency		
Manufacturer		
Model		

6 Controls		
Main heating 1 - type: Time and temperature zone control by arrangement of plumbing and electrical services		
Function		
Ecodesign class		
Manufacturer		
Model		
Water heating - type: Cylinder thermostat and HW separately timed		
Manufacturer		
Model		

7 Lighting		
Minimum permitted light source efficacy	75 lm/W	
Lowest light source efficacy	75 lm/W	OK
External lights control	N/A	

8 Mechanical ventilation				
System type: N/A				
Maximum permitted specific fan power	N/A			
Specific fan power	N/A	N/A		
Minimum permitted heat recovery	N/A			
efficiency				
Heat recovery efficiency	N/A	N/A		
Manufacturer/Model				
Commissioning				

9 Local generation N/A

10 Heat networks N/A

Documentary evidence Documentary evidence identified in 11.1 and 11.2 is needed to confirm the data values used for any calculations undertaken, manufacturer declarations made, and tests performed as reflected in this "As built" BREL Compliance Report are correct. 11.1 SAP Conventions, Appendix 1 (documentary evidence) schedules the minimum documentary evidence required.

11.2 Indicative photographic evidence of key stages during construction (guidance within Approved Document L, Volume 1 – Appendix B) that confirms the products identified in this BREL Compliance Report are used in this dwelling, and workmanship is of sufficient quality to support the calculated values claimed in 2a to 2d.

12 Declarations		
a. Assessor Declaration		
This declaration by the assessor is confirmation that the contents of this BREL Compliance Report are a true and accurate reflection based upon the design and construction information submitted for this dwelling for the purpose of carrying out the assessment, and that the supporting documentary evidence (identified in 11.1 and 11.2) pursuant to Part L of the Building Regulations 2010 (as amended) has been reviewed in the course of preparing this BREL Compliance Report.		
Signed:	Assessor ID:	
Name:	Date:	
b. Client Declaration		
This declaration by the client is confirmation that the dwelling according to the specifications set out in this BREL Complievidence of key stages, as described in 11.2, has been pro-	ance Report, and that photographic	
Signed:	Organisation:	
Name:	Date:	

Approved Document L1 2021 Edition, England assessed by Array SAP 10 program, Array

Date: Sat 16 Mar 2024 13:25:33

Project Information				
Assessed By	Giovanni Maurizi	Building Type	Flat, Semi-detached	
OCDEA Registration	EES/022694	Assessment Date	2024-03-16	

Dwelling Details			
Assessment Type	As built	Total Floor Area	62 m ²
Site Reference	Flat 15	Plot Reference	Flat 15 Be Green
Address			

Client Details	
Name	Abbas Datoo
Company	n/a
Address	1a , Croydon, CR2 6EA

This report covers items included within the SAP calculations. It is not a complete report of regulations compliance.

1a Target emission rate and dwelling emission rate				
Fuel for main heating system	Electricity			
Target carbon dioxide emission rate	12.83 kgCO ₂ /m ²			
Dwelling carbon dioxide emission rate	2.93 kgCO ₂ /m ²	OK		
1b Target primary energy rate and dwelling primary energy				
Target primary energy	68.44 kWh _{PE} /m ²			
Dwelling primary energy	30.25 kWh _{PE} /m ²	OK		
1c Target fabric energy efficiency and dwelling fabric energy efficiency				
Target fabric energy efficiency	29.0 kWh/m²			
Dwelling fabric energy efficiency	26.9 kWh/m ²	OK		

2a Fabric U-values					
Element	Maximum permitted average U-Value [W/m²K]	Dwelling average U-Value [W/m²K]	Element with highest individual U-Value		
External walls	0.26	0.11	Walls (1) (0.12)	OK	
Party walls	0.2	0	Party Wall (1) (0)	N/A	
Curtain walls	1.6	0	N/A	N/A	
Floors	0.18	N/A	N/A	N/A	
Roofs	0.16	N/A	N/A	N/A	
Windows, doors,	1.6	0.9	West Windows/Door (0.9)	OK	
and roof windows					
Rooflights	2.2	N/A	N/A	N/A	

2b Envelope elements (better than typically expected values are flagged with a subsequent (!))				
Name	Net area [m ²]	U-Value [W/m ² K]		
Exposed wall: Walls (1)	7.34	0.12 (!)		
Sheltered wall: Walls (2)	27.09	0.11 (!)		
Party wall: Party Wall (1)	61.05	0 (!)		

2c Openings (better than typically expected values are flagged with a subsequent (!))					
Name	Area [m ²]	Orientation	Frame factor	U-Value [W/m ² K]	
West Windows/Door, Glazinf	7	West	0.7	0.9 (!)	
Windows/Door					
West Windows/Door, Glazinf	6.25	West	0.7	0.9 (!)	
Windows/Door					
West Windows/Door, Glazinf	6.5	West	0.7	0.9 (!)	
Windows/Door					

2d Thermal bridging (better than typically expected values are flagged with a subsequent (!))					
Building part 1 -	Main Dwelling: Thermal bridging ca	alculated from linear thermal transm	ittances for each	junction	
Main element Junction detail Source Psi value Drawing / IW/mK1 reference					
External wall	E1: Steel lintel with perforated steel base plate	Government-approved scheme	0.5		

Main element	Junction detail	Source	Psi value [W/mK]	Drawing / reference
External wall	E3: Sill	Government-approved scheme	0.04	
External wall	E4: Jamb	Government-approved scheme	0.05	
External wall	E7: Party floor between dwellings (in blocks of flats)	Government-approved scheme	0.07	
External wall	E16: Corner (normal)	Government-approved scheme	0.09	
External wall	E18: Party wall between dwellings	Government-approved scheme	0.06	

3 Air permeability (better than typically expected values are flagged with a subsequent (!))			
Maximum permitted air permeability at 50Pa	8 m ³ /hm ²		
Dwelling air permeability at 50Pa	4 m ³ /hm ² , Measured value	OK	
Air permeability test certificate reference		·	

4 Space heating		
Main heating system 1: Heat pump with radiators or underfloor heating - Electricity		
Efficiency	263.8%	
Emitter type	Radiators	
Flow temperature	45°C	
System type	Heat Pump	
Manufacturer	Grant Engineering (UK) Ltd	
Model	AERONA3	
Commissioning		
Secondary heating system: N/A		
Fuel	N/A	
Efficiency	N/A	
Commissioning		

5 Hot water		
Cylinder/store - type: Cylinder		
Capacity	200 litres	
Declared heat loss	1.65 kWh/day	
Primary pipework insulated	Yes	
Manufacturer		
Model		
Commissioning		
Waste water heat recovery system 1 - type: N/A		
Efficiency		
Manufacturer		
Model		

6 Controls		
Main heating 1 - type: Time and temperature zone control by arrangement of plumbing and electrical services		
Function		
Ecodesign class		
Manufacturer		
Model		
Water heating - type: Cylinder thermostat and HW separately timed		
Manufacturer		
Model		

7 Lighting		
Minimum permitted light source efficacy	75 lm/W	
Lowest light source efficacy	75 lm/W	OK
External lights control	N/A	

8 Mechanical ventilation		
System type: N/A		
Maximum permitted specific fan power	N/A	
Specific fan power	N/A	N/A
Minimum permitted heat recovery	N/A	
efficiency		
Heat recovery efficiency	N/A	N/A
Manufacturer/Model		
Commissioning		

9 Local generation		
Technology type: Photovoltaic system		
Peak power	0.75 kWp	
Orientation	South	
Pitch	30°	
Overshading	None or very little	
Manufacturer		
MCS certificate		
10 Heat networks		
N/A		
11 Supporting documentary evidence		
Documentary evidence identified in 11.1	and 11.2 is needed to confirm the data values used for any	
· ·	eclarations made, and tests performed as reflected in this	
"As built" BREL Compliance Report are of	correct.	
11.1 SAP Conventions, Appendix 1 (doc	cumentary evidence) schedules the minimum	
documentary evidence required.		
11.2 Indicative photographic evidence of	f key stages during construction (guidance within Approved	
	B) that confirms the products identified in this BREL	
	dwelling, and workmanship is of sufficient quality to support	
the calculated values claimed in 2a		
12 Declarations		
12 Declarations		
a. Assessor Declaration	infirmation that the contents of this RREL Compliance Penert	
a. Assessor Declaration This declaration by the assessor is co	nfirmation that the contents of this BREL Compliance Report	
a. Assessor Declaration This declaration by the assessor is coare a true and accurate reflection bas	ed upon the design and construction information submitted for	
a. Assessor Declaration This declaration by the assessor is coare a true and accurate reflection bas this dwelling for the purpose of carrying the company of the purpose of the purpose of carrying the company of the purpose of the company o	ed upon the design and construction information submitted for ago out the assessment, and that the supporting documentary	
a. Assessor Declaration This declaration by the assessor is co are a true and accurate reflection bas this dwelling for the purpose of carryir evidence (identified in 11.1 and 11.2)	ed upon the design and construction information submitted for ng out the assessment, and that the supporting documentary pursuant to Part L of the Building Regulations 2010 (as	
a. Assessor Declaration This declaration by the assessor is co are a true and accurate reflection bas this dwelling for the purpose of carryir evidence (identified in 11.1 and 11.2)	ed upon the design and construction information submitted for ago out the assessment, and that the supporting documentary	
a. Assessor Declaration This declaration by the assessor is co are a true and accurate reflection bas this dwelling for the purpose of carryir evidence (identified in 11.1 and 11.2)	ed upon the design and construction information submitted for ng out the assessment, and that the supporting documentary pursuant to Part L of the Building Regulations 2010 (as	
a. Assessor Declaration This declaration by the assessor is coare a true and accurate reflection bas this dwelling for the purpose of carrying evidence (identified in 11.1 and 11.2) amended) has been reviewed in the co	ed upon the design and construction information submitted for any out the assessment, and that the supporting documentary pursuant to Part L of the Building Regulations 2010 (as ourse of preparing this BREL Compliance Report.	
a. Assessor Declaration This declaration by the assessor is co are a true and accurate reflection bas this dwelling for the purpose of carryir evidence (identified in 11.1 and 11.2)	ed upon the design and construction information submitted for ng out the assessment, and that the supporting documentary pursuant to Part L of the Building Regulations 2010 (as	
a. Assessor Declaration This declaration by the assessor is coare a true and accurate reflection bas this dwelling for the purpose of carrying evidence (identified in 11.1 and 11.2) amended) has been reviewed in the co	ed upon the design and construction information submitted for any out the assessment, and that the supporting documentary pursuant to Part L of the Building Regulations 2010 (as ourse of preparing this BREL Compliance Report.	
a. Assessor Declaration This declaration by the assessor is coare a true and accurate reflection bas this dwelling for the purpose of carrying evidence (identified in 11.1 and 11.2) amended) has been reviewed in the co	ed upon the design and construction information submitted for any out the assessment, and that the supporting documentary pursuant to Part L of the Building Regulations 2010 (as ourse of preparing this BREL Compliance Report. Assessor ID:	
a. Assessor Declaration This declaration by the assessor is coare a true and accurate reflection bas this dwelling for the purpose of carrying evidence (identified in 11.1 and 11.2) amended) has been reviewed in the co	ed upon the design and construction information submitted for any out the assessment, and that the supporting documentary pursuant to Part L of the Building Regulations 2010 (as ourse of preparing this BREL Compliance Report.	
a. Assessor Declaration This declaration by the assessor is coare a true and accurate reflection bas this dwelling for the purpose of carrying evidence (identified in 11.1 and 11.2) amended) has been reviewed in the cost	ed upon the design and construction information submitted for any out the assessment, and that the supporting documentary pursuant to Part L of the Building Regulations 2010 (as ourse of preparing this BREL Compliance Report. Assessor ID:	
a. Assessor Declaration This declaration by the assessor is coare a true and accurate reflection bas this dwelling for the purpose of carrying evidence (identified in 11.1 and 11.2) amended) has been reviewed in the co	ed upon the design and construction information submitted for any out the assessment, and that the supporting documentary pursuant to Part L of the Building Regulations 2010 (as ourse of preparing this BREL Compliance Report. Assessor ID: Date:	
a. Assessor Declaration This declaration by the assessor is coare a true and accurate reflection bas this dwelling for the purpose of carrying evidence (identified in 11.1 and 11.2) amended) has been reviewed in the cost Signed: Name: b. Client Declaration This declaration by the client is confirmation.	ed upon the design and construction information submitted for any out the assessment, and that the supporting documentary pursuant to Part L of the Building Regulations 2010 (as ourse of preparing this BREL Compliance Report. Assessor ID: Date:	
a. Assessor Declaration This declaration by the assessor is considered are a true and accurate reflection based this dwelling for the purpose of carrying evidence (identified in 11.1 and 11.2) amended) has been reviewed in the considered. Signed: Name: b. Client Declaration This declaration by the client is confirmated according to the specifications set out.	ed upon the design and construction information submitted for ag out the assessment, and that the supporting documentary pursuant to Part L of the Building Regulations 2010 (as ourse of preparing this BREL Compliance Report. Assessor ID: Date: mation that the dwelling has been constructed and completed in this BREL Compliance Report, and that photographic	
a. Assessor Declaration This declaration by the assessor is considered are a true and accurate reflection based this dwelling for the purpose of carrying evidence (identified in 11.1 and 11.2) amended) has been reviewed in the considered. Signed: Name: b. Client Declaration This declaration by the client is confirmated according to the specifications set out.	ed upon the design and construction information submitted for any out the assessment, and that the supporting documentary pursuant to Part L of the Building Regulations 2010 (as ourse of preparing this BREL Compliance Report. Assessor ID: Date:	
a. Assessor Declaration This declaration by the assessor is considered are a true and accurate reflection based this dwelling for the purpose of carrying evidence (identified in 11.1 and 11.2) amended) has been reviewed in the considered. Signed: Name: b. Client Declaration This declaration by the client is confirmated according to the specifications set out.	ed upon the design and construction information submitted for ag out the assessment, and that the supporting documentary pursuant to Part L of the Building Regulations 2010 (as ourse of preparing this BREL Compliance Report. Assessor ID: Date: mation that the dwelling has been constructed and completed in this BREL Compliance Report, and that photographic	
a. Assessor Declaration This declaration by the assessor is coare a true and accurate reflection bas this dwelling for the purpose of carrying evidence (identified in 11.1 and 11.2) amended) has been reviewed in the coarsesses. Signed: Name: b. Client Declaration This declaration by the client is confirmaccording to the specifications set out evidence of key stages, as described	ed upon the design and construction information submitted for ag out the assessment, and that the supporting documentary pursuant to Part L of the Building Regulations 2010 (as ourse of preparing this BREL Compliance Report. Assessor ID: Date: mation that the dwelling has been constructed and completed in this BREL Compliance Report, and that photographic in 11.2, has been provided to the Assessor for this dwelling.	
a. Assessor Declaration This declaration by the assessor is coare a true and accurate reflection bas this dwelling for the purpose of carrying evidence (identified in 11.1 and 11.2) amended) has been reviewed in the coare. Signed: Name: b. Client Declaration This declaration by the client is confirmaccording to the specifications set out.	ed upon the design and construction information submitted for ag out the assessment, and that the supporting documentary pursuant to Part L of the Building Regulations 2010 (as ourse of preparing this BREL Compliance Report. Assessor ID: Date: mation that the dwelling has been constructed and completed in this BREL Compliance Report, and that photographic	

Date:

Name:

Approved Document L1 2021 Edition, England assessed by Array SAP 10 program, Array

Date: Sat 16 Mar 2024 13:25:33

Project Information			
Assessed By	Giovanni Maurizi	Building Type	Flat, Semi-detached
OCDEA Registration	EES/022694	Assessment Date	2024-03-16

Dwelling Details			
Assessment Type	As built	Total Floor Area	62 m ²
Site Reference	Flat 15	Plot Reference	Flat 15 Be Lean
Address		·	•

Client Details	
Name	Abbas Datoo
Company	n/a
Address	1a , Croydon, CR2 6EA

This report covers items included within the SAP calculations. It is not a complete report of regulations compliance.

1a Target emission rate and dwelling emission	rate	
Fuel for main heating system	Electricity	
Target carbon dioxide emission rate	12.83 kgCO ₂ /m ²	
Dwelling carbon dioxide emission rate	4.3 kgCO ₂ /m ²	OK
1b Target primary energy rate and dwelling pri	mary energy	
Target primary energy	68.44 kWh _{PE} /m ²	
Dwelling primary energy	45.55 kWh _{PE} /m ²	OK
1c Target fabric energy efficiency and dwelling	fabric energy efficiency	
Target fabric energy efficiency	29.0 kWh/m ²	
Dwelling fabric energy efficiency	26.9 kWh/m ²	OK

2a Fabric U-values				
Element	Maximum permitted average U-Value [W/m²K]	Dwelling average U-Value [W/m²K]	Element with highest individual U-Value	
External walls	0.26	0.11	Walls (1) (0.12)	OK
Party walls	0.2	0	Party Wall (1) (0)	N/A
Curtain walls	1.6	0	N/A	N/A
Floors	0.18	N/A	N/A	N/A
Roofs	0.16	N/A	N/A	N/A
Windows, doors,	1.6	0.9	West Windows/Door (0.9)	OK
and roof windows				
Rooflights	2.2	N/A	N/A	N/A

2b Envelope elements (better than typically expected values are flagged with a subsequent (!))		
Name	Net area [m ²]	U-Value [W/m ² K]
Exposed wall: Walls (1)	7.34	0.12 (!)
Sheltered wall: Walls (2)	27.09	0.11 (!)
Party wall: Party Wall (1)	61.05	0 (!)

2c Openings (better than typically exp	Openings (better than typically expected values are flagged with a subsequent (!))			
Name	Area [m ²]	Orientation	Frame factor	U-Value [W/m ² K]
West Windows/Door, Glazinf	7	West	0.7	0.9 (!)
Windows/Door				
West Windows/Door, Glazinf	6.25	West	0.7	0.9 (!)
Windows/Door				
West Windows/Door, Glazinf	6.5	West	0.7	0.9 (!)
Windows/Door				

	2d Thermal bridging (better than typically expected values are flagged with a subsequent (!))			
Building part 1 -	Building part 1 - Main Dwelling: Thermal bridging calculated from linear thermal transmittances for each junction			junction
Main element	Junction detail	Source	Psi value [W/mK]	Drawing / reference
External wall	E1: Steel lintel with perforated steel base plate	Government-approved scheme	0.5	

Main element	Junction detail	Source	Psi value	Drawing /
			[W/mK]	reference
External wall	E3: Sill	Government-approved scheme	0.04	
External wall	E4: Jamb	Government-approved scheme	0.05	
External wall	E7: Party floor between dwellings	Government-approved scheme	0.07	
	(in blocks of flats)			
External wall	E16: Corner (normal)	Government-approved scheme	0.09	
External wall	E18: Party wall between dwellings	Government-approved scheme	0.06	

3 Air permeability (better than typically expected values are flagged with a subsequent (!))		
Maximum permitted air permeability at 50Pa	8 m ³ /hm ²	
Dwelling air permeability at 50Pa	4 m ³ /hm ² , Measured value	OK
Air permeability test certificate reference		·

4 Space heating		
Main heating system 1: Heat pump with	radiators or underfloor heating - Electricity	
Efficiency	263.8%	
Emitter type	Radiators	
Flow temperature	45°C	
System type	Heat Pump	
Manufacturer	Grant Engineering (UK) Ltd	
Model	AERONA3	
Commissioning		
Secondary heating system: N/A		
Fuel	N/A	
Efficiency	N/A	
Commissioning		

5 Hot water		
Cylinder/store - type: Cylinder		
Capacity	200 litres	
Declared heat loss	1.65 kWh/day	
Primary pipework insulated	Yes	
Manufacturer		
Model		
Commissioning		
Waste water heat recovery system 1 - type: N/A		
Efficiency		
Manufacturer		
Model		

6 Controls	
Main heating 1 - type: Time and tempera	ature zone control by arrangement of plumbing and electrical services
Function	
Ecodesign class	
Manufacturer	
Model	
Water heating - type: Cylinder thermostat and HW separately timed	
Manufacturer	
Model	

7 Lighting		
Minimum permitted light source efficacy	75 lm/W	
Lowest light source efficacy	75 lm/W	OK
External lights control	N/A	

8 Mechanical ventilation		
System type: N/A		
Maximum permitted specific fan power	N/A	
Specific fan power	N/A	N/A
Minimum permitted heat recovery	N/A	
efficiency		
Heat recovery efficiency	N/A	N/A
Manufacturer/Model		
Commissioning		

9 Local generation

N/A
10 Heat networks
N/A
11 Supporting documentary evidence

Documentary evidence identified in 11.1 and 11.2 is needed to confirm the data values used for any calculations undertaken, manufacturer declarations made, and tests performed as reflected in this "As built" BREL Compliance Report are correct.

- 11.1 SAP Conventions, Appendix 1 (documentary evidence) schedules the minimum documentary evidence required.
- 11.2 Indicative photographic evidence of key stages during construction (guidance within Approved Document L, Volume 1 Appendix B) that confirms the products identified in this BREL Compliance Report are used in this dwelling, and workmanship is of sufficient quality to support the calculated values claimed in 2a to 2d.

the calculated values claimed in 2a to 2d.			
12 Declarations			
a. Assessor Declaration			
This declaration by the assessor is confirmation that the contents of this BREL Compliance Report are a true and accurate reflection based upon the design and construction information submitted for this dwelling for the purpose of carrying out the assessment, and that the supporting documentary evidence (identified in 11.1 and 11.2) pursuant to Part L of the Building Regulations 2010 (as amended) has been reviewed in the course of preparing this BREL Compliance Report.			
Signed:	Assessor ID:		
Name:	Date:		
b. Client Declaration			
This declaration by the client is confirmation that the dwelling has been constructed and completed according to the specifications set out in this BREL Compliance Report, and that photographic evidence of key stages, as described in 11.2, has been provided to the Assessor for this dwelling.			
Signed:	Organisation:		
Name: Date:			

Approved Document L1 2021 Edition, England assessed by Array SAP 10 program, Array

Date: Sat 16 Mar 2024 13:25:34

Project Information			
Assessed By	Giovanni Maurizi	Building Type	Flat, Semi-detached
OCDEA Registration	EES/022694	Assessment Date	2024-03-16

Dwelling Details			
Assessment Type	As built	Total Floor Area	77 m ²
Site Reference	Flat 16	Plot Reference	Flat 16 Baseline
Address			

Client Details	
Name	Abbas Datoo
Company	n/a
Address	1a , Croydon, CR2 6EA

1a Target emission rate and dwelling emission r	ate			
Fuel for main heating system	Electricity			
Target carbon dioxide emission rate	12.2 kgCO ₂ /m ²			
Dwelling carbon dioxide emission rate	5.36 kgCO ₂ /m ²	OK		
1b Target primary energy rate and dwelling primary energy				
Target primary energy	64.88 kWh _{PE} /m ²			
Dwelling primary energy	55.99 kWh _{PE} /m ²	OK		
1c Target fabric energy efficiency and dwelling fabric energy efficiency				
Target fabric energy efficiency	31.1 kWh/m ²			
Dwelling fabric energy efficiency	53.0 kWh/m ²	FAIL		

2a Fabric U-values				
Element	Maximum permitted average U-Value [W/m²K]	Dwelling average U-Value [W/m ² K]	Element with highest individual U-Value	
External walls	0.26	0.26	Walls (1) (0.26)	OK
Party walls	0.2	0	Party Wall (1) (0)	N/A
Curtain walls	1.6	0	N/A	N/A
Floors	0.18	N/A	N/A	N/A
Roofs	0.16	N/A	N/A	N/A
Windows, doors,	1.6	1.6	West Windows/Door (1.6)	OK
and roof windows				
Rooflights	2.2	N/A	N/A	N/A

2b Envelope elements (better than typically expected values are flagged with a subsequent (!))			
Name	Net area [m ²]	U-Value [W/m ² K]	
Exposed wall: Walls (1)	39.135	0.26	
Sheltered wall: Walls (2)	3.9	0.22	
Party wall: Party Wall (1)	53.34	0 (!)	

2c Openings (better than typically expected values are flagged with a subsequent (!))				
Name	Area [m ²]	Orientation	Frame factor	U-Value [W/m ² K]
West Windows/Door, Glazinf	6.25	West	0.7	1.6
Windows/Door				
West Windows/Door, Glazinf	3.75	West	0.7	1.6
Windows/Door				
West Windows/Door, Glazinf	3.75	West	0.7	1.6
Windows/Door				
West Windows/Door, Glazinf	8.375	West	0.7	1.6
Windows/Door				
East Windows/Door, Glazinf	3.75	East	0.7	1.6
Windows/Door				
East Windows/Door, Glazinf	3.75	East	0.7	1.6
Windows/Door				

2d Thermal bridging (better than typically expected values are flagged with a subsequent (!)) Building part 1 - Main Dwelling: SAP default y-value (0.2 W/m²K) used for thermal bridging

3 Air permeability (better than typically expected values are flagged with a subsequent (!))			
Maximum permitted air permeability at 50Pa 8 m³/hm²			
Dwelling air permeability at 50Pa	8 m ³ /hm ² , Measured value	OK	
Air permeability test certificate reference			

4 Space heating			
Main heating system 1: Heat pump with	radiators or underfloor heating - Electricity		
Efficiency	263.2%		
Emitter type	Radiators		
Flow temperature	45°C		
System type	Heat Pump		
Manufacturer	Grant Engineering (UK) Ltd		
Model	AERONA3		
Commissioning			
Secondary heating system: N/A	Secondary heating system: N/A		
Fuel	N/A		
Efficiency	N/A		
Commissioning			

5 Hot water		
Cylinder/store - type: Cylinder		
Capacity	200 litres	
Declared heat loss	1.65 kWh/day	
Primary pipework insulated	Yes	
Manufacturer		
Model		
Commissioning		
Waste water heat recovery system 1 - type: N/A		
Efficiency		
Manufacturer		
Model		

6 Controls			
Main heating 1 - type: Time and tempera	Main heating 1 - type: Time and temperature zone control by arrangement of plumbing and electrical services		
Function			
Ecodesign class			
Manufacturer			
Model			
Water heating - type: Cylinder thermosta	at and HW separately timed		
Manufacturer			
Model			

7 Lighting		
Minimum permitted light source efficacy	75 lm/W	
Lowest light source efficacy	75 lm/W	OK
External lights control	N/A	

8 Mechanical ventilation		
System type: N/A		
Maximum permitted specific fan power	N/A	
Specific fan power	N/A	N/A
Minimum permitted heat recovery	N/A	
efficiency		
Heat recovery efficiency	N/A	N/A
Manufacturer/Model		
Commissioning		

9 Local generation
9 Local generation
N/A

10 Heat networks	
N/A	

Documentary evidence Documentary evidence identified in 11.1 and 11.2 is needed to confirm the data values used for any calculations undertaken, manufacturer declarations made, and tests performed as reflected in this "As built" BREL Compliance Report are correct. 11.1 SAP Conventions, Appendix 1 (documentary evidence) schedules the minimum documentary evidence required.

11.2 Indicative photographic evidence of key stages during construction (guidance within Approved Document L, Volume 1 – Appendix B) that confirms the products identified in this BREL Compliance Report are used in this dwelling, and workmanship is of sufficient quality to support the calculated values claimed in 2a to 2d.

12 Declarations	
a. Assessor Declaration	
This declaration by the assessor is confirmation that the co are a true and accurate reflection based upon the design a this dwelling for the purpose of carrying out the assessmen evidence (identified in 11.1 and 11.2) pursuant to Part L of amended) has been reviewed in the course of preparing th	nd construction information submitted for nt, and that the supporting documentary the Building Regulations 2010 (as
Signed:	Assessor ID:
Name:	Date:
b. Client Declaration	
This declaration by the client is confirmation that the dwelling according to the specifications set out in this BREL Complievidence of key stages, as described in 11.2, has been pro-	ance Report, and that photographic
Signed:	Organisation:
Name:	Date:

Approved Document L1 2021 Edition, England assessed by Array SAP 10 program, Array

Date: Sat 16 Mar 2024 13:25:34

Project Information			
Assessed By	Giovanni Maurizi	Building Type	Flat, Semi-detached
OCDEA Registration	EES/022694	Assessment Date	2024-03-16

Dwelling Details			
Assessment Type	As built	Total Floor Area	77 m ²
Site Reference	Flat 16	Plot Reference	Flat 16 Be Green
Address			

Client Details	
Name	Abbas Datoo
Company	n/a
Address	1a , Croydon, CR2 6EA

1a Target emission rate and dwelling emission	rate	
Fuel for main heating system	Electricity	
Target carbon dioxide emission rate	12.32 kgCO ₂ /m ²	
Dwelling carbon dioxide emission rate	2.93 kgCO ₂ /m ²	OK
1b Target primary energy rate and dwelling pri	mary energy	
Target primary energy	65.54 kWh _{PE} /m ²	
Dwelling primary energy	30.24 kWh _{PE} /m ²	OK
1c Target fabric energy efficiency and dwelling	g fabric energy efficiency	
Target fabric energy efficiency	31.7 kWh/m ²	
Dwelling fabric energy efficiency	30.3 kWh/m ²	OK

2a Fabric U-values				
Element	Maximum permitted average U-Value [W/m²K]	Dwelling average U-Value [W/m²K]	Element with highest individual U-Value	
External walls	0.26	0.12	Walls (1) (0.12)	OK
Party walls	0.2	0	Party Wall (1) (0)	N/A
Curtain walls	1.6	0	N/A	N/A
Floors	0.18	N/A	N/A	N/A
Roofs	0.16	N/A	N/A	N/A
Windows, doors, and roof windows	1.6	0.9	West Windows/Door (0.9)	ОК
Rooflights	2.2	N/A	N/A	N/A

2b Envelope elements (better than typically expected values are flagged with a subsequent (!))			
Name	Net area [m ²]	U-Value [W/m ² K]	
Exposed wall: Walls (1)	39.135	0.12 (!)	
Sheltered wall: Walls (2)	3.9	0.11 (!)	
Party wall: Party Wall (1)	53.34	0 (!)	

2c Openings (better than typically expected values are flagged with a subsequent (!))				
Name	Area [m ²]	Orientation	Frame factor	U-Value [W/m ² K]
West Windows/Door, Glazinf	6.25	West	0.7	0.9 (!)
Windows/Door				
West Windows/Door, Glazinf	3.75	West	0.7	0.9 (!)
Windows/Door				
West Windows/Door, Glazinf	3.75	West	0.7	0.9 (!)
Windows/Door				
West Windows/Door, Glazinf	8.375	West	0.7	0.9 (!)
Windows/Door				
East Windows/Door, Glazinf	3.75	East	0.7	0.9 (!)
Windows/Door				
East Windows/Door, Glazinf	3.75	East	0.7	0.9 (!)
Windows/Door				

	dging (better than typically expected Main Dwelling: Thermal bridging ca			h junction
Main element	Junction detail	Source	Psi value [W/mK]	Drawing / reference
External wall	E1: Steel lintel with perforated steel base plate	Government-approved scheme	0.5	
External wall	E3: Sill	Government-approved scheme	0.04	
External wall	E4: Jamb	Government-approved scheme	0.05	
External wall	E7: Party floor between dwellings (in blocks of flats)	Government-approved scheme	0.07	
External wall	E16: Corner (normal)	Government-approved scheme	0.09	
External wall	E18: Party wall between dwellings	Government-approved scheme	0.06	

3 Air permeability (better than typically expected values are flagged with a subsequent (!))			
Maximum permitted air permeability at 50Pa	8 m ³ /hm ²		
Dwelling air permeability at 50Pa	4 m ³ /hm ² , Measured value	OK	
Air permeability test certificate reference			

4 Space heating			
Main heating system 1: Heat pump with	radiators or underfloor heating - Electricity		
Efficiency	264.3%		
Emitter type	Radiators		
Flow temperature	45°C		
System type	Heat Pump		
Manufacturer	Grant Engineering (UK) Ltd		
Model	AERONA3		
Commissioning			
Secondary heating system: N/A	Secondary heating system: N/A		
Fuel	N/A		
Efficiency	N/A		
Commissioning			

5 Hot water			
Cylinder/store - type: Cylinder			
Capacity	200 litres		
Declared heat loss	1.65 kWh/day		
Primary pipework insulated	Yes		
Manufacturer			
Model			
Commissioning			
Waste water heat recovery system 1 -	type: N/A		
Efficiency			
Manufacturer			
Model			

6 Controls				
Main heating 1 - type: Time and tempera	Main heating 1 - type: Time and temperature zone control by arrangement of plumbing and electrical services			
Function				
Ecodesign class				
Manufacturer				
Model				
Water heating - type: Cylinder thermostat and HW separately timed				
Manufacturer				
Model				

7 Lighting		
Minimum permitted light source efficacy	75 lm/W	
Lowest light source efficacy	75 lm/W	OK
External lights control	N/A	

8 Mechanical ventilation				
System type: N/A				
Maximum permitted specific fan power	N/A			
Specific fan power	N/A		N/A	
Minimum permitted heat recovery	N/A			
efficiency				
Heat recovery efficiency	N/A		N/A	
Manufacturer/Model	14/71		1474	
Commissioning				
Commissioning				
9 Local generation				
Technology type: Photovoltaic system	(1)			
Peak power	0.75 kWp			
Orientation	South			
Pitch	30°			
Overshading	None or very little			
Manufacturer				
MCS certificate				
10 Heat networks				
N/A				
11 Supporting documentary evidence				
Documentary evidence identified in 11.1		o confirm the data values used for any		
calculations undertaken, manufacturer of				
"As built" BREL Compliance Report are		d tests performed as reflected in this		
		ashadulas the minimum		
11.1 SAP Conventions, Appendix 1 (do	cumentary evidence)	schedules the minimum		
documentary evidence required.	. f. l	and the state of the day of the American		
11.2 Indicative photographic evidence of key stages during construction (guidance within Approved				
Document L, Volume 1 – Appendix B) that confirms the products identified in this BREL				
Compliance Report are used in this dwelling, and workmanship is of sufficient quality to support				
the calculated values claimed in 2a to 2d.				
12 Declarations				
a. Assessor Declaration				
	onfirmation that the co	ontents of this BREL Compliance Report		
		and construction information submitted for		
	-			
evidence (identified in 11.1 and 11.2)		nt, and that the supporting documentary		
amended) has been reviewed in the	course or preparing th	ils BREL Compliance Report.		
0.				
Signed:		Assessor ID:		
Name: Date:				
b. Client Declaration				
This declaration by the client is confi	mation that the dwelli	ng has been constructed and completed		
according to the specifications set ou	it in this BREL Compli	ance Report, and that photographic		
evidence of key stages, as described	I in 11.2, has been pro	ovided to the Assessor for this dwelling.		
	•			
Signed:		Organisation:		
5 • • •		3		
Name:		Date:		
The state of the s		I .		

Approved Document L1 2021 Edition, England assessed by Array SAP 10 program, Array

Date: Sat 16 Mar 2024 13:25:34

Project Information			
Assessed By	Giovanni Maurizi	Building Type	Flat, Semi-detached
OCDEA Registration	EES/022694	Assessment Date	2024-03-16

Dwelling Details			
Assessment Type	As built	Total Floor Area	77 m ²
Site Reference	Flat 16	Plot Reference	Flat 16 Be Lean
Address			

Client Details	
Name	Abbas Datoo
Company	n/a
Address	1a , Croydon, CR2 6EA

1a Target emission rate and dwelling emission ra	ato.				
Fuel for main heating system	Electricity				
Target carbon dioxide emission rate	12.32 kgCO ₂ /m ²				
Dwelling carbon dioxide emission rate	4.03 kgCO ₂ /m ²	OK			
1b Target primary energy rate and dwelling primary energy					
Target primary energy	65.54 kWh _{PE} /m ²				
Dwelling primary energy	42.59 kWh _{PE} /m ²	OK			
1c Target fabric energy efficiency and dwelling fabric energy efficiency					
Target fabric energy efficiency	31.7 kWh/m²				
Dwelling fabric energy efficiency	30.3 kWh/m ²	OK			

2a Fabric U-values				
Element	Maximum permitted average U-Value [W/m²K]	Dwelling average U-Value [W/m²K]	Element with highest individual U-Value	
External walls	0.26	0.12	Walls (1) (0.12)	OK
Party walls	0.2	0	Party Wall (1) (0)	N/A
Curtain walls	1.6	0	N/A	N/A
Floors	0.18	N/A	N/A	N/A
Roofs	0.16	N/A	N/A	N/A
Windows, doors, and roof windows	1.6	0.9	West Windows/Door (0.9)	ОК
Rooflights	2.2	N/A	N/A	N/A

2b Envelope elements (better than typically expected values are flagged with a subsequent (!))				
Name Net area [m²] U-Value [W/m²K				
Exposed wall: Walls (1)	39.135	0.12 (!)		
Sheltered wall: Walls (2)	3.9	0.11 (!)		
Party wall: Party Wall (1)	53.34	0 (!)		

2c Openings (better than typically expected values are flagged with a subsequent (!))				
Name	Area [m ²]	Orientation	Frame factor	U-Value [W/m ² K]
West Windows/Door, Glazinf	6.25	West	0.7	0.9 (!)
Windows/Door				
West Windows/Door, Glazinf	3.75	West	0.7	0.9 (!)
Windows/Door				
West Windows/Door, Glazinf	3.75	West	0.7	0.9 (!)
Windows/Door				
West Windows/Door, Glazinf	8.375	West	0.7	0.9 (!)
Windows/Door				
East Windows/Door, Glazinf	3.75	East	0.7	0.9 (!)
Windows/Door				
East Windows/Door, Glazinf	3.75	East	0.7	0.9 (!)
Windows/Door				

2d Thermal bridging (better than typically expected values are flagged with a subsequent (!)) Building part 1 - Main Dwelling: Thermal bridging calculated from linear thermal transmittances for each junction				
Main element	Junction detail	Source	Psi value [W/mK]	Drawing / reference
External wall	E1: Steel lintel with perforated steel base plate	Government-approved scheme	0.5	
External wall	E3: Sill	Government-approved scheme	0.04	
External wall	E4: Jamb	Government-approved scheme	0.05	
External wall	E7: Party floor between dwellings (in blocks of flats)	Government-approved scheme	0.07	
External wall	E16: Corner (normal)	Government-approved scheme	0.09	
External wall	E18: Party wall between dwellings	Government-approved scheme	0.06	

3 Air permeability (better than typically expected values are flagged with a subsequent (!))			
Maximum permitted air permeability at 50Pa	8 m ³ /hm ²		
Dwelling air permeability at 50Pa	4 m ³ /hm ² , Measured value	OK	
Air permeability test certificate reference			

4 Space heating			
Main heating system 1: Heat pump with	radiators or underfloor heating - Electricity		
Efficiency	264.3%		
Emitter type	Radiators		
Flow temperature	45°C		
System type	Heat Pump		
Manufacturer	Grant Engineering (UK) Ltd		
Model	AERONA3		
Commissioning			
Secondary heating system: N/A	Secondary heating system: N/A		
Fuel	N/A		
Efficiency	N/A		
Commissioning			

5 Hot water		
Cylinder/store - type: Cylinder		
Capacity	200 litres	
Declared heat loss	1.65 kWh/day	
Primary pipework insulated	Yes	
Manufacturer		
Model		
Commissioning		
Waste water heat recovery system 1 - type: N/A		
Efficiency		
Manufacturer		
Model		

6 Controls		
Main heating 1 - type: Time and tempera	ature zone control by arrangement of plumbing and electrical services	
Function		
Ecodesign class		
Manufacturer		
Model		
Water heating - type: Cylinder thermostat and HW separately timed		
Manufacturer		
Model		

7 Lighting		
Minimum permitted light source efficacy	75 lm/W	
Lowest light source efficacy	75 lm/W	OK
External lights control	N/A	

8 Mechanical ventilation					
System type: N/A					
Maximum permitted specific fan power	N/A				
Specific fan power	N/A		N/A		
Minimum permitted heat recovery	N/A		14/74		
efficiency	74/71				
Heat recovery efficiency	N/A		N/A		
Manufacturer/Model	14/71		1471		
Commissioning					
9 Local generation					
N/A					
10 Heat networks					
N/A					
11 Supporting documentary evidence					
Documentary evidence identified in 11.1					
calculations undertaken, manufacturer d		tests performed as reflected in this			
"As built" BREL Compliance Report are					
11.1 SAP Conventions, Appendix 1 (doc	cumentary evidence)	schedules the minimum			
documentary evidence required.					
11.2 Indicative photographic evidence o					
Document L, Volume 1 – Appendix					
	Compliance Report are used in this dwelling, and workmanship is of sufficient quality to support				
the calculated values claimed in 2a to 2d.					
12 Declarations					
a. Assessor Declaration					
This declaration by the assessor is co	onfirmation that the co	ontents of this BREL Compliance Report			
		nd construction information submitted for			
		nt, and that the supporting documentary			
evidence (identified in 11.1 and 11.2)					
amended) has been reviewed in the d					
	reales of propaining an	le Divide Compilation Reports			
Signed:		Assessor ID:			
Olginou.		7.6000001 12.			
Name: Date:					
Tailo.					
b. Client Declaration					
This declaration by the client is confirmation that the dwelling has been constructed and completed					
according to the specifications set out in this BREL Compliance Report, and that photographic					
		ovided to the Assessor for this dwelling.			
Straction of Rey Stages, as described	11.2, Hao 500H pre	Traca to the rescoon for the awelling.	1		
Signed:		Organisation:			
3.g.13d.		- Organication.			

Date:

Name:

Approved Document L1 2021 Edition, England assessed by Array SAP 10 program, Array

Date: Sat 16 Mar 2024 13:25:34

Project Information			
Assessed By	Giovanni Maurizi	Building Type	Flat, Semi-detached
OCDEA Registration	EES/022694	Assessment Date	2024-03-16

Dwelling Details			
Assessment Type	As built	Total Floor Area	92 m ²
Site Reference	Flat 17	Plot Reference	Flat 17 Baseline
Address		•	•

Client Details	
Name	Abbas Datoo
Company	n/a
Address	1a , Croydon, CR2 6EA

1a Target emission rate and dwelling emission	rate			
Fuel for main heating system	Electricity			
Target carbon dioxide emission rate	11.62 kgCO ₂ /m ²			
Dwelling carbon dioxide emission rate	4.95 kgCO ₂ /m ²	OK		
1b Target primary energy rate and dwelling primary energy				
Target primary energy	61.64 kWh _{PE} /m ²			
Dwelling primary energy	51.71 kWh _{PE} /m ²	OK		
1c Target fabric energy efficiency and dwelling fabric energy efficiency				
Target fabric energy efficiency	32.0 kWh/m²			
Dwelling fabric energy efficiency	48.6 kWh/m ²	FAIL		

2a Fabric U-values				
Element	Maximum permitted average U-Value [W/m²K]	Dwelling average U-Value [W/m²K]	Element with highest individual U-Value	
External walls	0.26	0.24	Walls (1) (0.26)	OK
Party walls	0.2	0	Party Wall (1) (0)	N/A
Curtain walls	1.6	0	N/A	N/A
Floors	0.18	N/A	N/A	N/A
Roofs	0.16	N/A	N/A	N/A
Windows, doors,	1.6	1.6	North Windows/Door (1.6)	OK
and roof windows				
Rooflights	2.2	N/A	N/A	N/A

2b Envelope elements (better than typically expected values are flagged with a subsequent (!))		
Name	Net area [m ²]	U-Value [W/m ² K]
Exposed wall: Walls (1)	37.02	0.26
Sheltered wall: Walls (2)	23.94	0.22
Party wall: Party Wall (1)	51.54	0 (!)

c Openings (better than typically expected values are flagged with a subsequent (!))				
Name	Area [m ²]	Orientation	Frame factor	U-Value [W/m ² K]
North Windows/Door, Glazinf	6.25	North	0.7	1.6
Windows/Door				
North Windows/Door, Glazinf	3	North	0.7	1.6
Windows/Door				
East Windows/Door, Glazinf	5.6	East	0.7	1.6
Windows/Door				
East Windows/Door, Glazinf	5.6	East	0.7	1.6
Windows/Door				
East Windows/Door, Glazinf	2.8	East	0.7	1.6
Windows/Door				

2d Thermal bridging (better than typically expected values are flagged with a subsequent (!))
Building part 1 - Main Dwelling: SAP default y-value (0.2 W/m²K) used for thermal bridging

3 Air permeability (better than typically expected values are flagged with a subsequent (!))		
Maximum permitted air permeability at 50Pa	8 m ³ /hm ²	
Dwelling air permeability at 50Pa	8 m ³ /hm ² , Measured value	OK
Air permeability test certificate reference		

4 Space heating	
Main heating system 1: Heat pump with	radiators or underfloor heating - Electricity
Efficiency	261.9%
Emitter type	Radiators
Flow temperature	45°C
System type	Heat Pump
Manufacturer	Grant Engineering (UK) Ltd
Model	AERONA3
Commissioning	
Secondary heating system: N/A	
Fuel	N/A
Efficiency	N/A
Commissioning	

5 Hot water	
Cylinder/store - type: Cylinder	
Capacity	200 litres
Declared heat loss	1.65 kWh/day
Primary pipework insulated	Yes
Manufacturer	
Model	
Commissioning	
Waste water heat recovery system 1 - type: N/A	
Efficiency	
Manufacturer	
Model	

6 Controls	
Main heating 1 - type: Time and tempera	ature zone control by arrangement of plumbing and electrical services
Function	
Ecodesign class	
Manufacturer	
Model	
Water heating - type: Cylinder thermostat and HW separately timed	
Manufacturer	
Model	

7 Lighting		
Minimum permitted light source efficacy	75 lm/W	
Lowest light source efficacy	75 lm/W	OK
External lights control	N/A	

8 Mechanical ventilation		
System type: N/A		
Maximum permitted specific fan power	N/A	
Specific fan power	N/A	N/A
Minimum permitted heat recovery	N/A	
efficiency		
Heat recovery efficiency	N/A	N/A
Manufacturer/Model		
Commissioning		

9 Local generation N/A

10 Heat networks
N/A

Supporting documentary evidence Documentary evidence identified in 11.1 and 11.2 is needed to confirm the data values used for any calculations undertaken, manufacturer declarations made, and tests performed as reflected in this "As built" BREL Compliance Report are correct. 11.1 SAP Conventions, Appendix 1 (documentary evidence) schedules the minimum documentary evidence required.

11.2 Indicative photographic evidence of key stages during construction (guidance within Approved Document L, Volume 1 – Appendix B) that confirms the products identified in this BREL Compliance Report are used in this dwelling, and workmanship is of sufficient quality to support the calculated values claimed in 2a to 2d.

the calculated values claimed in 2a to 2d.			
12 Declarations			
a. Assessor Declaration			
This declaration by the assessor is confirmation that the contents of this BREL Compliance Report are a true and accurate reflection based upon the design and construction information submitted for this dwelling for the purpose of carrying out the assessment, and that the supporting documentary evidence (identified in 11.1 and 11.2) pursuant to Part L of the Building Regulations 2010 (as amended) has been reviewed in the course of preparing this BREL Compliance Report.			
Signed:	Assessor ID:		
Name:	Date:		
b. Client Declaration			
This declaration by the client is confirmation that the dwelling has been constructed and completed according to the specifications set out in this BREL Compliance Report, and that photographic evidence of key stages, as described in 11.2, has been provided to the Assessor for this dwelling.			
Signed:	Organisation:		
Name:	Date:		

Approved Document L1 2021 Edition, England assessed by Array SAP 10 program, Array

Date: Sat 16 Mar 2024 13:25:34

Project Information			
Assessed By	Giovanni Maurizi	Building Type	Flat, Semi-detached
OCDEA Registration	EES/022694	Assessment Date	2024-03-16

Dwelling Details			
Assessment Type	As built	Total Floor Area	92 m ²
Site Reference	Flat 17	Plot Reference	Flat 17 Be Green
Address			

Client Details	
Name	Abbas Datoo
Company	n/a
Address	1a , Croydon, CR2 6EA

1a Target emission rate and dwelling emission	rate	
Fuel for main heating system	Electricity	
Target carbon dioxide emission rate	11.72 kgCO ₂ /m ²	
Dwelling carbon dioxide emission rate	2.84 kgCO ₂ /m ²	OK
1b Target primary energy rate and dwelling pri	mary energy	
Target primary energy	62.19 kWh _{PE} /m ²	
Dwelling primary energy	29.26 kWh _{PE} /m ²	OK
1c Target fabric energy efficiency and dwelling	fabric energy efficiency	
Target fabric energy efficiency	32.5 kWh/m ²	
Dwelling fabric energy efficiency	28.4 kWh/m ²	OK

2a Fabric U-values				
Element	Maximum permitted average U-Value [W/m²K]	Dwelling average U-Value [W/m ² K]	Element with highest individual U-Value	
External walls	0.26	0.12	Walls (1) (0.12)	OK
Party walls	0.2	0	Party Wall (1) (0)	N/A
Curtain walls	1.6	0	N/A	N/A
Floors	0.18	N/A	N/A	N/A
Roofs	0.16	N/A	N/A	N/A
Windows, doors,	1.6	0.9	North Windows/Door (0.9)	OK
and roof windows				
Rooflights	2.2	N/A	N/A	N/A

2b Envelope elements (better than typically expected values are flagged with a subsequent (!))		
Name	Net area [m ²]	U-Value [W/m ² K]
Exposed wall: Walls (1)	37.02	0.12 (!)
Sheltered wall: Walls (2)	23.94	0.11 (!)
Party wall: Party Wall (1)	51.54	0 (!)

2c Openings (better than typically expected values are flagged with a subsequent (!))				
Name	Area [m ²]	Orientation	Frame factor	U-Value [W/m ² K]
North Windows/Door, Glazinf	6.25	North	0.7	0.9 (!)
Windows/Door				
North Windows/Door, Glazinf	3	North	0.7	0.9 (!)
Windows/Door				
East Windows/Door, Glazinf	5.6	East	0.7	0.9 (!)
Windows/Door				
East Windows/Door, Glazinf	5.6	East	0.7	0.9 (!)
Windows/Door				
East Windows/Door, Glazinf	2.8	East	0.7	0.9 (!)
Windows/Door				

2d Thermal bridging (better than typically expected values are flagged with a subsequent (!))	
Building part 1 - Main Dwelling: Thermal bridging calculated from linear thermal transmittances for each junction	

Main element	Junction detail	Source	Psi value [W/mK]	Drawing / reference
External wall	E1: Steel lintel with perforated steel base plate	Government-approved scheme	0.5	
External wall	E3: Sill	Government-approved scheme	0.04	
External wall	E4: Jamb	Government-approved scheme	0.05	
External wall	E7: Party floor between dwellings (in blocks of flats)	Government-approved scheme	0.07	
External wall	E16: Corner (normal)	Government-approved scheme	0.09	
External wall	E18: Party wall between dwellings	Government-approved scheme	0.06	

3 Air permeability (better than typically expected values are flagged with a subsequent (!))			
Maximum permitted air permeability at 50Pa	8 m ³ /hm ²		
Dwelling air permeability at 50Pa	4 m ³ /hm ² , Measured value	OK	
Air permeability test certificate reference			

4 Space heating			
Main heating system 1: Heat pump with	Main heating system 1: Heat pump with radiators or underfloor heating - Electricity		
Efficiency	266.6%		
Emitter type	Radiators		
Flow temperature	45°C		
System type	Heat Pump		
Manufacturer	Grant Engineering (UK) Ltd		
Model	AERONA3		
Commissioning			
Secondary heating system: N/A			
Fuel	N/A		
Efficiency	N/A		
Commissioning			

5 Hot water		
Cylinder/store - type: Cylinder		
Capacity	200 litres	
Declared heat loss	1.65 kWh/day	
Primary pipework insulated	Yes	
Manufacturer		
Model		
Commissioning		
Waste water heat recovery system 1 - type: N/A		
Efficiency		
Manufacturer		
Model		

6 Controls				
Main heating 1 - type: Time and tempera	Main heating 1 - type: Time and temperature zone control by arrangement of plumbing and electrical services			
Function				
Ecodesign class				
Manufacturer				
Model				
Water heating - type: Cylinder thermostat and HW separately timed				
Manufacturer				
Model				

7 Lighting		
Minimum permitted light source efficacy	75 lm/W	
Lowest light source efficacy	75 lm/W	OK
External lights control	N/A	

8 Mechanical ventilation		
System type: N/A		
Maximum permitted specific fan power	N/A	
Specific fan power	N/A	N/A
Minimum permitted heat recovery	N/A	
efficiency		
Heat recovery efficiency	N/A	N/A
Manufacturer/Model		
Commissioning		

9 Local generation				
Technology type: Photovoltaic system	(1)			
Peak power	0.75 kWp			
Orientation	South			
Pitch	30°			
Overshading	None or very little			
Manufacturer				
MCS certificate				
10 Heat networks				
N/A				
11 Supporting documentary evidence				
Documentary evidence identified in 11.1 calculations undertaken, manufacturer de "As built" BREL Compliance Report are of 11.1 SAP Conventions, Appendix 1 (documentary evidence required. 11.2 Indicative photographic evidence of Document L, Volume 1 – Appendix Compliance Report are used in this the calculated values claimed in 2a	eclarations made, and correct. cumentary evidence): f key stages during co B) that confirms the s dwelling, and workm	d tests performed as reflected in this schedules the minimum onstruction (guidance within Approved		
12 Declarations				
a. Assessor Declaration				
This declaration by the assessor is confirmation that the contents of this BREL Compliance Report are a true and accurate reflection based upon the design and construction information submitted for this dwelling for the purpose of carrying out the assessment, and that the supporting documentary evidence (identified in 11.1 and 11.2) pursuant to Part L of the Building Regulations 2010 (as amended) has been reviewed in the course of preparing this BREL Compliance Report.				
Signed:		Assessor ID:		
Name: Date:				
b. Client Declaration				
according to the specifications set out	This declaration by the client is confirmation that the dwelling has been constructed and completed according to the specifications set out in this BREL Compliance Report, and that photographic evidence of key stages, as described in 11.2, has been provided to the Assessor for this dwelling.			
Signed:		Organisation:		

Date:

Name:

Approved Document L1 2021 Edition, England assessed by Array SAP 10 program, Array

Date: Sat 16 Mar 2024 13:25:34

Project Information				
Assessed By	Giovanni Maurizi	Building Type	Flat, Semi-detached	
OCDEA Registration	EES/022694	Assessment Date	2024-03-16	

Dwelling Details			
Assessment Type	As built	Total Floor Area	92 m ²
Site Reference	Flat 17	Plot Reference	Flat 17 Be Lean
Address			

Client Details	
Name	Abbas Datoo
Company	n/a
Address	1a , Croydon, CR2 6EA

1a Target emission rate and dwelling emission	rate			
Fuel for main heating system	Electricity			
Target carbon dioxide emission rate	11.72 kgCO ₂ /m ²			
Dwelling carbon dioxide emission rate	3.76 kgCO ₂ /m ²	OK		
1b Target primary energy rate and dwelling primary energy				
Target primary energy	62.19 kWh _{PE} /m ²			
Dwelling primary energy	39.61 kWh _{PE} /m ²	ОК		
1c Target fabric energy efficiency and dwelling fabric energy efficiency				
Target fabric energy efficiency	32.5 kWh/m ²			
Dwelling fabric energy efficiency	28.4 kWh/m ²	ОК		

2a Fabric U-values				
Element	Maximum permitted average U-Value [W/m²K]	Dwelling average U-Value [W/m²K]	Element with highest individual U-Value	
External walls	0.26	0.12	Walls (1) (0.12)	OK
Party walls	0.2	0	Party Wall (1) (0)	N/A
Curtain walls	1.6	0	N/A	N/A
Floors	0.18	N/A	N/A	N/A
Roofs	0.16	N/A	N/A	N/A
Windows, doors, and roof windows	1.6	0.9	North Windows/Door (0.9)	OK
Rooflights	2.2	N/A	N/A	N/A

2b Envelope elements (better than typically expected values are flagged with a subsequent (!))			
Name	Net area [m ²]	U-Value [W/m ² K]	
Exposed wall: Walls (1)	37.02	0.12 (!)	
Sheltered wall: Walls (2)	23.94	0.11 (!)	
Party wall: Party Wall (1)	51.54	0 (!)	

2c Openings (better than typically expected values are flagged with a subsequent (!))						
Name Area [m²] Orientation Frame factor U-Value [
North Windows/Door, Glazinf	6.25	North	0.7	0.9 (!)		
Windows/Door						
North Windows/Door, Glazinf	3	North	0.7	0.9 (!)		
Windows/Door						
East Windows/Door, Glazinf	5.6	East	0.7	0.9 (!)		
Windows/Door						
East Windows/Door, Glazinf	5.6	East	0.7	0.9 (!)		
Windows/Door						
East Windows/Door, Glazinf	2.8	East	0.7	0.9 (!)		
Windows/Door						

2d Thermal bridging (better than typically expected values are flagged with a subsequent (!))	
Building part 1 - Main Dwelling: Thermal bridging calculated from linear thermal transmittances for each junction	

Main element	Junction detail	Source	Psi value [W/mK]	Drawing / reference
External wall	E1: Steel lintel with perforated steel base plate	Government-approved scheme	0.5	
External wall	E3: Sill	Government-approved scheme	0.04	
External wall	E4: Jamb	Government-approved scheme	0.05	
External wall	E7: Party floor between dwellings (in blocks of flats)	Government-approved scheme	0.07	
External wall	E16: Corner (normal)	Government-approved scheme	0.09	
External wall	E18: Party wall between dwellings	Government-approved scheme	0.06	

3 Air permeability (better than typically expected values are flagged with a subsequent (!))		
Maximum permitted air permeability at 50Pa	8 m ³ /hm ²	
Dwelling air permeability at 50Pa	4 m ³ /hm ² , Measured value	OK
Air permeability test certificate reference		

4 Space heating		
Main heating system 1: Heat pump with radiators or underfloor heating - Electricity		
Efficiency	266.6%	
Emitter type	Radiators	
Flow temperature	45°C	
System type	Heat Pump	
Manufacturer	Grant Engineering (UK) Ltd	
Model	AERONA3	
Commissioning		
Secondary heating system: N/A		
Fuel	N/A	
Efficiency	N/A	
Commissioning		

5 Hot water		
Cylinder/store - type: Cylinder		
Capacity	200 litres	
Declared heat loss	1.65 kWh/day	
Primary pipework insulated	Yes	
Manufacturer		
Model		
Commissioning		
Waste water heat recovery system 1 - type: N/A		
Efficiency		
Manufacturer		
Model		

6 Controls		
Main heating 1 - type: Time and temperature zone control by arrangement of plumbing and electrical services		
Function		
Ecodesign class		
Manufacturer		
Model		
Water heating - type: Cylinder thermostat and HW separately timed		
Manufacturer		
Model		

7 Lighting		
Minimum permitted light source efficacy	75 lm/W	
Lowest light source efficacy	75 lm/W	OK
External lights control	N/A	

8 Mechanical ventilation		
System type: N/A		
Maximum permitted specific fan power	N/A	
Specific fan power	N/A	N/A
Minimum permitted heat recovery	N/A	
efficiency		
Heat recovery efficiency	N/A	N/A
Manufacturer/Model		
Commissioning		

N/A		
10 Heat networks N/A		
 11 Supporting documentary evidence Documentary evidence identified in 11.1 and 11.2 is needed to calculations undertaken, manufacturer declarations made, and "As built" BREL Compliance Report are correct. 11.1 SAP Conventions, Appendix 1 (documentary evidence) and documentary evidence required. 11.2 Indicative photographic evidence of key stages during conducted by Document L, Volume 1 – Appendix B) that confirms the Compliance Report are used in this dwelling, and working the calculated values claimed in 2a to 2d. 	d tests performed as reflected in this schedules the minimum onstruction (guidance within Approved products identified in this BREL	
12 Declarations		
a. Assessor Declaration	entanta of this DDEL Compliance Deport	
This declaration by the assessor is confirmation that the co are a true and accurate reflection based upon the design a		
this dwelling for the purpose of carrying out the assessment, and that the supporting documentary		
evidence (identified in 11.1 and 11.2) pursuant to Part L of		
amended) has been reviewed in the course of preparing the	is BREL Compliance Report.	
Signed:	Assessor ID:	
N.		
Name:	Date:	
b. Client Declaration		
This declaration by the client is confirmation that the dwelling has been constructed and completed		
according to the specifications set out in this BREL Compliance Report, and that photographic		
evidence of key stages, as described in 11.2, has been pro	ovided to the Assessor for this dwelling.	
Signed:	Organisation:	

Date:

9 Local generation

Name:

Approved Document L1 2021 Edition, England assessed by Array SAP 10 program, Array

Date: Sat 16 Mar 2024 13:25:34

Project Information			
Assessed By	Giovanni Maurizi	Building Type	Flat, Semi-detached
OCDEA Registration	EES/022694	Assessment Date	2024-03-16

Dwelling Details			
Assessment Type	As built	Total Floor Area	62 m ²
Site Reference	Flat 18	Plot Reference	Flat 18 Baseline
Address			

Client Details	
Name	Abbas Datoo
Company	n/a
Address	1a , Croydon, CR2 6EA

1a Target emission rate and dwelling emission	rate	
Fuel for main heating system	Electricity	
Target carbon dioxide emission rate	12.65 kgCO ₂ /m ²	
Dwelling carbon dioxide emission rate	5.35 kgCO ₂ /m ²	OK
1b Target primary energy rate and dwelling primary energy		
Target primary energy	67.52 kWh _{PE} /m ²	
Dwelling primary energy	56.21 kWh _{PE} /m ²	OK
1c Target fabric energy efficiency and dwelling fabric energy efficiency		
Target fabric energy efficiency	28.2 kWh/m ²	
Dwelling fabric energy efficiency	45.4 kWh/m ²	FAIL

2a Fabric U-values				
Element	Maximum permitted average U-Value [W/m²K]	Dwelling average U-Value [W/m²K]	Element with highest individual U-Value	
External walls	0.26	0.23	Walls (1) (0.26)	OK
Party walls	0.2	0	Party Wall (1) (0)	N/A
Curtain walls	1.6	0	N/A	N/A
Floors	0.18	N/A	N/A	N/A
Roofs	0.16	N/A	N/A	N/A
Windows, doors,	1.6	1.6	West Windows/Door (1.6)	OK
and roof windows				
Rooflights	2.2	N/A	N/A	N/A

2b Envelope elements (better than typically expected values are flagged with a subsequent (!))		
Name	Net area [m ²]	U-Value [W/m ² K]
Exposed wall: Walls (1)	7.34	0.26
Sheltered wall: Walls (2)	27.09	0.22
Party wall: Party Wall (1)	61.05	0 (!)

2c Openings (better than typically expected values are flagged with a subsequent (!))				
Name	Area [m ²]	Orientation	Frame factor	U-Value [W/m ² K]
West Windows/Door, Glazinf	7	West	0.7	1.6
Windows/Door				
West Windows/Door, Glazinf	6.25	West	0.7	1.6
Windows/Door				
West Windows/Door, Glazinf	6.5	West	0.7	1.6
Windows/Door				

2d Thermal bridging (better than typically expected values are flagged with a subsequent (!))	
Building part 1 - Main Dwelling: SAP default y-value (0.2 W/m²K) used for thermal bridging	

3 Air permeability (better than typically expected values are flagged with a subsequent (!))		
Maximum permitted air permeability at 50Pa	8 m ³ /hm ²	
Dwelling air permeability at 50Pa	8 m ³ /hm ² , Measured value	OK
Air permeability test certificate reference		

4 Space heating	
Main heating system 1: Heat pun	np with radiators or underfloor heating - Electricity
Efficiency	266.1%
Emitter type	Radiators
Flow temperature	45°C
System type	Heat Pump
Manufacturer	Grant Engineering (UK) Ltd
Model	AERONA3
Commissioning	
Secondary heating system: N/A	
Fuel	N/A
Efficiency	N/A
Commissioning	
5 Hot water	
Cylinder/store - type: Cylinder	
Capacity	200 litres
Declared heat loss	1.65 kWh/day
Drimary pinawark insulated	Voc

5 Hot water		
Cylinder/store - type: Cylinder		
Capacity	200 litres	
Declared heat loss	1.65 kWh/day	
Primary pipework insulated	Yes	
Manufacturer		
Model		
Commissioning		
Waste water heat recovery system 1 - type: N/A		
Efficiency		
Manufacturer		
Model		

6 Controls			
Main heating 1 - type: Time and tempera	Main heating 1 - type: Time and temperature zone control by arrangement of plumbing and electrical services		
Function			
Ecodesign class			
Manufacturer			
Model			
Water heating - type: Cylinder thermosta	at and HW separately timed		
Manufacturer			
Model			

7 Lighting			
Minimum permitted light source efficacy	75 lm/W		
Lowest light source efficacy	75 lm/W	OK	
External lights control	N/A		

8 Mechanical ventilation			
System type: N/A			
Maximum permitted specific fan power	N/A		
Specific fan power	N/A	N/A	
Minimum permitted heat recovery	N/A		
efficiency			
Heat recovery efficiency	N/A	N/A	
Manufacturer/Model			
Commissioning			

9 Local generation N/A

10 Heat networks N/A

Supporting documentary evidence Documentary evidence identified in 11.1 and 11.2 is needed to confirm the data values used for any calculations undertaken, manufacturer declarations made, and tests performed as reflected in this "As built" BREL Compliance Report are correct. 11.1 SAP Conventions, Appendix 1 (documentary evidence) schedules the minimum documentary evidence required.

11.2 Indicative photographic evidence of key stages during construction (guidance within Approved Document L, Volume 1 – Appendix B) that confirms the products identified in this BREL Compliance Report are used in this dwelling, and workmanship is of sufficient quality to support the calculated values claimed in 2a to 2d.

the calculated values claimed in 2a to 2u.				
12 Declarations				
a. Assessor Declaration				
This declaration by the assessor is confirmation that the contents of this BREL Compliance Report are a true and accurate reflection based upon the design and construction information submitted for this dwelling for the purpose of carrying out the assessment, and that the supporting documentary evidence (identified in 11.1 and 11.2) pursuant to Part L of the Building Regulations 2010 (as amended) has been reviewed in the course of preparing this BREL Compliance Report.				
Signed:	Assessor ID:			
Name:	Date:			
b. Client Declaration				
This declaration by the client is confirmation that the dwelli according to the specifications set out in this BREL Compli evidence of key stages, as described in 11.2, has been pro	ance Report, and that photographic			
Signed:	Organisation:			
Name:	Date:			

Approved Document L1 2021 Edition, England assessed by Array SAP 10 program, Array

Date: Sat 16 Mar 2024 13:25:34

Project Information				
Assessed By	Giovanni Maurizi	Building Type	Flat, Semi-detached	
OCDEA Registration	EES/022694	Assessment Date	2024-03-16	

Dwelling Details				
Assessment Type	As built	Total Floor Area	62 m ²	
Site Reference	Flat 18	Plot Reference	Flat 18 Be Green	
Address				

Client Details		
Name	Abbas Datoo	
Company	n/a	
Address	1a , Croydon, CR2 6EA	

1a Target emission rate and dwelling emission rate				
Fuel for main heating system	Electricity			
Target carbon dioxide emission rate	12.83 kgCO ₂ /m ²			
Dwelling carbon dioxide emission rate	2.93 kgCO ₂ /m ²	OK		
1b Target primary energy rate and dwelling primary energy				
Target primary energy	68.44 kWh _{PE} /m ²			
Dwelling primary energy	30.25 kWh _{PE} /m ²	OK		
1c Target fabric energy efficiency and dwelling fabric energy efficiency				
Target fabric energy efficiency	29.0 kWh/m²			
Dwelling fabric energy efficiency	26.9 kWh/m ²	OK		

2a Fabric U-values					
Element	Maximum permitted average U-Value [W/m²K]	Dwelling average U-Value [W/m²K]	Element with highest individual U-Value		
External walls	0.26	0.11	Walls (1) (0.12)	OK	
Party walls	0.2	0	Party Wall (1) (0)	N/A	
Curtain walls	1.6	0	N/A	N/A	
Floors	0.18	N/A	N/A	N/A	
Roofs	0.16	N/A	N/A	N/A	
Windows, doors,	1.6	0.9	West Windows/Door (0.9)	OK	
and roof windows					
Rooflights	2.2	N/A	N/A	N/A	

2b Envelope elements (better than typically expected values are flagged with a subsequent (!))				
Name	Net area [m ²]	U-Value [W/m ² K]		
Exposed wall: Walls (1)	7.34	0.12 (!)		
Sheltered wall: Walls (2)	27.09	0.11 (!)		
Party wall: Party Wall (1)	61.05	0 (!)		

2c Openings (better than typically expected values are flagged with a subsequent (!))					
Name	Area [m ²]	Orientation	Frame factor	U-Value [W/m ² K]	
West Windows/Door, Glazinf	7	West	0.7	0.9 (!)	
Windows/Door					
West Windows/Door, Glazinf	6.25	West	0.7	0.9 (!)	
Windows/Door					
West Windows/Door, Glazinf	6.5	West	0.7	0.9 (!)	
Windows/Door					

2d Thermal bridging (better than typically expected values are flagged with a subsequent (!))						
Building part 1 -	Main Dwelling: Thermal bridging ca	alculated from linear thermal transm	ittances for each	junction		
Main element	Main element Junction detail Source Psi value Drawing / [W/mK] reference					
External wall	E1: Steel lintel with perforated steel base plate	Government-approved scheme	0.5			

Main element	Junction detail	Source	Psi value [W/mK]	Drawing / reference
External wall	E3: Sill	Government-approved scheme	0.04	
External wall	E4: Jamb	Government-approved scheme	0.05	
External wall	E7: Party floor between dwellings (in blocks of flats)	Government-approved scheme	0.07	
External wall	E16: Corner (normal)	Government-approved scheme	0.09	
External wall	E18: Party wall between dwellings	Government-approved scheme	0.06	

3 Air permeability (better than typically expected values are flagged with a subsequent (!))		
Maximum permitted air permeability at 50Pa	8 m ³ /hm ²	
Dwelling air permeability at 50Pa	4 m ³ /hm ² , Measured value	OK
Air permeability test certificate reference		·

4 Space heating		
Main heating system 1: Heat pump with radiators or underfloor heating - Electricity		
Efficiency	263.8%	
Emitter type	Radiators	
Flow temperature	45°C	
System type	Heat Pump	
Manufacturer	Grant Engineering (UK) Ltd	
Model	AERONA3	
Commissioning		
Secondary heating system: N/A		
Fuel	N/A	
Efficiency	N/A	
Commissioning		

5 Hot water		
Cylinder/store - type: Cylinder		
Capacity	200 litres	
Declared heat loss	1.65 kWh/day	
Primary pipework insulated	Yes	
Manufacturer		
Model		
Commissioning		
Waste water heat recovery system 1 - type: N/A		
Efficiency		
Manufacturer		
Model		

6 Controls		
Main heating 1 - type: Time and temperature zone control by arrangement of plumbing and electrical services		
Function		
Ecodesign class		
Manufacturer		
Model		
Water heating - type: Cylinder thermostat and HW separately timed		
Manufacturer		
Model		

7 Lighting		
Minimum permitted light source efficacy	75 lm/W	
Lowest light source efficacy	75 lm/W	ОК
External lights control	N/A	

8 Mechanical ventilation		
System type: N/A		
Maximum permitted specific fan power	N/A	
Specific fan power	N/A	N/A
Minimum permitted heat recovery	N/A	
efficiency		
Heat recovery efficiency	N/A	N/A
Manufacturer/Model		
Commissioning		

9 Local generation		
Technology type: Photovoltaic system		
Peak power	0.75 kWp	
Orientation	South	
Pitch	30°	
Overshading	None or very little	
Manufacturer		
MCS certificate		
10 Heat networks		
N/A		
11 Supporting documentary evidence		
Documentary evidence identified in 11.1	and 11.2 is needed to confirm the data values used for any	
· ·	eclarations made, and tests performed as reflected in this	
"As built" BREL Compliance Report are of	correct.	
11.1 SAP Conventions, Appendix 1 (doc	cumentary evidence) schedules the minimum	
documentary evidence required.		
11.2 Indicative photographic evidence of	f key stages during construction (guidance within Approved	
	B) that confirms the products identified in this BREL	
	dwelling, and workmanship is of sufficient quality to support	
the calculated values claimed in 2a		
12 Declarations		
12 Declarations		
a. Assessor Declaration	infirmation that the contents of this RREL Compliance Penert	
a. Assessor Declaration This declaration by the assessor is co	nfirmation that the contents of this BREL Compliance Report	
a. Assessor Declaration This declaration by the assessor is coare a true and accurate reflection bas	ed upon the design and construction information submitted for	
a. Assessor Declaration This declaration by the assessor is coare a true and accurate reflection bas this dwelling for the purpose of carrying.	ed upon the design and construction information submitted for ago out the assessment, and that the supporting documentary	
a. Assessor Declaration This declaration by the assessor is co are a true and accurate reflection bas this dwelling for the purpose of carryir evidence (identified in 11.1 and 11.2)	ed upon the design and construction information submitted for ng out the assessment, and that the supporting documentary pursuant to Part L of the Building Regulations 2010 (as	
a. Assessor Declaration This declaration by the assessor is co are a true and accurate reflection bas this dwelling for the purpose of carryir evidence (identified in 11.1 and 11.2)	ed upon the design and construction information submitted for ago out the assessment, and that the supporting documentary	
a. Assessor Declaration This declaration by the assessor is co are a true and accurate reflection bas this dwelling for the purpose of carryir evidence (identified in 11.1 and 11.2)	ed upon the design and construction information submitted for ng out the assessment, and that the supporting documentary pursuant to Part L of the Building Regulations 2010 (as	
a. Assessor Declaration This declaration by the assessor is coare a true and accurate reflection bas this dwelling for the purpose of carrying evidence (identified in 11.1 and 11.2) amended) has been reviewed in the co	ed upon the design and construction information submitted for any out the assessment, and that the supporting documentary pursuant to Part L of the Building Regulations 2010 (as ourse of preparing this BREL Compliance Report.	
a. Assessor Declaration This declaration by the assessor is co are a true and accurate reflection bas this dwelling for the purpose of carryir evidence (identified in 11.1 and 11.2)	ed upon the design and construction information submitted for ng out the assessment, and that the supporting documentary pursuant to Part L of the Building Regulations 2010 (as	
a. Assessor Declaration This declaration by the assessor is coare a true and accurate reflection bas this dwelling for the purpose of carrying evidence (identified in 11.1 and 11.2) amended) has been reviewed in the co	ed upon the design and construction information submitted for any out the assessment, and that the supporting documentary pursuant to Part L of the Building Regulations 2010 (as ourse of preparing this BREL Compliance Report.	
a. Assessor Declaration This declaration by the assessor is coare a true and accurate reflection bas this dwelling for the purpose of carrying evidence (identified in 11.1 and 11.2) amended) has been reviewed in the co	ed upon the design and construction information submitted for any out the assessment, and that the supporting documentary pursuant to Part L of the Building Regulations 2010 (as ourse of preparing this BREL Compliance Report. Assessor ID:	
a. Assessor Declaration This declaration by the assessor is coare a true and accurate reflection bas this dwelling for the purpose of carrying evidence (identified in 11.1 and 11.2) amended) has been reviewed in the co	ed upon the design and construction information submitted for any out the assessment, and that the supporting documentary pursuant to Part L of the Building Regulations 2010 (as ourse of preparing this BREL Compliance Report.	
a. Assessor Declaration This declaration by the assessor is coare a true and accurate reflection bas this dwelling for the purpose of carrying evidence (identified in 11.1 and 11.2) amended) has been reviewed in the cost	ed upon the design and construction information submitted for any out the assessment, and that the supporting documentary pursuant to Part L of the Building Regulations 2010 (as ourse of preparing this BREL Compliance Report. Assessor ID:	
a. Assessor Declaration This declaration by the assessor is coare a true and accurate reflection bas this dwelling for the purpose of carrying evidence (identified in 11.1 and 11.2) amended) has been reviewed in the co	ed upon the design and construction information submitted for any out the assessment, and that the supporting documentary pursuant to Part L of the Building Regulations 2010 (as ourse of preparing this BREL Compliance Report. Assessor ID: Date:	
a. Assessor Declaration This declaration by the assessor is coare a true and accurate reflection bas this dwelling for the purpose of carrying evidence (identified in 11.1 and 11.2) amended) has been reviewed in the cost Signed: Name: b. Client Declaration This declaration by the client is confirmation.	ed upon the design and construction information submitted for any out the assessment, and that the supporting documentary pursuant to Part L of the Building Regulations 2010 (as ourse of preparing this BREL Compliance Report. Assessor ID: Date:	
a. Assessor Declaration This declaration by the assessor is considered are a true and accurate reflection based this dwelling for the purpose of carrying evidence (identified in 11.1 and 11.2) amended) has been reviewed in the considered. Signed: Name: b. Client Declaration This declaration by the client is confirmation according to the specifications set out.	ed upon the design and construction information submitted for ag out the assessment, and that the supporting documentary pursuant to Part L of the Building Regulations 2010 (as ourse of preparing this BREL Compliance Report. Assessor ID: Date: mation that the dwelling has been constructed and completed in this BREL Compliance Report, and that photographic	
a. Assessor Declaration This declaration by the assessor is considered are a true and accurate reflection based this dwelling for the purpose of carrying evidence (identified in 11.1 and 11.2) amended) has been reviewed in the considered. Signed: Name: b. Client Declaration This declaration by the client is confirmation according to the specifications set out.	ed upon the design and construction information submitted for any out the assessment, and that the supporting documentary pursuant to Part L of the Building Regulations 2010 (as ourse of preparing this BREL Compliance Report. Assessor ID: Date:	
a. Assessor Declaration This declaration by the assessor is considered are a true and accurate reflection based this dwelling for the purpose of carrying evidence (identified in 11.1 and 11.2) amended) has been reviewed in the considered. Signed: Name: b. Client Declaration This declaration by the client is confirmation according to the specifications set out.	ed upon the design and construction information submitted for ag out the assessment, and that the supporting documentary pursuant to Part L of the Building Regulations 2010 (as ourse of preparing this BREL Compliance Report. Assessor ID: Date: mation that the dwelling has been constructed and completed in this BREL Compliance Report, and that photographic	
a. Assessor Declaration This declaration by the assessor is coare a true and accurate reflection bas this dwelling for the purpose of carrying evidence (identified in 11.1 and 11.2) amended) has been reviewed in the coarsesses. Signed: Name: b. Client Declaration This declaration by the client is confirmaccording to the specifications set out evidence of key stages, as described	ed upon the design and construction information submitted for ag out the assessment, and that the supporting documentary pursuant to Part L of the Building Regulations 2010 (as ourse of preparing this BREL Compliance Report. Assessor ID: Date: mation that the dwelling has been constructed and completed in this BREL Compliance Report, and that photographic in 11.2, has been provided to the Assessor for this dwelling.	
a. Assessor Declaration This declaration by the assessor is coare a true and accurate reflection bas this dwelling for the purpose of carrying evidence (identified in 11.1 and 11.2) amended) has been reviewed in the coare. Signed: Name: b. Client Declaration This declaration by the client is confirmaccording to the specifications set out.	ed upon the design and construction information submitted for ag out the assessment, and that the supporting documentary pursuant to Part L of the Building Regulations 2010 (as ourse of preparing this BREL Compliance Report. Assessor ID: Date: mation that the dwelling has been constructed and completed in this BREL Compliance Report, and that photographic	

Date:

Name:

Approved Document L1 2021 Edition, England assessed by Array SAP 10 program, Array

Date: Sat 16 Mar 2024 13:25:35

Project Information			
Assessed By	Giovanni Maurizi	Building Type	Flat, Semi-detached
OCDEA Registration	EES/022694	Assessment Date	2024-03-16

Dwelling Details			
Assessment Type	As built	Total Floor Area	62 m ²
Site Reference	Flat 18	Plot Reference	Flat 18 Be Lean
Address			

Client Details	
Name	Abbas Datoo
Company	n/a
Address	1a , Croydon, CR2 6EA

1a Target emission rate and dwelling emission i	rate	
Fuel for main heating system	Electricity	
Target carbon dioxide emission rate	12.83 kgCO ₂ /m ²	
Dwelling carbon dioxide emission rate	4.3 kgCO ₂ /m ²	OK
1b Target primary energy rate and dwelling prim	nary energy	
Target primary energy	68.44 kWh _{PE} /m ²	
Dwelling primary energy	45.55 kWh _{PE} /m ²	OK
1c Target fabric energy efficiency and dwelling	fabric energy efficiency	
Target fabric energy efficiency	29.0 kWh/m²	
Dwelling fabric energy efficiency	26.9 kWh/m ²	OK

2a Fabric U-values	•			
Element	Maximum permitted average U-Value [W/m²K]	Dwelling average U-Value [W/m²K]	Element with highest individual U-Value	
External walls	0.26	0.11	Walls (1) (0.12)	OK
Party walls	0.2	0	Party Wall (1) (0)	N/A
Curtain walls	1.6	0	N/A	N/A
Floors	0.18	N/A	N/A	N/A
Roofs	0.16	N/A	N/A	N/A
Windows, doors,	1.6	0.9	West Windows/Door (0.9)	OK
and roof windows				
Rooflights	2.2	N/A	N/A	N/A

2b Envelope elements (better than typically expected values are flagged with a subsequent (!))		
Name	Net area [m ²]	U-Value [W/m ² K]
Exposed wall: Walls (1)	7.34	0.12 (!)
Sheltered wall: Walls (2)	27.09	0.11 (!)
Party wall: Party Wall (1)	61.05	0 (!)

2c Openings (better than typically expected values are flagged with a subsequent (!))				
Name	Area [m ²]	Orientation	Frame factor	U-Value [W/m ² K]
West Windows/Door, Glazinf	7	West	0.7	0.9 (!)
Windows/Door				
West Windows/Door, Glazinf	6.25	West	0.7	0.9 (!)
Windows/Door				
West Windows/Door, Glazinf	6.5	West	0.7	0.9 (!)
Windows/Door				

2d Thermal bridging (better than typically expected values are flagged with a subsequent (!))				
Building part 1 -	Main Dwelling: Thermal bridging ca	alculated from linear thermal transm	ittances for each	junction
Main element	Junction detail	Source	Psi value [W/mK]	Drawing / reference
External wall	E1: Steel lintel with perforated steel base plate	Government-approved scheme	0.5	

Main element	Junction detail	Source	Psi value [W/mK]	Drawing / reference
External wall	E3: Sill	Government-approved scheme	0.04	
External wall	E4: Jamb	Government-approved scheme	0.05	
External wall	E7: Party floor between dwellings (in blocks of flats)	Government-approved scheme	0.07	
External wall	E16: Corner (normal)	Government-approved scheme	0.09	
External wall	E18: Party wall between dwellings	Government-approved scheme	0.06	

3 Air permeability (better than typically expected values are flagged with a subsequent (!))		
Maximum permitted air permeability at 50Pa	8 m ³ /hm ²	
Dwelling air permeability at 50Pa	4 m ³ /hm ² , Measured value	OK
Air permeability test certificate reference		·

4 Space heating	
Main heating system 1: Heat pump with	radiators or underfloor heating - Electricity
Efficiency	263.8%
Emitter type	Radiators
Flow temperature	45°C
System type	Heat Pump
Manufacturer	Grant Engineering (UK) Ltd
Model	AERONA3
Commissioning	
Secondary heating system: N/A	
Fuel	N/A
Efficiency	N/A
Commissioning	

5 Hot water	
Cylinder/store - type: Cylinder	
Capacity	200 litres
Declared heat loss	1.65 kWh/day
Primary pipework insulated	Yes
Manufacturer	
Model	
Commissioning	
Waste water heat recovery system 1 -	type: N/A
Efficiency	
Manufacturer	
Model	

6 Controls		
Main heating 1 - type: Time and tempera	ature zone control by arrangement of plumbing and electrical services	
Function		
Ecodesign class		
Manufacturer		
Model		
Water heating - type: Cylinder thermostat and HW separately timed		
Manufacturer		
Model		

7 Lighting		
Minimum permitted light source efficacy	75 lm/W	
Lowest light source efficacy	75 lm/W	OK
External lights control	N/A	

8 Mechanical ventilation		
System type: N/A		
Maximum permitted specific fan power	N/A	
Specific fan power	N/A	N/A
Minimum permitted heat recovery	N/A	
efficiency		
Heat recovery efficiency	N/A	N/A
Manufacturer/Model		
Commissioning		

9 Local generation

N/A	
10 Heat networks	
N/A	
11 Supporting documentary evidence	
Documentary evidence identified in 11.1 and 11.2 is needed to confirm the data values used for any	

Documentary evidence identified in 11.1 and 11.2 is needed to confirm the data values used for any calculations undertaken, manufacturer declarations made, and tests performed as reflected in this "As built" BREL Compliance Report are correct.

- 11.1 SAP Conventions, Appendix 1 (documentary evidence) schedules the minimum documentary evidence required.
- 11.2 Indicative photographic evidence of key stages during construction (guidance within Approved Document L, Volume 1 Appendix B) that confirms the products identified in this BREL Compliance Report are used in this dwelling, and workmanship is of sufficient quality to support the calculated values claimed in 2a to 2d.

the calculated values claimed in 2a to 2d.		
12 Declarations		
a. Assessor Declaration		
This declaration by the assessor is confirmation that the contents of this BREL Compliance Report are a true and accurate reflection based upon the design and construction information submitted for this dwelling for the purpose of carrying out the assessment, and that the supporting documentary evidence (identified in 11.1 and 11.2) pursuant to Part L of the Building Regulations 2010 (as amended) has been reviewed in the course of preparing this BREL Compliance Report.		
Signed:	Assessor ID:	
Name:	Date:	
b. Client Declaration		
This declaration by the client is confirmation that the dwelling has been constructed and completed according to the specifications set out in this BREL Compliance Report, and that photographic evidence of key stages, as described in 11.2, has been provided to the Assessor for this dwelling.		
Signed:	Organisation:	
Name:	Date:	

Approved Document L1 2021 Edition, England assessed by Array SAP 10 program, Array

Date: Sat 16 Mar 2024 13:25:35

Project Information				
Assessed By	Giovanni Maurizi	Building Type	Flat, Semi-detached	
OCDEA Registration	EES/022694	Assessment Date	2024-03-16	

Dwelling Details			
Assessment Type	As built	Total Floor Area	77 m ²
Site Reference	Flat 19	Plot Reference	Flat 19 Baseline
Address			

Client Details	
Name	Abbas Datoo
Company	n/a
Address	1a , Croydon, CR2 6EA

1a Target emission rate and dwelling emission	rate			
Fuel for main heating system	Electricity			
Target carbon dioxide emission rate	12.2 kgCO ₂ /m ²			
Dwelling carbon dioxide emission rate	5.36 kgCO ₂ /m ²	OK		
1b Target primary energy rate and dwelling pri	mary energy			
Target primary energy	64.88 kWh _{PE} /m ²			
Dwelling primary energy	55.99 kWh _{PE} /m ²	OK		
1c Target fabric energy efficiency and dwelling fabric energy efficiency				
Target fabric energy efficiency	31.1 kWh/m ²			
Dwelling fabric energy efficiency	53.0 kWh/m ²	FAIL		

2a Fabric U-values				
Element	Maximum permitted average U-Value [W/m²K]	Dwelling average U-Value [W/m ² K]	Element with highest individual U-Value	
External walls	0.26	0.26	Walls (1) (0.26)	OK
Party walls	0.2	0	Party Wall (1) (0)	N/A
Curtain walls	1.6	0	N/A	N/A
Floors	0.18	N/A	N/A	N/A
Roofs	0.16	N/A	N/A	N/A
Windows, doors,	1.6	1.6	West Windows/Door (1.6)	OK
and roof windows				
Rooflights	2.2	N/A	N/A	N/A

2b Envelope elements (better than typically expected values are flagged with a subsequent (!))			
Name	Net area [m ²]	U-Value [W/m ² K]	
Exposed wall: Walls (1)	39.135	0.26	
Sheltered wall: Walls (2)	3.9	0.22	
Party wall: Party Wall (1)	53.34	0 (!)	

2c Openings (better than typically expected values are flagged with a subsequent (!))				
Name	Area [m ²]	Orientation	Frame factor	U-Value [W/m ² K]
West Windows/Door, Glazinf	6.25	West	0.7	1.6
Windows/Door				
West Windows/Door, Glazinf	3.75	West	0.7	1.6
Windows/Door				
West Windows/Door, Glazinf	3.75	West	0.7	1.6
Windows/Door				
West Windows/Door, Glazinf	8.375	West	0.7	1.6
Windows/Door				
East Windows/Door, Glazinf	3.75	East	0.7	1.6
Windows/Door				
East Windows/Door, Glazinf	3.75	East	0.7	1.6
Windows/Door				

2d Thermal bridging (better than typically expected values are flagged with a subsequent (!)) Building part 1 - Main Dwelling: SAP default y-value (0.2 W/m²K) used for thermal bridging

3 Air permeability (better than typically expected values are flagged with a subsequent (!))			
Maximum permitted air permeability at 50Pa	8 m ³ /hm ²		
Dwelling air permeability at 50Pa	8 m ³ /hm ² , Measured value	OK	
Air permeability test certificate reference			

4 Space heating	
Main heating system 1: Heat pump with	radiators or underfloor heating - Electricity
Efficiency	263.2%
Emitter type	Radiators
Flow temperature	45°C
System type	Heat Pump
Manufacturer	Grant Engineering (UK) Ltd
Model	AERONA3
Commissioning	
Secondary heating system: N/A	
Fuel	N/A
Efficiency	N/A
Commissioning	

5 Hot water	
Cylinder/store - type: Cylinder	
Capacity	200 litres
Declared heat loss	1.65 kWh/day
Primary pipework insulated	Yes
Manufacturer	
Model	
Commissioning	
Waste water heat recovery system 1 -	type: N/A
Efficiency	
Manufacturer	
Model	

6 Controls	
Main heating 1 - type: Time and tempera	ature zone control by arrangement of plumbing and electrical services
Function	
Ecodesign class	
Manufacturer	
Model	
Water heating - type: Cylinder thermosta	at and HW separately timed
Manufacturer	
Model	

7 Lighting		
Minimum permitted light source efficacy	75 lm/W	
Lowest light source efficacy	75 lm/W	OK
External lights control	N/A	

8 Mechanical ventilation		
System type: N/A		
Maximum permitted specific fan power	N/A	
Specific fan power	N/A	N/A
Minimum permitted heat recovery	N/A	
efficiency		
Heat recovery efficiency	N/A	N/A
Manufacturer/Model		
Commissioning		

9 Local generation	
N/A	

10 Heat networks	
N/A	

Supporting documentary evidence Documentary evidence identified in 11.1 and 11.2 is needed to confirm the data values used for any calculations undertaken, manufacturer declarations made, and tests performed as reflected in this "As built" BREL Compliance Report are correct. 11.1 SAP Conventions, Appendix 1 (documentary evidence) schedules the minimum documentary evidence required.

11.2 Indicative photographic evidence of key stages during construction (guidance within Approved Document L, Volume 1 – Appendix B) that confirms the products identified in this BREL Compliance Report are used in this dwelling, and workmanship is of sufficient quality to support the calculated values claimed in 2a to 2d.

the calculated values claimed in Za to Zu.		
12 Declarations		
a. Assessor Declaration		
This declaration by the assessor is confirmation that the contents of this BREL Compliance Report are a true and accurate reflection based upon the design and construction information submitted for this dwelling for the purpose of carrying out the assessment, and that the supporting documentary evidence (identified in 11.1 and 11.2) pursuant to Part L of the Building Regulations 2010 (as amended) has been reviewed in the course of preparing this BREL Compliance Report.		
Signed:	Assessor ID:	
Name:	Date:	
b. Client Declaration		
This declaration by the client is confirmation that the dwelli according to the specifications set out in this BREL Compli evidence of key stages, as described in 11.2, has been pro	ance Report, and that photographic	
Signed:	Organisation:	
Name:	Date:	

Approved Document L1 2021 Edition, England assessed by Array SAP 10 program, Array

Date: Sat 16 Mar 2024 13:25:35

Project Information			
Assessed By	Giovanni Maurizi	Building Type	Flat, Semi-detached
OCDEA Registration	EES/022694	Assessment Date	2024-03-16

Dwelling Details			
Assessment Type	As built	Total Floor Area	77 m ²
Site Reference	Flat 19	Plot Reference	Flat 19 Be Green
Address		•	

Client Details	
Name	Abbas Datoo
Company	n/a
Address	1a , Croydon, CR2 6EA

1a Target emission rate and dwelling emission	rate	
Fuel for main heating system	Electricity	
Target carbon dioxide emission rate	12.32 kgCO₂/m²	
Dwelling carbon dioxide emission rate	2.93 kgCO ₂ /m ²	OK
1b Target primary energy rate and dwelling prir	nary energy	
Target primary energy	65.54 kWh _{PE} /m ²	
Dwelling primary energy	30.24 kWh _{PE} /m ²	OK
1c Target fabric energy efficiency and dwelling	fabric energy efficiency	
Target fabric energy efficiency	31.7 kWh/m ²	
Dwelling fabric energy efficiency	30.3 kWh/m ²	OK

2a Fabric U-values				
Element	Maximum permitted average U-Value [W/m²K]	Dwelling average U-Value [W/m ² K]	Element with highest individual U-Value	
External walls	0.26	0.12	Walls (1) (0.12)	OK
Party walls	0.2	0	Party Wall (1) (0)	N/A
Curtain walls	1.6	0	N/A	N/A
Floors	0.18	N/A	N/A	N/A
Roofs	0.16	N/A	N/A	N/A
Windows, doors,	1.6	0.9	West Windows/Door (0.9)	ОК
and roof windows				
Rooflights	2.2	N/A	N/A	N/A

2b Envelope elements (better than typically expected values are flagged with a subsequent (!))		
Name	Net area [m ²]	U-Value [W/m ² K]
Exposed wall: Walls (1)	39.135	0.12 (!)
Sheltered wall: Walls (2)	3.9	0.11 (!)
Party wall: Party Wall (1)	53.34	0 (!)

2c Openings (better than typically expected values are flagged with a subsequent (!))				
Name	Area [m ²]	Orientation	Frame factor	U-Value [W/m ² K]
West Windows/Door, Glazinf	6.25	West	0.7	0.9 (!)
Windows/Door				
West Windows/Door, Glazinf	3.75	West	0.7	0.9 (!)
Windows/Door				
West Windows/Door, Glazinf	3.75	West	0.7	0.9 (!)
Windows/Door				
West Windows/Door, Glazinf	8.375	West	0.7	0.9 (!)
Windows/Door				
East Windows/Door, Glazinf	3.75	East	0.7	0.9 (!)
Windows/Door				
East Windows/Door, Glazinf	3.75	East	0.7	0.9 (!)
Windows/Door				

Main element	Junction detail	Source	Psi value [W/mK]	Drawing / reference
External wall	E1: Steel lintel with perforated steel base plate	Government-approved scheme	0.5	
External wall	E3: Sill	Government-approved scheme	0.04	
External wall	E4: Jamb	Government-approved scheme	0.05	
External wall	E7: Party floor between dwellings (in blocks of flats)	Government-approved scheme	0.07	
External wall	E16: Corner (normal)	Government-approved scheme	0.09	
External wall	E18: Party wall between dwellings	Government-approved scheme	0.06	

3 Air permeability (better than typically expected values are flagged with a subsequent (!))			
Maximum permitted air permeability at 50Pa	8 m ³ /hm ²		
Dwelling air permeability at 50Pa	4 m ³ /hm ² , Measured value	OK	
Air permeability test certificate reference			

4 Space heating			
Main heating system 1: Heat pump with	radiators or underfloor heating - Electricity		
Efficiency	264.3%		
Emitter type	Radiators		
Flow temperature	45°C		
System type	Heat Pump		
Manufacturer	Grant Engineering (UK) Ltd		
Model	AERONA3		
Commissioning			
Secondary heating system: N/A	Secondary heating system: N/A		
Fuel	N/A		
Efficiency	N/A		
Commissioning			

5 Hot water	
Cylinder/store - type: Cylinder	
Capacity	200 litres
Declared heat loss	1.65 kWh/day
Primary pipework insulated	Yes
Manufacturer	
Model	
Commissioning	
Waste water heat recovery system 1 -	type: N/A
Efficiency	
Manufacturer	
Model	

6 Controls	
Main heating 1 - type: Time and tempera	ature zone control by arrangement of plumbing and electrical services
Function	
Ecodesign class	
Manufacturer	
Model	
Water heating - type: Cylinder thermosta	at and HW separately timed
Manufacturer	
Model	

7 Lighting		
Minimum permitted light source efficacy	75 lm/W	
Lowest light source efficacy	75 lm/W	OK
External lights control	N/A	

8 Mechanical ventilation				
System type: N/A				
Maximum permitted specific fan power	N/A			
Specific fan power	N/A		N/A	
Minimum permitted heat recovery	N/A			
efficiency				
Heat recovery efficiency	N/A		N/A	
Manufacturer/Model	1 1 1 1 1		11-4-1	
Commissioning				
9 Local generation	(4)			
Technology type: Photovoltaic system				
Peak power	0.75 kWp			
Orientation	South			
Pitch	30°			
Overshading	None or very little			
Manufacturer				
MCS certificate				
10 Heat networks				
N/A				
11 Supporting documentary evidence				
Documentary evidence identified in 11.1	and 11.2 is needed to	o confirm the data values used for any		
calculations undertaken, manufacturer d	eclarations made, and	d tests performed as reflected in this		
"As built" BREL Compliance Report are	correct.			
11.1 SAP Conventions, Appendix 1 (doc	cumentary evidence)	schedules the minimum		
documentary evidence required.				
11.2 Indicative photographic evidence of key stages during construction (guidance within Approved				
Document L, Volume 1 – Appendix B) that confirms the products identified in this BREL				
Compliance Report are used in this dwelling, and workmanship is of sufficient quality to support				
the calculated values claimed in 2a to 2d.				
40 De elemeticos			•	
12 Declarations				
a. Assessor Declaration	6 6 4 6			
		ontents of this BREL Compliance Report		
		nd construction information submitted for		
		nt, and that the supporting documentary		
evidence (identified in 11.1 and 11.2)				
amended) has been reviewed in the o	course of preparing th	is BREL Compliance Report.		
Signed:		Assessor ID:		
Name:		Date:		
b. Client Declaration				
This declaration by the client is confir	mation that the dwelli	ng has been constructed and completed		
according to the specifications set our	t in this BREL Compli	ance Report, and that photographic		
evidence of key stages, as described	in 11.2, has been pro	pyided to the Assessor for this dwelling.		
Signed:		Organisation:		
Name:		Date:		

Approved Document L1 2021 Edition, England assessed by Array SAP 10 program, Array

Date: Sat 16 Mar 2024 13:25:35

Project Information			
Assessed By	Giovanni Maurizi	Building Type	Flat, Semi-detached
OCDEA Registration	EES/022694	Assessment Date	2024-03-16

Dwelling Details			
Assessment Type	As built	Total Floor Area	77 m ²
Site Reference	Flat 19	Plot Reference	Flat 19 Be Lean
Address			

Client Details	
Name	Abbas Datoo
Company	n/a
Address	1a , Croydon, CR2 6EA

1a Target emission rate and dwelling emission i	rato			
Fuel for main heating system	Electricity			
Target carbon dioxide emission rate	12.32 kgCO ₂ /m ²			
Dwelling carbon dioxide emission rate	4.03 kgCO ₂ /m ²	ОК		
1b Target primary energy rate and dwelling primary energy				
Target primary energy	65.54 kWh _{PE} /m ²			
Dwelling primary energy	42.59 kWh _{PE} /m ²	OK		
1c Target fabric energy efficiency and dwelling fabric energy efficiency				
Target fabric energy efficiency	31.7 kWh/m ²			
Dwelling fabric energy efficiency	30.3 kWh/m ²	OK		

2a Fabric U-values				
Element	Maximum permitted average U-Value [W/m²K]	Dwelling average U-Value [W/m²K]	Element with highest individual U-Value	
External walls	0.26	0.12	Walls (1) (0.12)	OK
Party walls	0.2	0	Party Wall (1) (0)	N/A
Curtain walls	1.6	0	N/A	N/A
Floors	0.18	N/A	N/A	N/A
Roofs	0.16	N/A	N/A	N/A
Windows, doors,	1.6	0.9	West Windows/Door (0.9)	OK
and roof windows				
Rooflights	2.2	N/A	N/A	N/A

2b Envelope elements (better than typically expected values are flagged with a subsequent (!))			
Name	Net area [m ²]	U-Value [W/m ² K]	
Exposed wall: Walls (1)	39.135	0.12 (!)	
Sheltered wall: Walls (2)	3.9	0.11 (!)	
Party wall: Party Wall (1)	53.34	0 (!)	

2c Openings (better than typically expected values are flagged with a subsequent (!))				
Name	Area [m ²]	Orientation	Frame factor	U-Value [W/m ² K]
West Windows/Door, Glazinf	6.25	West	0.7	0.9 (!)
Windows/Door				
West Windows/Door, Glazinf	3.75	West	0.7	0.9 (!)
Windows/Door				
West Windows/Door, Glazinf	3.75	West	0.7	0.9 (!)
Windows/Door				
West Windows/Door, Glazinf	8.375	West	0.7	0.9 (!)
Windows/Door				
East Windows/Door, Glazinf	3.75	East	0.7	0.9 (!)
Windows/Door				
East Windows/Door, Glazinf	3.75	East	0.7	0.9 (!)
Windows/Door				

Main element	Junction detail	Source	Psi value [W/mK]	Drawing / reference
External wall	E1: Steel lintel with perforated steel base plate	Government-approved scheme	0.5	
External wall	E3: Sill	Government-approved scheme	0.04	
External wall	E4: Jamb	Government-approved scheme	0.05	
External wall	E7: Party floor between dwellings (in blocks of flats)	Government-approved scheme	0.07	
External wall	E16: Corner (normal)	Government-approved scheme	0.09	
External wall	E18: Party wall between dwellings	Government-approved scheme	0.06	

3 Air permeability (better than typically expected values are flagged with a subsequent (!))				
Maximum permitted air permeability at 50Pa	8 m ³ /hm ²			
Dwelling air permeability at 50Pa	4 m ³ /hm ² , Measured value	OK		
Air permeability test certificate reference				

4 Space heating				
Main heating system 1: Heat pump with	Main heating system 1: Heat pump with radiators or underfloor heating - Electricity			
Efficiency	264.3%			
Emitter type	Radiators			
Flow temperature	45°C			
System type	Heat Pump			
Manufacturer	Grant Engineering (UK) Ltd			
Model	AERONA3			
Commissioning				
Secondary heating system: N/A				
Fuel	N/A			
Efficiency	N/A			
Commissioning				

5 Hot water			
Cylinder/store - type: Cylinder			
Capacity	200 litres		
Declared heat loss	1.65 kWh/day		
Primary pipework insulated	Yes		
Manufacturer			
Model			
Commissioning			
Waste water heat recovery system 1 - type: N/A			
Efficiency			
Manufacturer			
Model			

6 Controls				
Main heating 1 - type: Time and tempera	Main heating 1 - type: Time and temperature zone control by arrangement of plumbing and electrical services			
Function				
Ecodesign class				
Manufacturer				
Model				
Water heating - type: Cylinder thermostat and HW separately timed				
Manufacturer				
Model				

7 Lighting			
Minimum permitted light source efficacy	75 lm/W		
Lowest light source efficacy	75 lm/W	OK	
External lights control	N/A		

8 Mechanical ventilation				
System type: N/A				
Maximum permitted specific fan power	N/A			
Specific fan power	N/A		N/A	
Minimum permitted heat recovery	N/A		•	
efficiency				
Heat recovery efficiency	N/A		N/A	
Manufacturer/Model				
Commissioning				
9 Local generation				
N/A				
10 Heat networks				
N/A				
44 Commention of a commentation and identical				
11 Supporting documentary evidence				
Documentary evidence identified in 11.1 calculations undertaken, manufacturer de				
"As built" BREL Compliance Report are		d tests performed as reflected in this		
11.1 SAP Conventions, Appendix 1 (doc		schedules the minimum		
documentary evidence required.	differitary evidence)	scriedules trie minimum		
11.2 Indicative photographic evidence o	f kay stages during o	onetruction (quidance within Approved		
Document L, Volume 1 – Appendix B) that confirms the products identified in this BREL Compliance Report are used in this dwelling, and workmanship is of sufficient quality to support				
	the calculated values claimed in 2a to 2d.			
	10 20.			
12 Declarations				
a. Assessor Declaration		retards of this DDEL Occupions Depart		
=		ontents of this BREL Compliance Report		
		nd construction information submitted for		
		nt, and that the supporting documentary		
evidence (identified in 11.1 and 11.2)	•	• • • • • • • • • • • • • • • • • • • •		
amended) has been reviewed in the course of preparing this BREL Compliance Report.				
Signed:		Assessor ID:		
Oigned.	ngrieu.			
Name: Date:				
b. Client Declaration				
This declaration by the client is confirmation that the dwelling has been constructed and completed				
according to the specifications set out in this BREL Compliance Report, and that photographic				
evidence of key stages, as described in 11.2, has been provided to the Assessor for this dwelling.				
Signed:		Organisation:		

Date:

Name:

Approved Document L1 2021 Edition, England assessed by Array SAP 10 program, Array

Date: Sat 16 Mar 2024 13:25:36

Project Information			
Assessed By	Giovanni Maurizi	Building Type	Flat, Semi-detached
OCDEA Registration	EES/022694	Assessment Date	2024-03-16

Dwelling Details			
Assessment Type	As built	Total Floor Area	52 m ²
Site Reference	Flat 20	Plot Reference	Flat 20 Baseline
Address		·	

Client Details	
Name	Abbas Datoo
Company	n/a
Address	1a , Croydon, CR2 6EA

1a Target emission rate and dwelling emission rate				
Fuel for main heating system	Electricity			
Target carbon dioxide emission rate	13.07 kgCO ₂ /m ²			
Dwelling carbon dioxide emission rate	5.24 kgCO ₂ /m ²	OK		
1b Target primary energy rate and dwelling primary energy				
Target primary energy	69.97 kWh _{PE} /m ²			
Dwelling primary energy	55.37 kWh _{PE} /m ²	OK		
1c Target fabric energy efficiency and dwelling fabric energy efficiency				
Target fabric energy efficiency	25.5 kWh/m ²			
Dwelling fabric energy efficiency	38.3 kWh/m ²	FAIL		

2a Fabric U-values					
Element	Maximum permitted average U-Value [W/m²K]	Dwelling average U-Value [W/m²K]	Element with highest individual U-Value		
External walls	0.26	0.24	Walls (1) (0.26)	OK	
Party walls	0.2	0	Party Wall (1) (0)	N/A	
Curtain walls	1.6	0	N/A	N/A	
Floors	0.18	N/A	N/A	N/A	
Roofs	0.16	N/A	N/A	N/A	
Windows, doors,	1.6	1.6	West Windows/Door (1.6)	OK	
and roof windows					
Rooflights	2.2	N/A	N/A	N/A	

2b Envelope elements (better than typically expected values are flagged with a subsequent (!))			
Name	Net area [m ²]	U-Value [W/m ² K]	
Exposed wall: Walls (1)	7.96	0.26	
Sheltered wall: Walls (2)	10.11	0.22	
Party wall: Party Wall (1)	61.05	0 (!)	

2c Openings (better than typically expected values are flagged with a subsequent (!))				
Name	Area [m ²]	Orientation	Frame factor	U-Value [W/m ² K]
West Windows/Door, Glazinf	7	West	0.7	1.6
Windows/Door				
West Windows/Door, Glazinf	6.25	West	0.7	1.6
Windows/Door				

2d Thermal bridging (better than typically expected values are flagged with a subsequent (!))
Building part 1 - Main Dwelling: SAP default y-value (0.2 W/m²K) used for thermal bridging

3 Air permeability (better than typically expected values are flagged with a subsequent (!))			
Maximum permitted air permeability at 50Pa 8 m³/hm²			
Dwelling air permeability at 50Pa	8 m ³ /hm ² , Measured value	OK	
Air permeability test certificate reference			

4 Space heating				
Main heating system 1: Heat p	Main heating system 1: Heat pump with radiators or underfloor heating - Electricity			
Efficiency	263.7%			
Emitter type	Radiators			
Flow temperature	45°C			
System type	Heat Pump			
Manufacturer	Grant Engineering (UK) Ltd			
Model	AERONA3			
Commissioning				
Secondary heating system: N	/A			
Fuel	N/A			
Efficiency	N/A			
Commissioning				
5 Het weter				
5 Hot water				
Cylinder/store - type: Cylinder				
Capacity	200 litres			

5 Hot water			
Cylinder/store - type: Cylinder	Cylinder/store - type: Cylinder		
Capacity	200 litres		
Declared heat loss	1.65 kWh/day		
Primary pipework insulated	Yes		
Manufacturer			
Model			
Commissioning			
Waste water heat recovery system 1 - type: N/A			
Efficiency			
Manufacturer			
Model			

6 Controls			
Main heating 1 - type: Time and temperature zone control by arrangement of plumbing and electrical services			
Function			
Ecodesign class			
Manufacturer			
Model			
Water heating - type: Cylinder thermostat and HW separately timed			
Manufacturer			
Model			

7 Lighting			
Minimum permitted light source efficacy	75 lm/W		
Lowest light source efficacy	75 lm/W	OK	
External lights control	N/A		

8 Mechanical ventilation				
System type: N/A				
Maximum permitted specific fan power N/A				
Specific fan power	N/A	N/A		
Minimum permitted heat recovery	N/A			
efficiency				
Heat recovery efficiency	N/A	N/A		
Manufacturer/Model				
Commissioning		·		

9 Local generation N/A

10 Heat networks N/A

11 Supporting documentary evidence Documentary evidence identified in 11.1 and 11.2 is needed to confirm the data values used for any calculations undertaken, manufacturer declarations made, and tests performed as reflected in this "As built" BREL Compliance Report are correct. 11.1 SAP Conventions, Appendix 1 (documentary evidence) schedules the minimum

documentary evidence required. 11.2 Indicative photographic evidence of key stages during construction (guidance within Approved

Document L, Volume 1 – Appendix B) that confirms the products identified in this BREL Compliance Report are used in this dwelling, and workmanship is of sufficient quality to support

the calculated values claimed in 2a to 2d.				
12 Declarations				
a. Assessor Declaration				
This declaration by the assessor is confirmation that the contents of this BREL Compliance Report are a true and accurate reflection based upon the design and construction information submitted for this dwelling for the purpose of carrying out the assessment, and that the supporting documentary evidence (identified in 11.1 and 11.2) pursuant to Part L of the Building Regulations 2010 (as amended) has been reviewed in the course of preparing this BREL Compliance Report.				
Signed:	Assessor ID:			
Name: Date:				
b. Client Declaration				
This declaration by the client is confirmation that the dwelling has been constructed and completed according to the specifications set out in this BREL Compliance Report, and that photographic evidence of key stages, as described in 11.2, has been provided to the Assessor for this dwelling.				
Signed:	Organisation:			
Name:	Date:			

Approved Document L1 2021 Edition, England assessed by Array SAP 10 program, Array

Date: Sat 16 Mar 2024 13:25:36

Project Information					
Assessed By	Giovanni Maurizi	Building Type	Flat, Semi-detached		
OCDEA Registration	EES/022694	Assessment Date	2024-03-16		

Dwelling Details			
Assessment Type	As built	Total Floor Area	52 m ²
Site Reference	Flat 20	Plot Reference	Flat 20 Be Green
Address			

Client Details	
Name	Abbas Datoo
Company	n/a
Address	1a , Croydon, CR2 6EA

1a Target emission rate and dwelling emission	rate		
Fuel for main heating system	Electricity		
Target carbon dioxide emission rate	13.3 kgCO ₂ /m ²		
Dwelling carbon dioxide emission rate	2.8 kgCO ₂ /m ²	OK	
1b Target primary energy rate and dwelling primary energy			
Target primary energy	71.16 kWh _{PE} /m ²		
Dwelling primary energy	28.95 kWh _{PE} /m ²	OK	
1c Target fabric energy efficiency and dwelling fabric energy efficiency			
Target fabric energy efficiency	26.5 kWh/m ²		
Dwelling fabric energy efficiency	23.3 kWh/m ²	OK	

2a Fabric U-values				
Element	Maximum permitted average U-Value [W/m²K]	Dwelling average U-Value [W/m²K]	Element with highest individual U-Value	
External walls	0.26	0.11	Walls (1) (0.12)	OK
Party walls	0.2	0	Party Wall (1) (0)	N/A
Curtain walls	1.6	0	N/A	N/A
Floors	0.18	N/A	N/A	N/A
Roofs	0.16	N/A	N/A	N/A
Windows, doors, and roof windows	1.6	0.9	West Windows/Door (0.9)	ОК
Rooflights	2.2	N/A	N/A	N/A

2b Envelope elements (better than typically expected values are flagged with a subsequent (!))			
Name	Net area [m ²]	U-Value [W/m ² K]	
Exposed wall: Walls (1)	7.96	0.12 (!)	
Sheltered wall: Walls (2)	10.11	0.11 (!)	
Party wall: Party Wall (1)	61.05	0 (!)	

2c Openings (better than typically expected values are flagged with a subsequent (!))				
Name	Area [m ²]	Orientation	Frame factor	U-Value [W/m ² K]
West Windows/Door, Glazinf	7	West	0.7	0.9 (!)
Windows/Door				
West Windows/Door, Glazinf	6.25	West	0.7	0.9 (!)
Windows/Door				

2d Thermal bridging (better than typically expected values are flagged with a subsequent (!)) Building part 1 - Main Dwelling: Thermal bridging calculated from linear thermal transmittances for each junction				
Main element				
External wall	E1: Steel lintel with perforated steel base plate	Government-approved scheme	0.5	
External wall	E3: Sill	Government-approved scheme	0.04	
External wall	E4: Jamb	Government-approved scheme	0.05	
External wall	E7: Party floor between dwellings	Government-approved scheme	0.07	

Main element	Junction detail	Source	Psi value [W/mK]	Drawing / reference
	(in blocks of flats)			
External wall	E16: Corner (normal)	Government-approved scheme	0.09	
External wall	E18: Party wall between dwellings	Government-approved scheme	0.06	

3 Air permeability (better than typically expected values are flagged with a subsequent (!))		
Maximum permitted air permeability at 50Pa	8 m³/hm²	
Dwelling air permeability at 50Pa	4 m ³ /hm ² , Measured value	ОК
Air permeability test certificate reference		

4 Space heating			
Main heating system 1: Heat pump with	Main heating system 1: Heat pump with radiators or underfloor heating - Electricity		
Efficiency	258.8%		
Emitter type	Radiators		
Flow temperature	45°C		
System type	Heat Pump		
Manufacturer	Grant Engineering (UK) Ltd		
Model	AERONA3		
Commissioning			
Secondary heating system: N/A	Secondary heating system: N/A		
Fuel	N/A		
Efficiency	N/A		
Commissioning			

5 Hot water		
Cylinder/store - type: Cylinder		
Capacity	200 litres	
Declared heat loss	1.65 kWh/day	
Primary pipework insulated	Yes	
Manufacturer		
Model		
Commissioning		
Waste water heat recovery system 1 - type: N/A		
Efficiency		
Manufacturer		
Model		

6 Controls		
Main heating 1 - type: Time and temperature zone control by arrangement of plumbing and electrical services		
Function		
Ecodesign class		
Manufacturer		
Model		
Water heating - type: Cylinder thermostat and HW separately timed		
Manufacturer		
Model		

7 Lighting				
Minimum permitted light source efficacy	75 lm/W			
Lowest light source efficacy	75 lm/W	OK		
External lights control	N/A			

8 Mechanical ventilation			
System type: N/A			
Maximum permitted specific fan power	N/A		
Specific fan power	N/A	N/A	
Minimum permitted heat recovery	N/A		
efficiency			
Heat recovery efficiency	N/A	N/A	
Manufacturer/Model			
Commissioning			

9 Local generation		
Technology type: Photovoltaic system		
Peak power	0.75 kWp	
Orientation	South	
Pitch	30°	
Overshading	None or very little	
Manufacturer		
MCS certificate		
10 Heat networks		
N/A		,
11 Supporting documentary evidence		
Documentary evidence identified in 11.1	and 11.2 is needed to confirm the data values used for any	
calculations undertaken, manufacturer de	eclarations made, and tests performed as reflected in this	
"As built" BREL Compliance Report are	correct.	
	umentary evidence) schedules the minimum	
documentary evidence required.	,	
1	key stages during construction (guidance within Approved	
	B) that confirms the products identified in this BREL	
	dwelling, and workmanship is of sufficient quality to support	
the calculated values claimed in 2a		
i i i caiculateu values cialificu ili za	10 Zu.	
12 Declarations		
a. Assessor Declaration		
a. Assessor Declaration This declaration by the assessor is co	nfirmation that the contents of this BREL Compliance Report	
a. Assessor Declaration This declaration by the assessor is co	nfirmation that the contents of this BREL Compliance Report ed upon the design and construction information submitted for	
a. Assessor Declaration This declaration by the assessor is coare a true and accurate reflection bas	·	
a. Assessor Declaration This declaration by the assessor is coare a true and accurate reflection bas this dwelling for the purpose of carrying	ed upon the design and construction information submitted for	
a. Assessor Declaration This declaration by the assessor is coare a true and accurate reflection bas this dwelling for the purpose of carrying evidence (identified in 11.1 and 11.2)	ed upon the design and construction information submitted for ng out the assessment, and that the supporting documentary pursuant to Part L of the Building Regulations 2010 (as	
a. Assessor Declaration This declaration by the assessor is coare a true and accurate reflection bas this dwelling for the purpose of carrying evidence (identified in 11.1 and 11.2)	ed upon the design and construction information submitted for gout the assessment, and that the supporting documentary	
a. Assessor Declaration This declaration by the assessor is coare a true and accurate reflection bas this dwelling for the purpose of carrying evidence (identified in 11.1 and 11.2)	ed upon the design and construction information submitted for ng out the assessment, and that the supporting documentary pursuant to Part L of the Building Regulations 2010 (as	
a. Assessor Declaration This declaration by the assessor is coare a true and accurate reflection bas this dwelling for the purpose of carrying evidence (identified in 11.1 and 11.2) amended) has been reviewed in the co	ed upon the design and construction information submitted for ng out the assessment, and that the supporting documentary pursuant to Part L of the Building Regulations 2010 (as	
a. Assessor Declaration This declaration by the assessor is coare a true and accurate reflection bas this dwelling for the purpose of carrying evidence (identified in 11.1 and 11.2)	ed upon the design and construction information submitted for agout the assessment, and that the supporting documentary pursuant to Part L of the Building Regulations 2010 (as ourse of preparing this BREL Compliance Report.	
a. Assessor Declaration This declaration by the assessor is coare a true and accurate reflection bas this dwelling for the purpose of carrying evidence (identified in 11.1 and 11.2) amended) has been reviewed in the co	ed upon the design and construction information submitted for agout the assessment, and that the supporting documentary pursuant to Part L of the Building Regulations 2010 (as ourse of preparing this BREL Compliance Report.	
a. Assessor Declaration This declaration by the assessor is coare a true and accurate reflection bas this dwelling for the purpose of carrying evidence (identified in 11.1 and 11.2) amended) has been reviewed in the co	ed upon the design and construction information submitted for ag out the assessment, and that the supporting documentary pursuant to Part L of the Building Regulations 2010 (as ourse of preparing this BREL Compliance Report. Assessor ID:	
a. Assessor Declaration This declaration by the assessor is coare a true and accurate reflection bas this dwelling for the purpose of carrying evidence (identified in 11.1 and 11.2) amended) has been reviewed in the co	ed upon the design and construction information submitted for agout the assessment, and that the supporting documentary pursuant to Part L of the Building Regulations 2010 (as ourse of preparing this BREL Compliance Report.	
a. Assessor Declaration This declaration by the assessor is coare a true and accurate reflection bas this dwelling for the purpose of carrying evidence (identified in 11.1 and 11.2) amended) has been reviewed in the co	ed upon the design and construction information submitted for ag out the assessment, and that the supporting documentary pursuant to Part L of the Building Regulations 2010 (as ourse of preparing this BREL Compliance Report. Assessor ID:	
a. Assessor Declaration This declaration by the assessor is coare a true and accurate reflection bas this dwelling for the purpose of carrying evidence (identified in 11.1 and 11.2) amended) has been reviewed in the co	ed upon the design and construction information submitted for ag out the assessment, and that the supporting documentary pursuant to Part L of the Building Regulations 2010 (as ourse of preparing this BREL Compliance Report. Assessor ID: Date:	
a. Assessor Declaration This declaration by the assessor is coare a true and accurate reflection bas this dwelling for the purpose of carrying evidence (identified in 11.1 and 11.2) amended) has been reviewed in the coare. Signed: Name: b. Client Declaration This declaration by the client is confirm.	ed upon the design and construction information submitted for ag out the assessment, and that the supporting documentary pursuant to Part L of the Building Regulations 2010 (as ourse of preparing this BREL Compliance Report. Assessor ID: Date:	
a. Assessor Declaration This declaration by the assessor is considered as true and accurate reflection based this dwelling for the purpose of carrying evidence (identified in 11.1 and 11.2) amended) has been reviewed in the considered assessment of the considered according to the specifications.	ed upon the design and construction information submitted for ag out the assessment, and that the supporting documentary pursuant to Part L of the Building Regulations 2010 (as ourse of preparing this BREL Compliance Report. Assessor ID: Date: mation that the dwelling has been constructed and completed in this BREL Compliance Report, and that photographic	
a. Assessor Declaration This declaration by the assessor is considered as true and accurate reflection based this dwelling for the purpose of carrying evidence (identified in 11.1 and 11.2) amended) has been reviewed in the considered assessment of the considered according to the specifications.	ed upon the design and construction information submitted for ag out the assessment, and that the supporting documentary pursuant to Part L of the Building Regulations 2010 (as ourse of preparing this BREL Compliance Report. Assessor ID: Date:	
a. Assessor Declaration This declaration by the assessor is considered as true and accurate reflection based this dwelling for the purpose of carrying evidence (identified in 11.1 and 11.2) amended) has been reviewed in the considered assessment of the considered according to the specifications.	ed upon the design and construction information submitted for ag out the assessment, and that the supporting documentary pursuant to Part L of the Building Regulations 2010 (as ourse of preparing this BREL Compliance Report. Assessor ID: Date: mation that the dwelling has been constructed and completed in this BREL Compliance Report, and that photographic	
a. Assessor Declaration This declaration by the assessor is considered as true and accurate reflection based this dwelling for the purpose of carrying evidence (identified in 11.1 and 11.2) amended) has been reviewed in the considered assessment of the considered according to the specifications.	ed upon the design and construction information submitted for ag out the assessment, and that the supporting documentary pursuant to Part L of the Building Regulations 2010 (as ourse of preparing this BREL Compliance Report. Assessor ID: Date: mation that the dwelling has been constructed and completed in this BREL Compliance Report, and that photographic	

Date:

Name:

Approved Document L1 2021 Edition, England assessed by Array SAP 10 program, Array

Date: Sat 16 Mar 2024 13:25:36

Project Information				
Assessed By	Giovanni Maurizi	Building Type	Flat, Semi-detached	
OCDEA Registration	EES/022694	Assessment Date	2024-03-16	

Dwelling Details				
Assessment Type	As built	Total Floor Area	52 m ²	
Site Reference	Flat 20	Plot Reference	Flat 20 Be Lean	
Address				

Client Details	
Name	Abbas Datoo
Company	n/a
Address	1a , Croydon, CR2 6EA

1a Target emission rate and dwelling emission	rate	
Fuel for main heating system	Electricity	
Target carbon dioxide emission rate	13.3 kgCO ₂ /m ²	
Dwelling carbon dioxide emission rate	4.43 kgCO ₂ /m ²	OK
1b Target primary energy rate and dwelling pri	mary energy	,
Target primary energy	71.16 kWh _{PE} /m ²	
Dwelling primary energy	47.14 kWh _{PE} /m ²	ОК
1c Target fabric energy efficiency and dwelling	g fabric energy efficiency	
Target fabric energy efficiency	26.5 kWh/m ²	
Dwelling fabric energy efficiency	23.3 kWh/m ²	ОК

2a Fabric U-values					
Element	Maximum permitted average U-Value [W/m²K]	Dwelling average U-Value [W/m²K]	Element with highest individual U-Value		
External walls	0.26	0.11	Walls (1) (0.12)	OK	
Party walls	0.2	0	Party Wall (1) (0)	N/A	
Curtain walls	1.6	0	N/A	N/A	
Floors	0.18	N/A	N/A	N/A	
Roofs	0.16	N/A	N/A	N/A	
Windows, doors,	1.6	0.9	West Windows/Door (0.9)	OK	
and roof windows					
Rooflights	2.2	N/A	N/A	N/A	

2b Envelope elements (better than typically expected values are flagged with a subsequent (!))				
Name	Net area [m ²]	U-Value [W/m ² K]		
Exposed wall: Walls (1)	7.96	0.12 (!)		
Sheltered wall: Walls (2)	10.11	0.11 (!)		
Party wall: Party Wall (1)	61.05	0 (!)		

2c Openings (better than typically expected values are flagged with a subsequent (!))					
Name Area [m²] Orientation Frame factor U-Value [W/m²K]					
West Windows/Door, Glazinf	7	West	0.7	0.9 (!)	
Windows/Door					
West Windows/Door, Glazinf	6.25	West	0.7	0.9 (!)	
Windows/Door					

2d Thermal bridging (better than typically expected values are flagged with a subsequent (!)) Building part 1 - Main Dwelling: Thermal bridging calculated from linear thermal transmittances for each junction					
Main element					
External wall	E1: Steel lintel with perforated steel base plate	Government-approved scheme	0.5		
External wall	E3: Sill	Government-approved scheme	0.04		
External wall	E4: Jamb	Government-approved scheme	0.05		
External wall	E7: Party floor between dwellings	Government-approved scheme	0.07		

Main element	Junction detail	Source	Psi value [W/mK]	Drawing / reference
	(in blocks of flats)			
External wall	E16: Corner (normal)	Government-approved scheme	0.09	
External wall	E18: Party wall between dwellings	Government-approved scheme	0.06	

3 Air permeability (better than typically expected values are flagged with a subsequent (!))			
Maximum permitted air permeability at 50Pa	$8 \text{ m}^3/\text{hm}^2$		
Dwelling air permeability at 50Pa	4 m ³ /hm ² , Measured value	OK	
Air permeability test certificate reference		·	

4 Space heating			
Main heating system 1: Heat pump with	Main heating system 1: Heat pump with radiators or underfloor heating - Electricity		
Efficiency	258.8%		
Emitter type	Radiators		
Flow temperature	45°C		
System type	Heat Pump		
Manufacturer	Grant Engineering (UK) Ltd		
Model	AERONA3		
Commissioning			
Secondary heating system: N/A			
Fuel	N/A		
Efficiency	N/A		
Commissioning			

5 Hot water		
Cylinder/store - type: Cylinder		
Capacity	200 litres	
Declared heat loss	1.65 kWh/day	
Primary pipework insulated	Yes	
Manufacturer		
Model		
Commissioning		
Waste water heat recovery system 1 - type: N/A		
Efficiency		
Manufacturer		
Model		

6 Controls		
Main heating 1 - type: Time and tempera	ature zone control by arrangement of plumbing and electrical services	
Function		
Ecodesign class		
Manufacturer		
Model		
Water heating - type: Cylinder thermostat and HW separately timed		
Manufacturer		
Model		

7 Lighting		
Minimum permitted light source efficacy	75 lm/W	
Lowest light source efficacy	75 lm/W	OK
External lights control	N/A	,

8 Mechanical ventilation		
System type: N/A		
Maximum permitted specific fan power	N/A	
Specific fan power	N/A	N/A
Minimum permitted heat recovery	N/A	
efficiency		
Heat recovery efficiency	N/A	N/A
Manufacturer/Model		
Commissioning		

9 Local generation N/A

10 Heat networks N/A

Documentary evidence identified in 11.1 and 11.2 is needed to confirm the data values used for any calculations undertaken, manufacturer declarations made, and tests performed as reflected in this "As built" BREL Compliance Report are correct. 11.1 SAP Conventions, Appendix 1 (documentary evidence) schedules the minimum documentary evidence required. 11.2 Indicative photographic evidence of key stages during construction (guidance within Approved Document L, Volume 1 – Appendix B) that confirms the products identified in this BREL Compliance Report are used in this dwelling, and workmanship is of sufficient quality to support the calculated values claimed in 2a to 2d. 12 Declarations a. Assessor Declaration This declaration by the assessor is confirmation that the contents of this BREL Compliance Report are a true and accurate reflection based upon the design and construction information submitted for this dwelling for the purpose of carrying out the assessment, and that the supporting documentary evidence (identified in 11.1 and 11.2) pursuant to Part L of the Building Regulations 2010 (as amended) has been reviewed in the course of preparing this BREL Compliance Report. Signed: Assessor ID:

evidence (identified in 11.1 and 11.2) pursuant to Part L of the Building Regulations 2010 (as amended) has been reviewed in the course of preparing this BREL Compliance Report.				
Signed:	Assessor ID:			
Name:	Date:			
b. Client Declaration				
This declaration by the client is confirmation that the dwelling has been constructed and completed according to the specifications set out in this BREL Compliance Report, and that photographic evidence of key stages, as described in 11.2, has been provided to the Assessor for this dwelling.				
Signed:	Organisation:			
Name:	Date:			

Approved Document L1 2021 Edition, England assessed by Array SAP 10 program, Array

Date: Sat 16 Mar 2024 13:25:31

Project Information			
Assessed By	Giovanni Maurizi	Building Type	Flat, Semi-detached
OCDEA Registration	EES/022694	Assessment Date	2024-03-16

Dwelling Details			
Assessment Type	As built	Total Floor Area	76 m ²
Site Reference	Flat 21	Plot Reference	Flat 21 Baseline
Address		·	

Client Details	
Name	Abbas Datoo
Company	n/a
Address	1a , Croydon, CR2 6EA

1a Target emission rate and dwelling emission	rate	
Fuel for main heating system	Electricity	
Target carbon dioxide emission rate	15.03 kgCO ₂ /m ²	
Dwelling carbon dioxide emission rate	6.56 kgCO ₂ /m ²	OK
1b Target primary energy rate and dwelling pri	mary energy	
Target primary energy	80.11 kWh _{PE} /m ²	
Dwelling primary energy	68.26 kWh _{PE} /m ²	OK
1c Target fabric energy efficiency and dwelling	fabric energy efficiency	
Target fabric energy efficiency	43.1 kWh/m ²	
Dwelling fabric energy efficiency	71.6 kWh/m ²	FAIL

2a Fabric U-values				
Element	Maximum permitted average U-Value [W/m²K]	Dwelling average U-Value [W/m²K]	Element with highest individual U-Value	
External walls	0.26	0.26	Walls (1) (0.26)	OK
Party walls	0.2	0	Party Wall (1) (0)	N/A
Curtain walls	1.6	0	N/A	N/A
Floors	0.18	N/A	N/A	N/A
Roofs	0.16	0.16	Roof (1) (0.16)	ОК
Windows, doors,	1.6	1.2	West Windows/Door (1.2)	OK
and roof windows				
Rooflights	2.2	N/A	N/A	N/A

2b Envelope elements (better than typically expected values are flagged with a subsequent (!))			
Name	Net area [m ²]	U-Value [W/m ² K]	
Exposed wall: Walls (1)	49.7	0.26	
Party wall: Party Wall (1)	60	0 (!)	
Exposed roof: Roof (1)	76	0.16	

2c Openings (better than typically expected values are flagged with a subsequent (!))				
Name	Area [m ²]	Orientation	Frame factor	U-Value [W/m ² K]
West Windows/Door, Glazinf	7.5	West	0.7	1.2
Windows/Door				
North Windows/Door, Glazinf	15	North	0.7	1.2
Windows/Door				
Opening, Glazinf Windows/Door	13	East	0.7	1.2

2d Thermal bridging (better than typically expected values are flagged with a subsequent (!))
Building part 1 - Main Dwelling: SAP default y-value (0.2 W/m ² K) used for thermal bridging

3 Air permeability (better than typically expected values are flagged with a subsequent (!))		
Maximum permitted air permeability at 50Pa 8 m³/hm²		
Dwelling air permeability at 50Pa	8 m ³ /hm ² , Measured value	OK
Air permeability test certificate reference		

4 Space heating	
Main heating system 1: Heat pur	mp with radiators or underfloor heating - Electricity
Efficiency	259.1%
Emitter type	Radiators
Flow temperature	45°C
System type	Heat Pump
Manufacturer	Grant Engineering (UK) Ltd
Model	AERONA3
Commissioning	
Secondary heating system: N/A	
Fuel	N/A
Efficiency	N/A
Commissioning	
5 Hot water	
Cylinder/store - type: Cylinder	
Capacity	200 litres
Declared heat loss	1.65 kWh/day
Primary pinework insulated	Yes

5 Hot water		
Cylinder/store - type: Cylinder		
Capacity	200 litres	
Declared heat loss	1.65 kWh/day	
Primary pipework insulated	Yes	
Manufacturer		
Model		
Commissioning		
Waste water heat recovery system 1 - type: N/A		
Efficiency		
Manufacturer		
Model		

6 Controls	
Main heating 1 - type: Time and tempera	ature zone control by arrangement of plumbing and electrical services
Function	
Ecodesign class	
Manufacturer	
Model	
Water heating - type: Cylinder thermosta	at and HW separately timed
Manufacturer	
Model	

7 Lighting		
Minimum permitted light source efficacy	75 lm/W	
Lowest light source efficacy	75 lm/W	OK
External lights control	N/A	

8 Mechanical ventilation		
System type: N/A		
Maximum permitted specific fan power	N/A	
Specific fan power	N/A	N/A
Minimum permitted heat recovery	N/A	
efficiency		
Heat recovery efficiency	N/A	N/A
Manufacturer/Model		
Commissioning		

9 Local generation N/A

10 Heat networks N/A

11 Supporting documentary evidence Documentary evidence identified in 11.1 and 11.2 is needed to confirm the data values used for any calculations undertaken, manufacturer declarations made, and tests performed as reflected in this "As built" BREL Compliance Report are correct. 11.1 SAP Conventions, Appendix 1 (documentary evidence) schedules the minimum documentary evidence required.

11.2 Indicative photographic evidence of key stages during construction (guidance within Approved Document L, Volume 1 – Appendix B) that confirms the products identified in this BREL Compliance Report are used in this dwelling, and workmanship is of sufficient quality to support the calculated values claimed in 2a to 2d.

the dalodiated values significant 2a to 2a.			
12 Declarations			
a. Assessor Declaration			
This declaration by the assessor is confirmation that the co	ontents of this BREL Compliance Report		
are a true and accurate reflection based upon the design a	• • • •		
this dwelling for the purpose of carrying out the assessmen			
evidence (identified in 11.1 and 11.2) pursuant to Part L of	· · ·		
amended) has been reviewed in the course of preparing th	is BREL Compliance Report.		
Signed:	Assessor ID:		
olgilod.	710000001 12.		
Name:	Date:		
b. Client Declaration			
This declaration by the client is confirmation that the dwelli	ng has been constructed and completed		
according to the specifications set out in this BREL Compli	ance Report, and that photographic		
evidence of key stages, as described in 11.2, has been pro			
evidence of key stages, as assenbed in 11.2, has been pre	what to the 7 tooosser for this awening.		
Signed:	Organisation:		
Name: Date:			

Approved Document L1 2021 Edition, England assessed by Array SAP 10 program, Array

Date: Sat 16 Mar 2024 13:25:28

Project Information			
Assessed By	Giovanni Maurizi	Building Type	Flat, Semi-detached
OCDEA Registration	EES/022694	Assessment Date	2024-03-16

Dwelling Details			
Assessment Type	As built	Total Floor Area	76 m ²
Site Reference	Flat 21	Plot Reference	Flat 21 Be Green
Address		•	

Client Details		
Name	Abbas Datoo	
Company	n/a	
Address	1a , Croydon, CR2 6EA	

1a Target emission rate and dwelling emission ra	to				
Fuel for main heating system	Electricity				
Target carbon dioxide emission rate	14.9 kgCO ₂ /m ²				
Dwelling carbon dioxide emission rate	3.61 kgCO ₂ /m ²	OK			
1b Target primary energy rate and dwelling prima	1b Target primary energy rate and dwelling primary energy				
Target primary energy	79.43 kWh _{PE} /m ²				
Dwelling primary energy	37.12 kWh _{PE} /m ²	OK			
1c Target fabric energy efficiency and dwelling fabric energy efficiency					
Target fabric energy efficiency	42.6 kWh/m²				
Dwelling fabric energy efficiency	42.3 kWh/m ²	OK			

2a Fabric U-values					
Element	Maximum permitted average U-Value [W/m²K]	Dwelling average U-Value [W/m ² K]	Element with highest individual U-Value		
External walls	0.26	0.12	Walls (1) (0.12)	OK	
Party walls	0.2	0	Party Wall (1) (0)	N/A	
Curtain walls	1.6	0	N/A	N/A	
Floors	0.18	N/A	N/A	N/A	
Roofs	0.16	0.12	Roof (1) (0.12)	OK	
Windows, doors,	1.6	0.9	West Windows/Door (0.9)	OK	
and roof windows					
Rooflights	2.2	N/A	N/A	N/A	

2b Envelope elements (better than typically expected values are flagged with a subsequent (!))			
Name Net area [m²] U-Value [W/m²K			
Exposed wall: Walls (1)	49.7	0.12 (!)	
Party wall: Party Wall (1)	60	0 (!)	
Exposed roof: Roof (1)	76	0.12	

2c Openings (better than typically expected values are flagged with a subsequent (!))				
Name	Area [m ²]	Orientation	Frame factor	U-Value [W/m ² K]
West Windows/Door, Glazinf	7.5	West	0.7	0.9 (!)
Windows/Door				
North Windows/Door, Glazinf	15	North	0.7	0.9 (!)
Windows/Door				
Opening, Glazinf Windows/Door	13	East	0.7	0.9 (!)

2d Thermal bridging (better than typically expected values are flagged with a subsequent (!))				
Building part 1 -	Main Dwelling: Thermal bridging of	alculated from linear thermal transm	nittances for eac	h junction
Main element Junction detail Source Psi value Drawing / [W/mK]				
External wall	E1: Steel lintel with perforated steel base plate	Government-approved scheme	0.5	
External wall	E3: Sill	Government-approved scheme	0.04	
External wall	E4: Jamb	Government-approved scheme	0.05	

Main element	Junction detail	Source	Psi value [W/mK]	Drawing / reference
External wall	E7: Party floor between dwellings (in blocks of flats)	Government-approved scheme	0.07	
External wall	E14: Flat roof	Government-approved scheme	0.08	
External wall	E16: Corner (normal)	Government-approved scheme	0.09	
External wall	E18: Party wall between dwellings	Government-approved scheme	0.06	

3 Air permeability (better than typically expected values are flagged with a subsequent (!))				
Maximum permitted air permeability at 50Pa 8 m³/hm²				
Dwelling air permeability at 50Pa	4 m ³ /hm ² , Measured value	OK		
Air permeability test certificate reference				

4 Space heating				
Main heating system 1: Heat pump with	Main heating system 1: Heat pump with radiators or underfloor heating - Electricity			
Efficiency	269.7%			
Emitter type	Radiators			
Flow temperature	45°C			
System type	Heat Pump			
Manufacturer	Grant Engineering (UK) Ltd			
Model	AERONA3			
Commissioning				
Secondary heating system: N/A	Secondary heating system: N/A			
Fuel	N/A			
Efficiency	N/A			
Commissioning				

5 Hot water			
Cylinder/store - type: Cylinder	Cylinder/store - type: Cylinder		
Capacity	200 litres		
Declared heat loss	1.65 kWh/day		
Primary pipework insulated	Yes		
Manufacturer			
Model			
Commissioning			
Waste water heat recovery system 1 - type: N/A			
Efficiency			
Manufacturer			
Model			

6 Controls				
Main heating 1 - type: Time and tempera	Main heating 1 - type: Time and temperature zone control by arrangement of plumbing and electrical services			
Function				
Ecodesign class				
Manufacturer	urer			
Model				
Water heating - type: Cylinder thermostat and HW separately timed				
Manufacturer				
Model				

7 Lighting		
Minimum permitted light source efficacy	75 lm/W	
Lowest light source efficacy	75 lm/W	OK
External lights control	N/A	

8 Mechanical ventilation		
System type: N/A		
Maximum permitted specific fan power	N/A	
Specific fan power	N/A	N/A
Minimum permitted heat recovery	N/A	
efficiency		
Heat recovery efficiency	N/A	N/A
Manufacturer/Model		
Commissioning		

9 Local generation			
Technology type: Photovoltaic system			
Peak power	0.75 kWp		
Orientation	South		
Pitch	30°		
Overshading	None or very little		
Manufacturer			
MCS certificate			
10 Heat networks			
N/A			
11 Supporting documentary evidence			
Documentary evidence identified in 11.1	and 11.2 is needed to confirm the data values used for any		
· ·	eclarations made, and tests performed as reflected in this		
"As built" BREL Compliance Report are of	correct.		
11.1 SAP Conventions, Appendix 1 (doc	cumentary evidence) schedules the minimum		
documentary evidence required.			
11.2 Indicative photographic evidence of	f key stages during construction (guidance within Approved		
	B) that confirms the products identified in this BREL		
	dwelling, and workmanship is of sufficient quality to support		
the calculated values claimed in 2a			
12 Declarations			
12 Declarations			
a. Assessor Declaration	infirmation that the contents of this RREL Compliance Penert		
a. Assessor Declaration This declaration by the assessor is co	nfirmation that the contents of this BREL Compliance Report		
a. Assessor Declaration This declaration by the assessor is coare a true and accurate reflection bas	ed upon the design and construction information submitted for		
a. Assessor Declaration This declaration by the assessor is coare a true and accurate reflection bas this dwelling for the purpose of carrying.	ed upon the design and construction information submitted for ago out the assessment, and that the supporting documentary		
a. Assessor Declaration This declaration by the assessor is co are a true and accurate reflection bas this dwelling for the purpose of carryir evidence (identified in 11.1 and 11.2)	ed upon the design and construction information submitted for ng out the assessment, and that the supporting documentary pursuant to Part L of the Building Regulations 2010 (as		
a. Assessor Declaration This declaration by the assessor is co are a true and accurate reflection bas this dwelling for the purpose of carryir evidence (identified in 11.1 and 11.2)	ed upon the design and construction information submitted for ago out the assessment, and that the supporting documentary		
a. Assessor Declaration This declaration by the assessor is co are a true and accurate reflection bas this dwelling for the purpose of carryir evidence (identified in 11.1 and 11.2)	ed upon the design and construction information submitted for ng out the assessment, and that the supporting documentary pursuant to Part L of the Building Regulations 2010 (as		
a. Assessor Declaration This declaration by the assessor is coare a true and accurate reflection bas this dwelling for the purpose of carrying evidence (identified in 11.1 and 11.2) amended) has been reviewed in the co	ed upon the design and construction information submitted for any out the assessment, and that the supporting documentary pursuant to Part L of the Building Regulations 2010 (as ourse of preparing this BREL Compliance Report.		
a. Assessor Declaration This declaration by the assessor is co are a true and accurate reflection bas this dwelling for the purpose of carryir evidence (identified in 11.1 and 11.2)	ed upon the design and construction information submitted for ng out the assessment, and that the supporting documentary pursuant to Part L of the Building Regulations 2010 (as		
a. Assessor Declaration This declaration by the assessor is coare a true and accurate reflection bas this dwelling for the purpose of carrying evidence (identified in 11.1 and 11.2) amended) has been reviewed in the co	ed upon the design and construction information submitted for any out the assessment, and that the supporting documentary pursuant to Part L of the Building Regulations 2010 (as ourse of preparing this BREL Compliance Report.		
a. Assessor Declaration This declaration by the assessor is coare a true and accurate reflection bas this dwelling for the purpose of carrying evidence (identified in 11.1 and 11.2) amended) has been reviewed in the co	ed upon the design and construction information submitted for any out the assessment, and that the supporting documentary pursuant to Part L of the Building Regulations 2010 (as ourse of preparing this BREL Compliance Report. Assessor ID:		
a. Assessor Declaration This declaration by the assessor is coare a true and accurate reflection bas this dwelling for the purpose of carrying evidence (identified in 11.1 and 11.2) amended) has been reviewed in the co	ed upon the design and construction information submitted for any out the assessment, and that the supporting documentary pursuant to Part L of the Building Regulations 2010 (as ourse of preparing this BREL Compliance Report.		
a. Assessor Declaration This declaration by the assessor is coare a true and accurate reflection bas this dwelling for the purpose of carrying evidence (identified in 11.1 and 11.2) amended) has been reviewed in the cost	ed upon the design and construction information submitted for any out the assessment, and that the supporting documentary pursuant to Part L of the Building Regulations 2010 (as ourse of preparing this BREL Compliance Report. Assessor ID:		
a. Assessor Declaration This declaration by the assessor is coare a true and accurate reflection bas this dwelling for the purpose of carrying evidence (identified in 11.1 and 11.2) amended) has been reviewed in the co	ed upon the design and construction information submitted for any out the assessment, and that the supporting documentary pursuant to Part L of the Building Regulations 2010 (as ourse of preparing this BREL Compliance Report. Assessor ID: Date:		
a. Assessor Declaration This declaration by the assessor is coare a true and accurate reflection bas this dwelling for the purpose of carrying evidence (identified in 11.1 and 11.2) amended) has been reviewed in the cost Signed: Name: b. Client Declaration This declaration by the client is confirmation.	ed upon the design and construction information submitted for any out the assessment, and that the supporting documentary pursuant to Part L of the Building Regulations 2010 (as ourse of preparing this BREL Compliance Report. Assessor ID: Date:		
a. Assessor Declaration This declaration by the assessor is considered are a true and accurate reflection based this dwelling for the purpose of carrying evidence (identified in 11.1 and 11.2) amended) has been reviewed in the considered. Signed: Name: b. Client Declaration This declaration by the client is confirmation according to the specifications set out.	ed upon the design and construction information submitted for ag out the assessment, and that the supporting documentary pursuant to Part L of the Building Regulations 2010 (as ourse of preparing this BREL Compliance Report. Assessor ID: Date: mation that the dwelling has been constructed and completed in this BREL Compliance Report, and that photographic		
a. Assessor Declaration This declaration by the assessor is considered are a true and accurate reflection based this dwelling for the purpose of carrying evidence (identified in 11.1 and 11.2) amended) has been reviewed in the considered. Signed: Name: b. Client Declaration This declaration by the client is confirmation according to the specifications set out.	ed upon the design and construction information submitted for any out the assessment, and that the supporting documentary pursuant to Part L of the Building Regulations 2010 (as ourse of preparing this BREL Compliance Report. Assessor ID: Date:		
a. Assessor Declaration This declaration by the assessor is considered are a true and accurate reflection based this dwelling for the purpose of carrying evidence (identified in 11.1 and 11.2) amended) has been reviewed in the considered. Signed: Name: b. Client Declaration This declaration by the client is confirmation according to the specifications set out.	ed upon the design and construction information submitted for ag out the assessment, and that the supporting documentary pursuant to Part L of the Building Regulations 2010 (as ourse of preparing this BREL Compliance Report. Assessor ID: Date: mation that the dwelling has been constructed and completed in this BREL Compliance Report, and that photographic		
a. Assessor Declaration This declaration by the assessor is coare a true and accurate reflection bas this dwelling for the purpose of carrying evidence (identified in 11.1 and 11.2) amended) has been reviewed in the coarsesses. Signed: Name: b. Client Declaration This declaration by the client is confirmaccording to the specifications set out evidence of key stages, as described	ed upon the design and construction information submitted for ag out the assessment, and that the supporting documentary pursuant to Part L of the Building Regulations 2010 (as ourse of preparing this BREL Compliance Report. Assessor ID: Date: mation that the dwelling has been constructed and completed in this BREL Compliance Report, and that photographic in 11.2, has been provided to the Assessor for this dwelling.		
a. Assessor Declaration This declaration by the assessor is coare a true and accurate reflection bas this dwelling for the purpose of carrying evidence (identified in 11.1 and 11.2) amended) has been reviewed in the coare. Signed: Name: b. Client Declaration This declaration by the client is confirmaccording to the specifications set out.	ed upon the design and construction information submitted for ag out the assessment, and that the supporting documentary pursuant to Part L of the Building Regulations 2010 (as ourse of preparing this BREL Compliance Report. Assessor ID: Date: mation that the dwelling has been constructed and completed in this BREL Compliance Report, and that photographic		

Date:

Name:

Approved Document L1 2021 Edition, England assessed by Array SAP 10 program, Array

Date: Sat 16 Mar 2024 13:25:29

Project Information			
Assessed By	Giovanni Maurizi	Building Type	Flat, Semi-detached
OCDEA Registration	EES/022694	Assessment Date	2024-03-16

Dwelling Details			
Assessment Type	As built	Total Floor Area	76 m ²
Site Reference	Flat 21	Plot Reference	Flat 21 Be Lean
Address		·	•

Client Details	
Name	Abbas Datoo
Company	n/a
Address	1a , Croydon, CR2 6EA

1a Target emission rate and dwelling emission	rate	
Fuel for main heating system	Electricity	
Target carbon dioxide emission rate	15.04 kgCO ₂ /m ²	
Dwelling carbon dioxide emission rate	4.76 kgCO ₂ /m ²	OK
1b Target primary energy rate and dwelling prin	nary energy	
Target primary energy	80.2 kWh _{PE} /m ²	
Dwelling primary energy	49.96 kWh _{PE} /m ²	OK
1c Target fabric energy efficiency and dwelling	fabric energy efficiency	
Target fabric energy efficiency	43.2 kWh/m ²	
Dwelling fabric energy efficiency	42.8 kWh/m ²	OK

2a Fabric U-values				
Element	Maximum permitted average U-Value [W/m²K]	Dwelling average U-Value [W/m²K]	Element with highest individual U-Value	
External walls	0.26	0.12	Walls (1) (0.12)	OK
Party walls	0.2	0	Party Wall (1) (0)	N/A
Curtain walls	1.6	0	N/A	N/A
Floors	0.18	N/A	N/A	N/A
Roofs	0.16	0.12	Roof (1) (0.12)	OK
Windows, doors,	1.6	0.9	West Windows/Door (0.9)	OK
and roof windows				
Rooflights	2.2	N/A	N/A	N/A

2b Envelope elements (better than typically expected values are flagged with a subsequent (!))			
Name	Net area [m ²]	U-Value [W/m ² K]	
Exposed wall: Walls (1)	49.7	0.12 (!)	
Party wall: Party Wall (1)	60	0 (!)	
Exposed roof: Roof (1)	76	0.12	

2c Openings (better than typically expected values are flagged with a subsequent (!))				
Name	Area [m ²]	Orientation	Frame factor	U-Value [W/m ² K]
West Windows/Door, Glazinf	7.5	West	0.7	0.9 (!)
Windows/Door				
North Windows/Door, Glazinf	15	North	0.7	0.9 (!)
Windows/Door				
Opening, Glazinf Windows/Door	13	East	0.7	0.9 (!)

		ted values are flagged with a sub		
Building part 1 -	Main Dwelling: Thermal bridging of	alculated from linear thermal transm	nittances for eac	h junction
Main element				
External wall	E1: Steel lintel with perforated steel base plate	Government-approved scheme	0.5	
External wall	E3: Sill	Government-approved scheme	0.04	
External wall	E4: Jamb	Government-approved scheme	0.05	

Main element	Junction detail	Source	Psi value [W/mK]	Drawing / reference
External wall	E7: Party floor between dwellings (in blocks of flats)	Government-approved scheme	0.07	
External wall	E14: Flat roof	Government-approved scheme	0.08	
External wall	E16: Corner (normal)	Government-approved scheme	0.09	
External wall	E18: Party wall between dwellings	Government-approved scheme	0.06	

3 Air permeability (better than typically expected values are flagged with a subsequent (!))			
Maximum permitted air permeability at 50Pa	8 m ³ /hm ²		
Dwelling air permeability at 50Pa	4 m ³ /hm ² , Measured value	ОК	
Air permeability test certificate reference		•	

4 Space heating			
Main heating system 1: Heat pump with radiators or underfloor heating - Electricity			
Efficiency	269.7%		
Emitter type	Radiators		
Flow temperature	45°C		
System type	Heat Pump		
Manufacturer	Grant Engineering (UK) Ltd		
Model	AERONA3		
Commissioning			
Secondary heating system: N/A			
Fuel	N/A		
Efficiency	N/A		
Commissioning			

5 Hot water		
Cylinder/store - type: Cylinder		
Capacity	200 litres	
Declared heat loss	1.65 kWh/day	
Primary pipework insulated	Yes	
Manufacturer		
Model		
Commissioning		
Waste water heat recovery system 1 - type: N/A		
Efficiency		
Manufacturer		
Model		

6 Controls				
Main heating 1 - type: Time and temperature zone control by arrangement of plumbing and electrical services				
Function				
Ecodesign class				
Manufacturer				
Model				
Water heating - type: Cylinder thermostat and HW separately timed				
Manufacturer				
Model				

7 Lighting		
Minimum permitted light source efficacy	75 lm/W	
Lowest light source efficacy	75 lm/W	OK
External lights control	N/A	

8 Mechanical ventilation		
System type: N/A		
Maximum permitted specific fan power	N/A	
Specific fan power	N/A	N/A
Minimum permitted heat recovery	N/A	
efficiency		
Heat recovery efficiency	N/A	N/A
Manufacturer/Model		
Commissioning		

9 Local generation N/A

10 Heat networks N/A 11 Supporting documentary evidence Documentary evidence identified in 11.1 and 11.2 is needed to confirm the data values used for any calculations undertaken, manufacturer declarations made, and tests performed as reflected in this "As built" BREL Compliance Report are correct.

- 11.1 SAP Conventions, Appendix 1 (documentary evidence) schedules the minimum documentary evidence required.
- 11.2 Indicative photographic evidence of key stages during construction (guidance within Approved Document L, Volume 1 Appendix B) that confirms the products identified in this BREL Compliance Report are used in this dwelling, and workmanship is of sufficient quality to support the calculated values claimed in 2a to 2d.

the calculated values claimed in Ed to Ed.				
12 Declarations				
a. Assessor Declaration				
This declaration by the assessor is confirmation that the contents of this BREL Compliance Report				
are a true and accurate reflection based upon the design and construction information submitted for				
this dwelling for the purpose of carrying out the assessment, and that the supporting documentary				
evidence (identified in 11.1 and 11.2) pursuant to Part L of the Building Regulations 2010 (as				
amended) has been reviewed in the course of preparing the	is BREL Compliance Report.			
Signed:	Assessor ID:			
Name	Deter			
Name:	Date:			
b. Client Declaration				
This declaration by the client is confirmation that the dwelli	ng has been constructed and completed			
according to the specifications set out in this BREL Compliance Report, and that photographic				
evidence of key stages, as described in 11.2, has been provided to the Assessor for this dwelling.				
evidence of key stages, as described in 11.2, has been provided to the rissessor for this awening.				
Signed:	Organisation:			
Name:	Date:			

Approved Document L1 2021 Edition, England assessed by Array SAP 10 program, Array

Date: Sat 16 Mar 2024 13:25:31

Project Information			
Assessed By	Giovanni Maurizi	Building Type	Flat, Semi-detached
OCDEA Registration	EES/022694	Assessment Date	2024-03-16

Dwelling Details			
Assessment Type	As built	Total Floor Area	77 m ²
Site Reference	Flat 22	Plot Reference	Flat 22 Baseline
Address			

Client Details	
Name	Abbas Datoo
Company	n/a
Address	1a , Croydon, CR2 6EA

This report covers items included within the SAP calculations. It is not a complete report of regulations compliance.

1a Target emission rate and dwelling emission	rate		
Fuel for main heating system	Electricity		
Target carbon dioxide emission rate	15.17 kgCO ₂ /m ²		
Dwelling carbon dioxide emission rate	7.16 kgCO ₂ /m ²	OK	
1b Target primary energy rate and dwelling pri	mary energy		
Target primary energy	80.45 kWh _{PE} /m ²		
Dwelling primary energy	74.34 kWh _{PE} /m ²	OK	
1c Target fabric energy efficiency and dwelling fabric energy efficiency			
Target fabric energy efficiency	45.6 kWh/m ²		
Dwelling fabric energy efficiency	82.0 kWh/m ²	FAIL	

2a Fabric U-values	•			
Element	Maximum permitted average U-Value [W/m²K]	Dwelling average U-Value [W/m²K]	Element with highest individual U-Value	
External walls	0.26	0.23	Walls (1) (0.26)	OK
Party walls	0.2	0	Party Wall (1) (0)	N/A
Curtain walls	1.6	0	N/A	N/A
Floors	0.18	N/A	N/A	N/A
Roofs	0.16	0.16	Roof (1) (0.16)	ОК
Windows, doors,	1.6	1.6	East Windows/Door (1.6)	OK
and roof windows				
Rooflights	2.2	N/A	N/A	N/A

2b Envelope elements (better than typically expected values are flagged with a subsequent (!))				
Name	Net area [m ²]	U-Value [W/m ² K]		
Exposed wall: Walls (1)	33.15	0.26		
Sheltered wall: Walls (2)	36.6	0.21		
Party wall: Party Wall (1)	40.08	0 (!)		
Exposed roof: Roof (1)	77	0.16		

2c Openings (better than typically expected values are flagged with a subsequent (!))				
Name	Area [m ²]	Orientation	Frame factor	U-Value [W/m ² K]
East Windows/Door, Glazinf	7	East	0.7	1.6
Windows/Door				
East Windows/Door, Glazinf	7	East	0.7	1.6
Windows/Door				
East Windows/Door, Glazinf	3.75	East	0.7	1.6
Windows/Door				
East Windows/Door, Glazinf	3.75	East	0.7	1.6
Windows/Door				
North Windows/Door, Glazinf	7	North	0.7	1.6
Windows/Door				
North Windows/Door, Glazinf	3.75	North	0.7	1.6
Windows/Door				
North Windows/Door, Glazinf	3.75	North	0.7	1.6

Date generated: 2024-03-16 13:25:31

Name	Area [m²]		Orientation	Frame factor	U-Value [W/m²K]
Windows/Door	Alou [iii]		Orientation	Traine ractor	o value [vv/iii it]
				1 (1)	
2d Thermal bridging (better than typic Building part 1 - Main Dwelling: SAP de					
3 Air permeability (better than typicall	y expected			subsequent (!))	
Maximum permitted air permeability at 5	0Pa	8 m³/hm			
Dwelling air permeability at 50Pa		8 m ³ /hm	² , Measured value	!	OK
Air permeability test certificate reference					
4 Space heating					
Main heating system 1: Heat pump with	n radiators o	r underflo	or heating - Electri	icity	
Efficiency	261.8%				
Emitter type	Radiators				
Flow temperature	45°C				
System type	Heat Pump				
Manufacturer	Grant Engi		UK) Ltd		
Model	AERONA3				
Commissioning					
Secondary heating system: N/A	T .				
Fuel	N/A				
Efficiency	N/A				
Commissioning					
5 Hot water					
Cylinder/store - type: Cylinder					
Capacity	200 litres				
Declared heat loss	1.65 kWh/d	dav			
Primary pipework insulated	Yes	- 7			
Manufacturer					
Model					
Commissioning					
Waste water heat recovery system 1 -	type: N/A				
Efficiency					
Manufacturer					
Model					
6 Controls					
Main heating 1 - type: Time and temper	ature zone c	ontrol by	arrangement of pl	umbing and electrical	services
Function	ature zone e	ontroi by	arrangement of pr	ambing and electrical	301 11003
Ecodesign class					
Manufacturer					
Model					
Water heating - type: Cylinder thermost	at and HW s	eparately	timed		
Manufacturer					
Model					
	•				
7 Lighting	75 lm /11/				
Minimum permitted light source efficacy Lowest light source efficacy	75 lm/W 75 lm/W				ОК
External lights control	N/A				UK
	IN/ <i>F</i> A				
8 Mechanical ventilation					
System type: N/A	_				
Maximum permitted specific fan power	N/A				
Specific fan power	N/A				N/A
Minimum permitted heat recovery	N/A				
efficiency					
Heat recovery efficiency	N/A				N/A
Manufacturer/Model					
Commissioning					

9 Local generation N/A

10 Heat networks N/A

11 Supporting documentary evidence Documentary evidence identified in 11.1 and 11.2 is needed to confirm the data values used for any calculations undertaken, manufacturer declarations made, and tests performed as reflected in this "As built" BREL Compliance Report are correct. 11.1 SAP Conventions, Appendix 1 (documentary evidence) schedules the minimum documentary evidence required.

11.2 Indicative photographic evidence of key stages during construction (guidance within Approved Document L, Volume 1 – Appendix B) that confirms the products identified in this BREL Compliance Report are used in this dwelling, and workmanship is of sufficient quality to support the calculated values claimed in 2a to 2d.

the calculated values claimed in 2a to 2a.				
12 Declarations				
a. Assessor Declaration				
This declaration by the assessor is confirmation that the contents of this BREL Compliance Report				
are a true and accurate reflection based upon the design a	• • • •			
this dwelling for the purpose of carrying out the assessmen				
evidence (identified in 11.1 and 11.2) pursuant to Part L of	· · ·			
amended) has been reviewed in the course of preparing th	is BREL Compliance Report.			
Signed:	Assessor ID:			
olgilod.	710000001 12.			
Name:	Date:			
b. Client Declaration				
This declaration by the client is confirmation that the dwelli	ng has been constructed and completed			
according to the specifications set out in this BREL Compli	ance Report, and that photographic			
evidence of key stages, as described in 11.2, has been pro				
evidence of key stages, as assenbed in 11.2, has been pre	what to the 7 tooosser for this awening.			
Signed:	Organisation:			
Name:	Date:			

Approved Document L1 2021 Edition, England assessed by Array SAP 10 program, Array

Date: Sat 16 Mar 2024 13:25:29

Project Information			
Assessed By	Giovanni Maurizi	Building Type	Flat, Semi-detached
OCDEA Registration	EES/022694	Assessment Date	2024-03-16

Dwelling Details			
Assessment Type	As built	Total Floor Area	77 m ²
Site Reference	Flat 22	Plot Reference	Flat 22 Be Green
Address		·	

Client Details	
Name	Abbas Datoo
Company	n/a
Address	1a , Croydon, CR2 6EA

This report covers items included within the SAP calculations. It is not a complete report of regulations compliance.

1a Target emission rate and dwelling emission	rate			
Fuel for main heating system	Electricity			
Target carbon dioxide emission rate	15.2 kgCO ₂ /m ²			
Dwelling carbon dioxide emission rate	4.17 kgCO ₂ /m ²	OK		
1b Target primary energy rate and dwelling pri	mary energy			
Target primary energy	80.65 kWh _{PE} /m ²			
Dwelling primary energy	43.18 kWh _{PE} /m ²	OK		
1c Target fabric energy efficiency and dwelling fabric energy efficiency				
Target fabric energy efficiency	45.7 kWh/m ²			
Dwelling fabric energy efficiency	45.3 kWh/m ²	OK		

2a Fabric U-values	•			
Element	Maximum permitted average U-Value [W/m²K]	Dwelling average U-Value [W/m²K]	Element with highest individual U-Value	
External walls	0.26	0.11	Walls (1) (0.12)	OK
Party walls	0.2	0	Party Wall (1) (0)	N/A
Curtain walls	1.6	0	N/A	N/A
Floors	0.18	N/A	N/A	N/A
Roofs	0.16	0.12	Roof (1) (0.12)	ОК
Windows, doors,	1.6	0.9	East Windows/Door (0.9)	ОК
and roof windows				
Rooflights	2.2	N/A	N/A	N/A

2b Envelope elements (better than typically expected values are flagged with a subsequent (!))				
Name	Net area [m ²]	U-Value [W/m ² K]		
Exposed wall: Walls (1)	33.15	0.12 (!)		
Sheltered wall: Walls (2)	36.6	0.11 (!)		
Party wall: Party Wall (1)	40.08	0 (!)		
Exposed roof: Roof (1)	77	0.12		

2c Openings (better than typically expected values are flagged with a subsequent (!))					
Name	Area [m ²]	Orientation	Frame factor	U-Value [W/m ² K]	
East Windows/Door, Glazinf	7	East	0.7	0.9 (!)	
Windows/Door					
East Windows/Door, Glazinf	7	East	0.7	0.9 (!)	
Windows/Door					
East Windows/Door, Glazinf	3.75	East	0.7	0.9 (!)	
Windows/Door					
East Windows/Door, Glazinf	3.75	East	0.7	0.9 (!)	
Windows/Door					
North Windows/Door, Glazinf	7	North	0.7	0.9 (!)	
Windows/Door					
North Windows/Door, Glazinf	3.75	North	0.7	0.9 (!)	
Windows/Door					
North Windows/Door, Glazinf	3.75	North	0.7	0.9 (!)	

Date generated: 2024-03-16 13:25:29

WindowsDoor 2d Thermal bridging (better than typically expected values are flagged with a subsequent (!))								
Windows/Door 2d Thormal bridging (better than typically expected values are flagged with a subsequent (!))	Name		Area [m²]		Orientation	Frai	ne factor	U-Value [W/m ² K]
Building part 1 - Main Dwelling: Thermal bridging calculated from linear thermal transmittances for each junction Main element Unrotion detail Source Psi value Drawing / Ireference	Windows/Door							
Building part 1 - Main Dwelling: Thermal bridging calculated from linear thermal transmittances for each junction Main element Unrotion detail Source Psi value Drawing / Ireference							((1))	
Main element Junction detail Source Psi value Drawing / Wink] Et: Steel lintel with perforated Steel base plate Covernment-approved scheme 0.5								1 ' "
External wall E1: Steel lintel with perforated steel base plate External wall E4: Jam Government-approved scheme 0.5 External wall E4: Jam Government-approved scheme 0.05 External wall E4: Jam Government-approved scheme 0.05 External wall E7: Parry floor between dwellings Government-approved scheme 0.05 External wall E1: Flat roof Government-approved scheme 0.07 (in blocks of lists) Government-approved scheme 0.09 External wall E18: Parry wall between dwellings Government-approved scheme 0.09 External wall E18: Parry wall between dwellings Government-approved scheme 0.09 External wall E18: Parry wall between dwellings Government-approved scheme 0.09 External wall E18: Parry wall between dwellings Government-approved scheme 0.09 External wall E18: Parry wall between dwellings Government-approved scheme 0.09 External wall E18: Parry wall between dwellings Government-approved scheme 0.09 External wall E18: Parry wall between dwellings Government-approved scheme 0.09 External wall E18: Parry wall between dwellings Government-approved scheme 0.09 External wall E18: Parry wall between dwellings Government-approved scheme 0.09 External wall E18: Parry wall between dwellings Government-approved scheme 0.09 External wall E18: Parry wall between dwellings Government-approved scheme 0.09 External wall E18: Parry wall between dwellings Government-approved scheme 0.09 External wall E18: Parry wall between dwellings Government-approved scheme 0.09 External wall E18: Parry wall between dwellings Government-approved scheme 0.09 External wall E18: Parry wall between dwellings Government-approved scheme 0.09 External wall E18: Parry wall between dwellings Government-approved scheme 0.09 External wall E18: Parry wall between dwellings Government-approved scheme 0.09 External wall E18: Parry wall between dwellings Government-approved scheme 0.09 External wall E18:			bridging ca			al transm		
Steel base plate	Main element						1	_
External wall E3: Sill Government-approved scheme 0.04 External wall E4: Jamb Government-approved scheme 0.05 External wall E7: Party floor between dwellings (in blocks of flats) External wall E1: Corner (normal) Government-approved scheme 0.08 External wall E1: Corner (normal) Government-approved scheme 0.08 External wall E1: E1: Party wall between dwellings Government-approved scheme 0.06 3 Air permeability (better than typically expected values are flagged with a subsequent (!)) Maximum permitted air permeability at 50Pa	External wall	E1: Steel lintel with per	forated	Govern	ment-approved so	heme	0.5	
External wall E4: Jamb Government-approved scheme 0.05 External wall E7: Party floor between dwellings (in blocks of flats) Government-approved scheme 0.07 External wall E16: Corner (normal) Government-approved scheme 0.08 External wall E16: Corner (normal) Government-approved scheme 0.09 External wall E18: Party wall between dwellings Government-approved scheme 0.06 3 Air permeability (better than typically expected values are flagged with a subsequent (!)) Maximum permitted air permeability at 50Pa 8 m²/hm² Dwelling air permeability at 50Pa 4 m²/hm², Measured value OK Air permeability test certificate reference 4 Space heating Main heating system 1: Heat pump with radiators or underfloor heating - Electricity Efficiency 266.8% Emitter type Radiators Flow temperature 45°C System type Heat Pump Manufacturer Grant Engineering (UK) Ltd Model AERONA3 Commissioning E10: N/A E10: E10: E10: E10: E10: E10: E10: E10:		steel base plate						
External wall E7: Party floor between dwellings (in blocks of flats) External wall E16: Corner (normal) Government-approved scheme 0.08 External wall E16: Corner (normal) Government-approved scheme 0.09 3 Air permeability (better than typically expected values are flagged with a subsequent (!)) Maximum permitted air permeability at 50Pa 8 m²/hm² Dwelling air permeability test certificate reference 4 Space heating Main heating system 1: Heat pump with radiators or underfloor heating - Electricity Efficiency 266.8% Emitter type Radiators Flow temperature 45°C System type Heat Pump Manufacturer Grant Engineering (UK) Ltd Model AERONA3 Commissioning Secondary heating system: N/A Efficiency N/A Efficie	External wall	E3: Sill						
External wall E14: Flat roof Government-approved scheme 0.08	External wall							
External wall E14: Flat roof Government-approved scheme 0.08 External wall E18: Corner (normal) Government-approved scheme 0.09 External wall E18: Party wall between dwellings Government-approved scheme 0.06 3 Air permashility (better than typically expected values are flagged with a subsequent (!)) **Maximum permitted air permashility at 50Pa	External wall	E7: Party floor betweer	n dwellings	Govern	ment-approved so	heme	0.07	
External wall E18: Party will between dwellings Government-approved scheme 0.09 External wall E18: Party will between dwellings Government-approved scheme 0.09 3 Air permeability (better than typically expected values are flagged with a subsequent (I)) Maximum permitted air permeability at 50Pa 8 m²/hm² Dwelling air permeability at 50Pa 4 m²/hm². Measured value 0K Air permeability test certificate reference 4 Space heating Main heating system 1: Heat pump with radiators or underfloor heating - Electricity Efficiency 266.8% Emitter type Radiators Flow temperature 45°C System type Heat Pump Manufacturer Grant Engineering (UK) Ltd Model AERONA3 Secondary heating system: N/A Fuel N/A Efficiency N/A Commissioning N/A Fuel N/A Efficiency N/A Commissioning Secondary heating system: N/A Fuel N/A Efficiency N/A Commissioning Secondary N/A Commissioning Vese Cylinder Capacity 200 litres Declared heat loss 1.65 kWh/day Perimary pipework insulated Yes Manufacturer Model Commissioning Waste water heat recovery system 1 - type: N/A Efficiency Manufacturer Model Commissioning Waste water heat recovery system 1 - type: N/A Efficiency Shapping N/A Manufacturer Model Commissioning Waste water heat recovery system 1 - type: N/A Efficiency Shapping N/A Manufacturer Model Shapping N/A Manufacturer Model Shapping N/A Waster heating 1 - type: Time and temperature zone control by arrangement of plumbing and electrical services Function Ecodesign class Manufacturer Model Shapping N/A Water heating - type: Cylinder thermostat and HW separately timed Manufacturer Model Shapping N/A Water heating - type: Cylinder thermostat and HW separately timed Manufacturer Model Shapping N/A Water heating - type: Cylinder thermostat and HW separately timed Manufacturer Model Shapping N/A Water heating - type: Cylinder thermostat and HW separately timed Manufacturer Model Shapping N/A Water heating - type: Cylinder thermostat and HW separately timed Manufacturer Model Shapping N/A Waster heating - type: C		,						
External wall E18: Party wall between dwellings Government-approved scheme 0.06 3 Air permeability (better than typically expected values are flagged with a subsequent (i)) Maximum permitted air permeability at 50Pa 4 m³/hm², Measured value OK Air permeability test certificate reference 4 m³/hm², Measured value OK Air permeability test certificate reference 4 m³/hm², Measured value OK Air permeability test certificate reference 4 m³/hm², Measured value OK Aspace heating 4 space heating 4 space heating 5 s								
3 Air permeability (better than typically expected values are flagged with a subsequent (!)) Maximum permitted air permeability at 50Pa 8 m²/hm² Develling air permeability at 50Pa 4 m³/hm². Measured value 0K Air permeability at 50Pa 4 m³/hm². Measured value 0K Air permeability test certificate reference 4 Space heating Main heating system 1: Heat pump with radiators or underfloor heating - Electricity Efficiency 266.8% Emitter type Radiators Flow temperature 45°C System type Heat Pump Manufacturer Grant Engineering (UK) Ltd AERONA3 Commissioning Secondary heating system: N/A Fuel N/A Efficiency N/A Efficiency N/A Commissioning 5 Hot water Cylinder/store - type: Cylinder Capacity 200 litres Declared heat loss 1.65 kWh/day Primary pipework insulated Yes Manufacturer Model Commissioning Maste water heat recovery system 1 - type: N/A Efficiency Manufacturer Model 6 Controls Main heating 1 - type: Time and temperature zone control by arrangement of plumbing and electrical services Function Ecodesign class Manufacturer Model 6 Controls Main heating 1 - type: Cylinder thermostat and HW separately timed Manufacturer Model Model T Lighting Minimum permitted light source efficacy 75 lm/W Lowest light source								
Maximum permitted air permeability at 50Pa 8 m²/hm² Dwelling air permeability at 50Pa 4 m³/hm², Measured value OK Air permeability test certificate reference 4 m³/hm², Measured value OK 4 Space heating 4 m³/hm², Measured value OK 4 Space heating 4 m²/hm², Measured value OK 4 Space heating 4 m²/hm², Measured value OK Efficiency 266.8% Efficiency Emitter type Radiators Flow temperature 45°C System type Heat Pump Manufacture Manufacture Model AERONA3 AERONA3 Commissioning N/A Efficiency N/A Secondary heating system: N/A N/A Efficiency N/A Commissioning N/A Declared heat loss Declared heat loss AERONA3 Primary pipework insulated Yes Manufacturer Model Model AERONA3	External wall	E18: Party wall betwee	n dwellings	Govern	ment-approved so	heme	0.06	
Maximum permitted air permeability at 50Pa 8 m²/hm² Dwelling air permeability at 50Pa 4 m³/hm², Measured value OK Air permeability test certificate reference 4 m³/hm², Measured value OK 4 Space heating 4 m³/hm², Measured value OK 4 Space heating 4 m²/hm², Measured value OK 4 Space heating 4 m²/hm², Measured value OK Efficiency 266.8% Efficiency Emitter type Radiators Flow temperature 45°C System type Heat Pump Manufacture Manufacture Model AERONA3 AERONA3 Commissioning N/A Efficiency N/A Secondary heating system: N/A N/A Efficiency N/A Commissioning N/A Declared heat loss Declared heat loss AERONA3 Primary pipework insulated Yes Manufacturer Model Model AERONA3	3 Air permeabil	ity (better than typically	vernected	values a	re flagged with a	subsec	went (I))	
Dwelling air permeability at 50Pa				8 m ³ /hn	r^2	-300360	uciii (:))	
Air permeability test certificate reference 4 Space heating Main heating system 1: Heat pump with radiators or underfloor heating - Electricity Efficiency 266.8% Emitter type Radiators Flow temperature 45°C System type Heat Pump Manufacturer Grant Engineering (UK) Ltd Model AERONA3 Commissioning Secondary heating system: N/A Fuel N/A Efficiency N/A Commissioning Secondary heating system: N/A Fuel N/A Efficiency N/A Commissioning Solutions 1.65 kWh/day Pimary pipework insulated Again Solution Solutions 1.65 kWh/day Primary pipework insulated Yes Manufacturer Model Commissioning Maste water heat recovery system 1 - type: N/A Efficiency Manufacturer Model Commissioning Maste water heat recovery system 1 - type: N/A Efficiency Main heating 1 - type: Time and temperature zone control by arrangement of plumbing and electrical services Function Ecodesign class Manufacturer Model Controls Main heating 1 - type: Cylinder thermostat and HW separately timed Manufacturer Model Water heating - type: Cylinder thermostat and HW separately timed Manufacturer Model Water heating - type: Cylinder thermostat and HW separately timed Manufacturer Model Water heating - type: Cylinder thermostat and HW separately timed Manufacturer Model Water heating - type: Cylinder thermostat and HW separately timed Manufacturer Model Vesews light source efficacy 75 lm/W Lucwest light source efficacy 75 lm/W			,, u			е.		OK
Main heating Main heating system 1: Heat pump with radiators or underfloor heating - Electricity Efficiency 266.8% Emitter type Radiators Flow temperature 45°C System type Heat Pump Manufacturer Grant Engineering (UK) Ltd Model AERONA3 Commissioning Secondary heating system: N/A Fuel N/A Efficiency N/A Commissioning 5 Hot water Cylinder/store - type: Cylinder Capacity 200 litres Declared heat loss 1.65 kWh/day Primary pipework insulated Yes Manufacturer Model Commissioning Waste water heat recovery system 1 - type: N/A Efficiency Main heating 1 - type: Time and temperature zone control by arrangement of plumbing and electrical services Function Ecodesign class Manufacturer Model 6 Controls Main heating - type: Cylinder thermostat and HW separately timed Manufacturer Model Water heating - type: Cylinder thermostat and HW separately timed Manufacturer Model Water heating - type: Cylinder thermostat and HW separately timed Manufacturer Model Water heating - type: Cylinder thermostat and HW separately timed Manufacturer Model Water heating - type: Cylinder thermostat and HW separately timed Manufacturer Model Water heating - type: Cylinder thermostat and HW separately timed Manufacturer Model Water heating - type: Cylinder thermostat and HW separately timed Manufacturer Model Water heating - type: Cylinder thermostat and HW separately timed Manufacturer Model Course tight source efficacy 75 lm/W Lowest light source efficacy 75 lm/W				/!!!!	. , Mododiod valu			J. (
Main heating system 1: Heat pump with radiators or underfloor heating - Electricity Efficiency 266.8% Emitter type Radiators Flow temperature 45°C System type Heat Pump Manufacturer Grant Engineering (UK) Ltd Model AERONA3 Commissioning Secondary heating system: N/A Fuel N/A Efficiency N/A Commissioning 5 Hot water Cylinder/store - type: Cylinder Capacity 200 litres Declared heat loss 1.65 kWh/day Primary pipework insulated Yes Manufacturer Model Commissioning Waste water heat recovery system 1 - type: N/A Efficiency Manufacturer Model 6 Contots Main heating 1 - type: Time and temperature zone control by arrangement of plumbing and electrical services Function Ecodesign class Manufacturer Model ### August Au								
Efficiency 266.8% Emitter type Radiators Flow temperature 45°C System type Heat Pump Manufacturer Grant Engineering (UK) Ltd Model AERONA3 Commissioning Secondary heating system: N/A Fuel N/A Efficiency N/A Commissioning Show Type: Cylinder Commissioning Show Type: Cylinder Commissioning Show Type: Cylinder Capacity 200 litres Declared heat loss 1.85 kWh/day Primary pipework insulated Yes Manufacturer Model Commissioning Waste water heat recovery system 1 - type: N/A Efficiency Show Type: Cylinder Commissioning Type: Cyli								
Emitter type Radiators Flow temperature 45°C System type Heat Pump Manufacturer Grant Engineering (UK) Ltd Model AERONA3 Commissioning Secondary heating system: N/A Fuel N/A Efficiency N/A Commissioning 5 Hot water Cylinder/store - type: Cylinder Capacity 200 litres Declared heat loss 1.65 kWh/day Primary pipework insulated Manufacturer Model Commissioning Waste water heat recovery system 1 - type: N/A Efficiency Manufacturer Model Commissioning 6 Controls Main heating 1 - type: Time and temperature zone control by arrangement of plumbing and electrical services Function Ecodesign class Manufacturer Model Manufacturer Model 7 Lighting Minimum permitted light source efficacy 75 lm/W Lowest light source efficacy 75 l		stem 1: Heat pump with		r underflo	or heating - Elect	ricity		
Flow temperature 45°C System type Heat Pump Manufacturer Grant Engineering (UK) Ltd Model AERONA3 Commissioning Secondary heating system: N/A Fuel N/A Efficiency N/A Commissioning 5 Hot water Cylinder/store - type: Cylinder Capacity 200 litres Declared heat loss 1.65 kWh/day Primary pipework insulated Yes Manufacturer Model Commissioning Waste water heat recovery system 1 - type: N/A Efficiency Manufacturer Model 6 6 Controls Main heating 1 - type: Time and temperature zone control by arrangement of plumbing and electrical services Function Ecodesign class Manufacturer Model Water heating - type: Cylinder thermostat and HW separately timed Manufacturer Model 7 Lighting Minimum permitted light source efficacy Minimum permitted light source efficacy To Im/W Lowest light source efficacy								
System type								
Manufacturer Grant Engineering (UK) Ltd Model AERONA3 Commissioning Secondary heating system: N/A Fuel N/A Fuel N/A Fuel N/A Fuel N/A Commissioning 5 Hot water Cylinder/store - type: Cylinder Capacity 200 litres Declared heat loss 1.65 kWh/day Primary pipework insulated Yes Manufacturer Model Commissioning Waste water heat recovery system 1 - type: N/A Efficiency Manufacturer Model 6 Controls Main heating 1 - type: Time and temperature zone control by arrangement of plumbing and electrical services Function Ecodesign class Manufacturer Model 7 Lighting Minimum permitted light source efficacy 75 Im/W Lowest light source efficacy 75 Im/W OK		е						
Model AERONA3 Commissioning Secondary heating system: N/A Fuel N/A Fuel N/A Efficiency N/A Commissioning S Shot water Cylinder/store - type: Cylinder Capacity 200 litres Declared heat loss 1.65 kWh/day Primary pipework insulated Yes Manufacturer Model Commissioning Waste water heat recovery system 1 - type: N/A Efficiency Manufacturer Model Commissioning S Waste water heat recovery system 1 - type: N/A Efficiency Manufacturer Model Commissioning Manufacturer Model Commissioning Manufacturer Model Commissioning Manufacturer Model Complete Time and temperature zone control by arrangement of plumbing and electrical services Function Ecodesign class Manufacturer Model Minimum permitted light source efficacy 75 lm/W Minimum permitted light source efficacy 75 lm/W OK								
Secondary heating system: N/A Firuel N/A Efficiency N/A Commissioning 5 Hot water Cylinder/store - type: Cylinder Capacity 200 litres Declared heat loss 1.65 kWh/day Primary pipework insulated Yes Manufacturer Model Commissioning Waste water heat recovery system 1 - type: N/A Efficiency Manufacturer Model 6 Controls Main heating 1 - type: Time and temperature zone control by arrangement of plumbing and electrical services Function Ecodesign class Manufacturer Model Water heating - type: Cylinder thermostat and HW separately timed Manufacturer Model 7 Lighting Minimum permitted light source efficacy Minimum permitted light source efficacy 75 lm/W Lowest light source efficacy 76 lm/W Lowest light source efficacy 77 lm/W Lowest light source efficacy 78 lm/W Lowest light source efficacy 78 lm/W				neering (UK) Ltd			
Secondary heating system: N/A Fuel N/A Fuel N/A Efficiency N/A Commissioning 5 Hot water Cylinder/store - type: Cylinder Capacity 200 litres Declared heat loss 1.65 kWh/day Primary pipework insulated Yes Manufacturer Model Commissioning Waste water heat recovery system 1 - type: N/A Efficiency Manufacturer Model 6 Controls Main heating 1 - type: Time and temperature zone control by arrangement of plumbing and electrical services Function Ecodesign class Manufacturer Model Water heating - type: Cylinder thermostat and HW separately timed Manufacturer Model 7 Lighting Minimum permitted light source efficacy Minimum permitted light source efficacy T5 Im/W Lowest light source efficacy T5 Im/W OK			AERONA3					
Fuel N/A Efficiency N/A Commissioning 5 Hot water Cylinder/store - type: Cylinder Capacity 200 litres Declared heat loss 1.65 kWh/day Primary pipework insulated Yes Manufacturer Model Commissioning Waste water heat recovery system 1 - type: N/A Efficiency Manufacturer Model 6 Controls Main heating 1 - type: Time and temperature zone control by arrangement of plumbing and electrical services Function Ecodesign class Manufacturer Model Water heating - type: Cylinder thermostat and HW separately timed Manufacturer Model 7 Lighting Minimum permitted light source efficacy 75 lm/W Lowest light source efficacy 75 lm/W Lowest light source efficacy 75 lm/W OK								
Efficiency Commissioning 5 Hot water Cylinder/store - type: Cylinder Capacity Declared heat loss 1.65 kWh/day Primary pipework insulated Waste water heat recovery system 1 - type: N/A Efficiency Manufacturer Model 6 Controls Main heating 1 - type: Time and temperature zone control by arrangement of plumbing and electrical services Function Ecodesign class Manufacturer Model Water heating - type: Cylinder thermostat and HW separately timed Manufacturer Model 7 Lighting Minimum permitted light source efficacy 75 lm/W Lowest light source efficacy 75 lm/W OK		ting system: N/A	1					
S Hot water Cylinder/Store - type: Cylinder Capacity 200 litres								
5 Hot water Cylinder/store - type: Cylinder Capacity 200 litres Declared heat loss 1.65 kWh/day Primary pipework insulated Yes Manufacturer Model Commissioning Waste water heat recovery system 1 - type: N/A Efficiency Main heating 1 - type: Time and temperature zone control by arrangement of plumbing and electrical services Function Ecodesign class Manufacturer Model Water heating - type: Cylinder thermostat and HW separately timed Manufacturer Model Water heating - type: Cylinder thermostat and HW separately timed Manufacturer Model T Lighting Minimum permitted light source efficacy 75 lm/W Lowest light source efficacy 75 lm/W Lowest light source efficacy 75 lm/W Lowest light source efficacy 75 lm/W			N/A					
Cylinder/store - type: Cylinder Capacity 200 litres Declared heat loss 1.65 kWh/day Primary pipework insulated Yes Manufacturer Model Commissioning Waste water heat recovery system 1 - type: N/A Efficiency Manufacturer Model 6 Controls Main heating 1 - type: Time and temperature zone control by arrangement of plumbing and electrical services Function Ecodesign class Manufacturer Model Water heating - type: Cylinder thermostat and HW separately timed Manufacturer Model 7 Lighting Minimum permitted light source efficacy 75 lm/W Lowest light source efficacy 75 lm/W	Commissioning							
Capacity 200 litres Declared heat loss 1.65 kWh/day Primary pipework insulated Yes Manufacturer Model Commissioning Waste water heat recovery system 1 - type: N/A Efficiency Manufacturer Model 6 Controls Main heating 1 - type: Time and temperature zone control by arrangement of plumbing and electrical services Function Ecodesign class Manufacturer Model Water heating - type: Cylinder thermostat and HW separately timed Manufacturer Model 7 Lighting Minimum permitted light source efficacy Minimum permitted light source efficacy 75 lm/W Lowest light source efficacy 75 lm/W Lowest light source efficacy 75 lm/W OK	5 Hot water							
Capacity 200 litres Declared heat loss 1.65 kWh/day Primary pipework insulated Yes Manufacturer Model Commissioning Waste water heat recovery system 1 - type: N/A Efficiency Manufacturer Model 6 Controls Main heating 1 - type: Time and temperature zone control by arrangement of plumbing and electrical services Function Ecodesign class Manufacturer Model Water heating - type: Cylinder thermostat and HW separately timed Manufacturer Model 7 Lighting Minimum permitted light source efficacy Minimum permitted light source efficacy 75 lm/W Lowest light source efficacy 75 lm/W Lowest light source efficacy 75 lm/W OK	Cylinder/store -	type: Cylinder						
Declared heat loss 1.65 kWh/day Primary pipework insulated Yes Manufacturer Model Commissioning Waste water heat recovery system 1 - type: N/A Efficiency Manufacturer Model 6 Controls Main heating 1 - type: Time and temperature zone control by arrangement of plumbing and electrical services Function Ecodesign class Manufacturer Model Water heating - type: Cylinder thermostat and HW separately timed Manufacturer Model 7 Lighting Minimum permitted light source efficacy Minimum permitted light source efficacy Minimum permitted light source efficacy 75 lm/W Lowest light source efficacy 75 lm/W Lowest light source efficacy 75 lm/W OK		71 7	200 litres					
Primary pipework insulated Yes Manufacturer Model Commissioning Waste water heat recovery system 1 - type: N/A Efficiency Manufacturer Model 6 Controls Main heating 1 - type: Time and temperature zone control by arrangement of plumbing and electrical services Function Ecodesign class Manufacturer Model Water heating - type: Cylinder thermostat and HW separately timed Manufacturer Model 7 Lighting Minimum permitted light source efficacy 75 lm/W Lowest light source efficacy 75 lm/W OK	Declared heat lo	SS	1.65 kWh/c	lav				
Manufacturer Model Commissioning Waste water heat recovery system 1 - type: N/A Efficiency Manufacturer Model 6 Controls Main heating 1 - type: Time and temperature zone control by arrangement of plumbing and electrical services Function Ecodesign class Manufacturer Model Water heating - type: Cylinder thermostat and HW separately timed Manufacturer Model 7 Lighting Minimum permitted light source efficacy T5 Im/W Lowest light source efficacy T5 Im/W OK	Primary pipewor	k insulated						
Model Commissioning Waste water heat recovery system 1 - type: N/A Efficiency Manufacturer Model 6 Controls Main heating 1 - type: Time and temperature zone control by arrangement of plumbing and electrical services Function Ecodesign class Manufacturer Model Water heating - type: Cylinder thermostat and HW separately timed Manufacturer Model 7 Lighting Minimum permitted light source efficacy Minimum permitted light source efficacy Minimum permitted light source efficacy 75 Im/W Lowest light source efficacy 75 Im/W OK	Manufacturer							
Waste water heat recovery system 1 - type: N/A Efficiency Manufacturer Model 6 Controls Main heating 1 - type: Time and temperature zone control by arrangement of plumbing and electrical services Function Ecodesign class Manufacturer Model Water heating - type: Cylinder thermostat and HW separately timed Manufacturer Model 7 Lighting Minimum permitted light source efficacy Minimum permitted light source efficacy To Im/W To	Model							
Waste water heat recovery system 1 - type: N/A Efficiency Manufacturer Model 6 Controls Main heating 1 - type: Time and temperature zone control by arrangement of plumbing and electrical services Function Ecodesign class Manufacturer Model Water heating - type: Cylinder thermostat and HW separately timed Manufacturer Model 7 Lighting Minimum permitted light source efficacy Minimum permitted light source efficacy To Im/W To	Commissioning							
Manufacturer Model 6 Controls Main heating 1 - type: Time and temperature zone control by arrangement of plumbing and electrical services Function Ecodesign class Manufacturer Model Water heating - type: Cylinder thermostat and HW separately timed Manufacturer Model 7 Lighting Minimum permitted light source efficacy 75 lm/W Lowest light source efficacy 75 lm/W OK	Waste water he	at recovery system 1 -	type: N/A					
Model 6 Controls Main heating 1 - type: Time and temperature zone control by arrangement of plumbing and electrical services Function Ecodesign class Manufacturer Model Water heating - type: Cylinder thermostat and HW separately timed Manufacturer Model 7 Lighting Minimum permitted light source efficacy 75 lm/W Lowest light source efficacy 75 lm/W OK								
Main heating 1 - type: Time and temperature zone control by arrangement of plumbing and electrical services Function Ecodesign class Manufacturer Model Water heating - type: Cylinder thermostat and HW separately timed Manufacturer Model 7 Lighting Minimum permitted light source efficacy 75 lm/W Lowest light source efficacy 75 lm/W OK	Manufacturer							
Main heating 1 - type: Time and temperature zone control by arrangement of plumbing and electrical services Function Ecodesign class Manufacturer Model Water heating - type: Cylinder thermostat and HW separately timed Manufacturer Model 7 Lighting Minimum permitted light source efficacy 75 lm/W Lowest light source efficacy 75 lm/W OK	Model							
Main heating 1 - type: Time and temperature zone control by arrangement of plumbing and electrical services Function Ecodesign class Manufacturer Model Water heating - type: Cylinder thermostat and HW separately timed Manufacturer Model 7 Lighting Minimum permitted light source efficacy 75 lm/W Lowest light source efficacy 75 lm/W OK	6 Controls							
Function Ecodesign class Manufacturer Model Water heating - type: Cylinder thermostat and HW separately timed Manufacturer Model 7 Lighting Minimum permitted light source efficacy To Im/W Lowest light source efficacy To Im/W OK		- type: Time and tompore	ature zono o	ontrol by	arrangement of n	lumbing	and electrical	services
Ecodesign class Manufacturer Model Water heating - type: Cylinder thermostat and HW separately timed Manufacturer Model 7 Lighting Minimum permitted light source efficacy To Im/W Lowest light source efficacy To Im/W OK		- type. Time and tempera	ZUITE ZUITE C	orition by	anangement of p	rambing	and electrical	361 VIC63
Manufacturer Model Water heating - type: Cylinder thermostat and HW separately timed Manufacturer Model 7 Lighting Minimum permitted light source efficacy 75 lm/W Lowest light source efficacy 75 lm/W OK								
Model Water heating - type: Cylinder thermostat and HW separately timed Manufacturer Model 7 Lighting Minimum permitted light source efficacy 75 lm/W Lowest light source efficacy 75 lm/W OK		·						
Water heating - type: Cylinder thermostat and HW separately timed Manufacturer Model 7 Lighting Minimum permitted light source efficacy 75 lm/W Lowest light source efficacy 75 lm/W OK								
Manufacturer Model 7 Lighting Minimum permitted light source efficacy 75 lm/W Lowest light source efficacy 75 lm/W OK		type: Cylinder thermosts	at and HW s	enarately	timed.			
Model 7 Lighting Minimum permitted light source efficacy 75 lm/W Lowest light source efficacy 75 lm/W OK								
7 Lighting Minimum permitted light source efficacy 75 lm/W Lowest light source efficacy 75 lm/W OK								
Minimum permitted light source efficacy 75 lm/W Lowest light source efficacy 75 lm/W OK	IVIOUEI							
Lowest light source efficacy 75 lm/W OK	7 Lighting							
External lights control N/A								ОК
	External lights co	ontrol	N/A					

8 Mechanical ventilation						
System type: N/A						
Maximum permitted specific fan power	N/A					
Specific fan power	N/A		N/A			
Minimum permitted heat recovery	N/A					
efficiency						
Heat recovery efficiency	N/A		N/A			
Manufacturer/Model	1 1 1 1		1.4			
Commissioning						
9 Local generation	(4)					
Technology type: Photovoltaic system						
Peak power	0.5 kWp					
Orientation	South					
Pitch	30°					
Overshading	None or very little					
Manufacturer						
MCS certificate						
10 Heat networks						
N/A						
11 Supporting documentary evidence						
Documentary evidence identified in 11.1	and 11.2 is needed to	o confirm the data values used for any				
calculations undertaken, manufacturer d	eclarations made, and	d tests performed as reflected in this				
"As built" BREL Compliance Report are	correct.					
11.1 SAP Conventions, Appendix 1 (doc	cumentary evidence)	schedules the minimum				
documentary evidence required.						
11.2 Indicative photographic evidence o	f key stages during co	onstruction (guidance within Approved				
Document L, Volume 1 – Appendix	B) that confirms the	products identified in this BREL				
		nanship is of sufficient quality to support				
the calculated values claimed in 2a to 2d.						
40 De alamatiana			•			
12 Declarations						
a. Assessor Declaration	6 6 4 6					
		ontents of this BREL Compliance Report				
		nd construction information submitted for				
		nt, and that the supporting documentary				
evidence (identified in 11.1 and 11.2)						
amended) has been reviewed in the o	course of preparing th	is BREL Compliance Report.				
Signed:		Assessor ID:				
Name:		Date:				
b. Client Declaration						
		ng has been constructed and completed				
according to the specifications set our	t in this BREL Compli	ance Report, and that photographic				
evidence of key stages, as described	in 11.2, has been pro	pyided to the Assessor for this dwelling.				
Signed:		Organisation:				
Name:		Date:				

Approved Document L1 2021 Edition, England assessed by Array SAP 10 program, Array

Date: Sat 16 Mar 2024 13:25:29

Project Information			
Assessed By	Giovanni Maurizi	Building Type	Flat, Semi-detached
OCDEA Registration	EES/022694	Assessment Date	2024-03-16

Dwelling Details			
Assessment Type	As built	Total Floor Area	77 m ²
Site Reference	Flat 22	Plot Reference	Flat 22 Be Lean
Address			

Client Details	
Name	Abbas Datoo
Company	n/a
Address	1a , Croydon, CR2 6EA

This report covers items included within the SAP calculations. It is not a complete report of regulations compliance.

1a Target emission rate and dwelling emission	rate			
Fuel for main heating system	Electricity			
Target carbon dioxide emission rate	15.2 kgCO ₂ /m ²			
Dwelling carbon dioxide emission rate	4.91 kgCO ₂ /m ²	OK		
1b Target primary energy rate and dwelling pri	mary energy			
Target primary energy	80.65 kWh _{PE} /m ²			
Dwelling primary energy	51.45 kWh _{PE} /m ²	OK		
1c Target fabric energy efficiency and dwelling fabric energy efficiency				
Target fabric energy efficiency	45.7 kWh/m ²			
Dwelling fabric energy efficiency	45.3 kWh/m ²	OK		

2a Fabric U-values	•			
Element	Maximum permitted average U-Value [W/m²K]	Dwelling average U-Value [W/m²K]	Element with highest individual U-Value	
External walls	0.26	0.11	Walls (1) (0.12)	OK
Party walls	0.2	0	Party Wall (1) (0)	N/A
Curtain walls	1.6	0	N/A	N/A
Floors	0.18	N/A	N/A	N/A
Roofs	0.16	0.12	Roof (1) (0.12)	ОК
Windows, doors,	1.6	0.9	East Windows/Door (0.9)	ОК
and roof windows				
Rooflights	2.2	N/A	N/A	N/A

2b Envelope elements (better than typically expected values are flagged with a subsequent (!))				
Name	Net area [m ²]	U-Value [W/m ² K]		
Exposed wall: Walls (1)	33.15	0.12 (!)		
Sheltered wall: Walls (2)	36.6	0.11 (!)		
Party wall: Party Wall (1)	40.08	0 (!)		
Exposed roof: Roof (1)	77	0.12		

2c Openings (better than typically expected values are flagged with a subsequent (!))				
Name	Area [m ²]	Orientation	Frame factor	U-Value [W/m ² K]
East Windows/Door, Glazinf	7	East	0.7	0.9 (!)
Windows/Door				
East Windows/Door, Glazinf	7	East	0.7	0.9 (!)
Windows/Door				
East Windows/Door, Glazinf	3.75	East	0.7	0.9 (!)
Windows/Door				
East Windows/Door, Glazinf	3.75	East	0.7	0.9 (!)
Windows/Door				
North Windows/Door, Glazinf	7	North	0.7	0.9 (!)
Windows/Door				
North Windows/Door, Glazinf	3.75	North	0.7	0.9 (!)
Windows/Door				
North Windows/Door, Glazinf	3.75	North	0.7	0.9 (!)

Date generated: 2024-03-16 13:25:29

WindowsDoor 2d Thermal bridging (better than typically expected values are flagged with a subsequent (!))								
Windows/Door 2d Thormal bridging (better than typically expected values are flagged with a subsequent (!))	Name		Area [m²]		Orientation	Frai	ne factor	U-Value [W/m ² K]
Building part 1 - Main Dwelling: Thermal bridging calculated from linear thermal transmittances for each junction Main element Unrotion detail Source Psi value Drawing / Ireference	Windows/Door							
Building part 1 - Main Dwelling: Thermal bridging calculated from linear thermal transmittances for each junction Main element Unrotion detail Source Psi value Drawing / Ireference							((1))	
Main element Junction detail Source Psi value Drawing / Wink] Et: Steel lintel with perforated Steel base plate Covernment-approved scheme 0.5								1 ' "
External wall E1: Steel lintel with perforated steel base plate External wall E4: Jam Government-approved scheme 0.5 External wall E4: Jam Government-approved scheme 0.05 External wall E4: Jam Government-approved scheme 0.05 External wall E7: Parry floor between dwellings Government-approved scheme 0.05 External wall E1: Flat roof Government-approved scheme 0.07 (in blocks of lists) Government-approved scheme 0.09 External wall E18: Parry wall between dwellings Government-approved scheme 0.09 External wall E18: Parry wall between dwellings Government-approved scheme 0.09 External wall E18: Parry wall between dwellings Government-approved scheme 0.09 External wall E18: Parry wall between dwellings Government-approved scheme 0.09 External wall E18: Parry wall between dwellings Government-approved scheme 0.09 External wall E18: Parry wall between dwellings Government-approved scheme 0.09 External wall E18: Parry wall between dwellings Government-approved scheme 0.09 External wall E18: Parry wall between dwellings Government-approved scheme 0.09 External wall E18: Parry wall between dwellings Government-approved scheme 0.09 External wall E18: Parry wall between dwellings Government-approved scheme 0.09 External wall E18: Parry wall between dwellings Government-approved scheme 0.09 External wall E18: Parry wall between dwellings Government-approved scheme 0.09 External wall E18: Parry wall between dwellings Government-approved scheme 0.09 External wall E18: Parry wall between dwellings Government-approved scheme 0.09 External wall E18: Parry wall between dwellings Government-approved scheme 0.09 External wall E18: Parry wall between dwellings Government-approved scheme 0.09 External wall E18: Parry wall between dwellings Government-approved scheme 0.09 External wall E18: Parry wall between dwellings Government-approved scheme 0.09 External wall E18:			bridging ca			al transm		
Steel base plate	Main element						1	_
External wall E3: Sill Government-approved scheme 0.04 External wall E4: Jamb Government-approved scheme 0.05 External wall E7: Party floor between dwellings (in blocks of flats) External wall E1: Corner (normal) Government-approved scheme 0.08 External wall E1: Corner (normal) Government-approved scheme 0.08 External wall E1: E1: Party wall between dwellings Government-approved scheme 0.06 3 Air permeability (better than typically expected values are flagged with a subsequent (!)) Maximum permitted air permeability at 50Pa	External wall	E1: Steel lintel with per	forated	Govern	ment-approved so	heme	0.5	
External wall E4: Jamb Government-approved scheme 0.05 External wall E7: Party floor between dwellings (in blocks of flats) Government-approved scheme 0.07 External wall E16: Corner (normal) Government-approved scheme 0.08 External wall E16: Corner (normal) Government-approved scheme 0.09 External wall E18: Party wall between dwellings Government-approved scheme 0.06 3 Air permeability (better than typically expected values are flagged with a subsequent (!)) Maximum permitted air permeability at 50Pa 8 m²/hm² Dwelling air permeability at 50Pa 4 m²/hm², Measured value OK Air permeability test certificate reference 4 Space heating Main heating system 1: Heat pump with radiators or underfloor heating - Electricity Efficiency 266.8% Emitter type Radiators Flow temperature 45°C System type Heat Pump Manufacturer Grant Engineering (UK) Ltd Model AERONA3 Commissioning E10: N/A E10: E10: E10: E10: E10: E10: E10: E10:		steel base plate						
External wall E7: Party floor between dwellings (in blocks of flats) External wall E16: Corner (normal) Government-approved scheme 0.08 External wall E16: Corner (normal) Government-approved scheme 0.09 3 Air permeability (better than typically expected values are flagged with a subsequent (!)) Maximum permitted air permeability at 50Pa 8 m²/hm² Dwelling air permeability test certificate reference 4 Space heating Main heating system 1: Heat pump with radiators or underfloor heating - Electricity Efficiency 266.8% Emitter type Radiators Flow temperature 45°C System type Heat Pump Manufacturer Grant Engineering (UK) Ltd Model AERONA3 Commissioning Secondary heating system: N/A Efficiency N/A Efficie	External wall	E3: Sill						
External wall E14: Flat roof Government-approved scheme 0.08	External wall							
External wall E14: Flat roof Government-approved scheme 0.08 External wall E18: Corner (normal) Government-approved scheme 0.09 External wall E18: Party wall between dwellings Government-approved scheme 0.06 3 Air permashility (better than typically expected values are flagged with a subsequent (!)) **Maximum permitted air permashility at 50Pa	External wall	E7: Party floor betweer	n dwellings	Govern	ment-approved so	heme	0.07	
External wall E18: Party will between dwellings Government-approved scheme 0.09 External wall E18: Party will between dwellings Government-approved scheme 0.09 3 Air permeability (better than typically expected values are flagged with a subsequent (I)) Maximum permitted air permeability at 50Pa 8 m²/hm² Dwelling air permeability at 50Pa 4 m²/hm². Measured value 0K Air permeability test certificate reference 4 Space heating Main heating system 1: Heat pump with radiators or underfloor heating - Electricity Efficiency 266.8% Emitter type Radiators Flow temperature 45°C System type Heat Pump Manufacturer Grant Engineering (UK) Ltd Model AERONA3 Secondary heating system: N/A Fuel N/A Efficiency N/A Commissioning N/A Fuel N/A Efficiency N/A Commissioning Secondary heating system: N/A Fuel N/A Efficiency N/A Commissioning Secondary N/A Commissioning Vese Cylinder Capacity 200 litres Declared heat loss 1.65 kWh/day Perimary pipework insulated Yes Manufacturer Model Commissioning Waste water heat recovery system 1 - type: N/A Efficiency Manufacturer Model Commissioning Waste water heat recovery system 1 - type: N/A Efficiency Shapping N/A Manufacturer Model Commissioning Waste water heat recovery system 1 - type: N/A Efficiency Shapping N/A Manufacturer Model Shapping N/A Manufacturer Model Shapping N/A Waster heating 1 - type: Time and temperature zone control by arrangement of plumbing and electrical services Function Ecodesign class Manufacturer Model Shapping N/A Water heating - type: Cylinder thermostat and HW separately timed Manufacturer Model Shapping N/A Water heating - type: Cylinder thermostat and HW separately timed Manufacturer Model Shapping N/A Water heating - type: Cylinder thermostat and HW separately timed Manufacturer Model Shapping N/A Water heating - type: Cylinder thermostat and HW separately timed Manufacturer Model Shapping N/A Water heating - type: Cylinder thermostat and HW separately timed Manufacturer Model Shapping N/A Waster heating - type: C		,						
External wall E18: Party wall between dwellings Government-approved scheme 0.06 3 Air permeability (better than typically expected values are flagged with a subsequent (i)) Maximum permitted air permeability at 50Pa 4 m³/hm², Measured value OK Air permeability test certificate reference 4 m³/hm², Measured value OK Air permeability test certificate reference 4 m³/hm², Measured value OK Air permeability test certificate reference 4 m³/hm², Measured value OK Aspace heating 4 space heating 4 space heating 5 s								
3 Air permeability (better than typically expected values are flagged with a subsequent (!)) Maximum permitted air permeability at 50Pa 8 m²/hm² Develling air permeability at 50Pa 4 m³/hm². Measured value 0K Air permeability at 50Pa 4 m³/hm². Measured value 0K Air permeability test certificate reference 4 Space heating Main heating system 1: Heat pump with radiators or underfloor heating - Electricity Efficiency 266.8% Emitter type Radiators Flow temperature 45°C System type Heat Pump Manufacturer Grant Engineering (UK) Ltd AERONA3 Commissioning Secondary heating system: N/A Fuel N/A Efficiency N/A Efficiency N/A Commissioning 5 Hot water Cylinder/store - type: Cylinder Capacity 200 litres Declared heat loss 1.65 kWh/day Primary pipework insulated Yes Manufacturer Model Commissioning Maste water heat recovery system 1 - type: N/A Efficiency Manufacturer Model 6 Controls Main heating 1 - type: Time and temperature zone control by arrangement of plumbing and electrical services Function Ecodesign class Manufacturer Model 6 Controls Main heating 1 - type: Cylinder thermostat and HW separately timed Manufacturer Model Model T Lighting Minimum permitted light source efficacy 75 lm/W Lowest light source								
Maximum permitted air permeability at 50Pa 8 m²/hm² Dwelling air permeability at 50Pa 4 m³/hm², Measured value OK Air permeability test certificate reference 4 m³/hm², Measured value OK 4 Space heating 4 m³/hm², Measured value OK 4 Space heating 4 m²/hm², Measured value OK 4 Space heating 4 m²/hm², Measured value OK Efficiency 266.8% Efficiency Emitter type Radiators Flow temperature 45°C System type Heat Pump Manufacture Manufacture Model AERONA3 AERONA3 Commissioning N/A Efficiency N/A Secondary heating system: N/A N/A Efficiency N/A Commissioning N/A Declared heat loss Declared heat loss AERONA3 Primary pipework insulated Yes Manufacturer Model Model AERONA3	External wall	E18: Party wall betwee	n dwellings	Govern	ment-approved so	heme	0.06	
Maximum permitted air permeability at 50Pa 8 m²/hm² Dwelling air permeability at 50Pa 4 m³/hm², Measured value OK Air permeability test certificate reference 4 m³/hm², Measured value OK 4 Space heating 4 m³/hm², Measured value OK 4 Space heating 4 m²/hm², Measured value OK 4 Space heating 4 m²/hm², Measured value OK Efficiency 266.8% Efficiency Emitter type Radiators Flow temperature 45°C System type Heat Pump Manufacture Manufacture Model AERONA3 AERONA3 Commissioning N/A Efficiency N/A Secondary heating system: N/A N/A Efficiency N/A Commissioning N/A Declared heat loss Declared heat loss AERONA3 Primary pipework insulated Yes Manufacturer Model Model AERONA3	3 Air permeabil	ity (better than typically	vernected	values a	re flagged with a	subsec	went (I))	
Dwelling air permeability at 50Pa				8 m ³ /hn	r^2	-300360	uciit (:))	
Air permeability test certificate reference 4 Space heating Main heating system 1: Heat pump with radiators or underfloor heating - Electricity Efficiency 266.8% Emitter type Radiators Flow temperature 45°C System type Heat Pump Manufacturer Grant Engineering (UK) Ltd Model AERONA3 Commissioning Secondary heating system: N/A Fuel N/A Efficiency N/A Commissioning Secondary heating system: N/A Fuel N/A Efficiency N/A Commissioning Solutions 1.65 kWh/day Pimary pipework insulated Again Solution Solutions 1.65 kWh/day Primary pipework insulated Yes Manufacturer Model Commissioning Maste water heat recovery system 1 - type: N/A Efficiency Manufacturer Model Commissioning Maste water heat recovery system 1 - type: N/A Efficiency Main heating 1 - type: Time and temperature zone control by arrangement of plumbing and electrical services Function Ecodesign class Manufacturer Model Controls Main heating 1 - type: Cylinder thermostat and HW separately timed Manufacturer Model Water heating - type: Cylinder thermostat and HW separately timed Manufacturer Model Water heating - type: Cylinder thermostat and HW separately timed Manufacturer Model Water heating - type: Cylinder thermostat and HW separately timed Manufacturer Model Water heating - type: Cylinder thermostat and HW separately timed Manufacturer Model Vesews light source efficacy 75 lm/W Lucwest light source efficacy 75 lm/W			,, u			е.		OK
Main heating Main heating system 1: Heat pump with radiators or underfloor heating - Electricity Efficiency 266.8% Emitter type Radiators Flow temperature 45°C System type Heat Pump Manufacturer Grant Engineering (UK) Ltd Model AERONA3 Commissioning Secondary heating system: N/A Fuel N/A Efficiency N/A Commissioning 5 Hot water Cylinder/store - type: Cylinder Capacity 200 litres Declared heat loss 1.65 kWh/day Primary pipework insulated Yes Manufacturer Model Commissioning Waste water heat recovery system 1 - type: N/A Efficiency Main heating 1 - type: Time and temperature zone control by arrangement of plumbing and electrical services Function Ecodesign class Manufacturer Model 6 Controls Main heating - type: Cylinder thermostat and HW separately timed Manufacturer Model Water heating - type: Cylinder thermostat and HW separately timed Manufacturer Model Water heating - type: Cylinder thermostat and HW separately timed Manufacturer Model Water heating - type: Cylinder thermostat and HW separately timed Manufacturer Model Water heating - type: Cylinder thermostat and HW separately timed Manufacturer Model Water heating - type: Cylinder thermostat and HW separately timed Manufacturer Model Water heating - type: Cylinder thermostat and HW separately timed Manufacturer Model Water heating - type: Cylinder thermostat and HW separately timed Manufacturer Model Course tight source efficacy 75 lm/W Lowest light source efficacy 75 lm/W				/!!!!	. , Mododiod valu			J. (
Main heating system 1: Heat pump with radiators or underfloor heating - Electricity Efficiency 266.8% Emitter type Radiators Flow temperature 45°C System type Heat Pump Manufacturer Grant Engineering (UK) Ltd Model AERONA3 Commissioning Secondary heating system: N/A Fuel N/A Efficiency N/A Commissioning 5 Hot water Cylinder/store - type: Cylinder Capacity 200 litres Declared heat loss 1.65 kWh/day Primary pipework insulated Yes Manufacturer Model Commissioning Waste water heat recovery system 1 - type: N/A Efficiency Manufacturer Model 6 Contots Main heating 1 - type: Time and temperature zone control by arrangement of plumbing and electrical services Function Ecodesign class Manufacturer Model ### August Au								
Efficiency 266.8% Emitter type Radiators Flow temperature 45°C System type Heat Pump Manufacturer Grant Engineering (UK) Ltd Model AERONA3 Commissioning Secondary heating system: N/A Fuel N/A Efficiency N/A Commissioning Show Type: Cylinder Commissioning Show Type: Cylinder Commissioning Show Type: Cylinder Capacity 200 litres Declared heat loss 1.85 kWh/day Primary pipework insulated Yes Manufacturer Model Commissioning Waste water heat recovery system 1 - type: N/A Efficiency Show Type: Cylinder Commissioning Type: Cyli								
Emitter type Radiators Flow temperature 45°C System type Heat Pump Manufacturer Grant Engineering (UK) Ltd Model AERONA3 Commissioning Secondary heating system: N/A Fuel N/A Efficiency N/A Commissioning 5 Hot water Cylinder/store - type: Cylinder Capacity 200 litres Declared heat loss 1.65 kWh/day Primary pipework insulated Manufacturer Model Commissioning Waste water heat recovery system 1 - type: N/A Efficiency Manufacturer Model Commissioning 6 Controls Main heating 1 - type: Time and temperature zone control by arrangement of plumbing and electrical services Function Ecodesign class Manufacturer Model Manufacturer Model 7 Lighting Minimum permitted light source efficacy 75 lm/W Lowest light source efficacy 75 l		stem 1: Heat pump with		r underflo	or heating - Elect	ricity		
Flow temperature 45°C System type Heat Pump Manufacturer Grant Engineering (UK) Ltd Model AERONA3 Commissioning Secondary heating system: N/A Fuel N/A Efficiency N/A Commissioning 5 Hot water Cylinder/store - type: Cylinder Capacity 200 litres Declared heat loss 1.65 kWh/day Primary pipework insulated Yes Manufacturer Model Commissioning Waste water heat recovery system 1 - type: N/A Efficiency Manufacturer Model 6 6 Controls Main heating 1 - type: Time and temperature zone control by arrangement of plumbing and electrical services Function Ecodesign class Manufacturer Model Water heating - type: Cylinder thermostat and HW separately timed Manufacturer Model 7 Lighting Minimum permitted light source efficacy Minimum permitted light source efficacy To Im/W Lowest light source efficacy								
System type								
Manufacturer Grant Engineering (UK) Ltd Model AERONA3 Commissioning Secondary heating system: N/A Fuel N/A Fuel N/A Fuel N/A Fuel N/A Commissioning 5 Hot water Cylinder/store - type: Cylinder Capacity 200 litres Declared heat loss 1.65 kWh/day Primary pipework insulated Yes Manufacturer Model Commissioning Waste water heat recovery system 1 - type: N/A Efficiency Manufacturer Model 6 Controls Main heating 1 - type: Time and temperature zone control by arrangement of plumbing and electrical services Function Ecodesign class Manufacturer Model 7 Lighting Minimum permitted light source efficacy 75 Im/W Lowest light source efficacy 75 Im/W OK		е						
Model AERONA3 Commissioning Secondary heating system: N/A Fuel N/A Fuel N/A Efficiency N/A Commissioning S Shot water Cylinder/store - type: Cylinder Capacity 200 litres Declared heat loss 1.65 kWh/day Primary pipework insulated Yes Manufacturer Model Commissioning Waste water heat recovery system 1 - type: N/A Efficiency Manufacturer Model Commissioning S Waste water heat recovery system 1 - type: N/A Efficiency Manufacturer Model Commissioning Manufacturer Model Commissioning Manufacturer Model Commissioning Manufacturer Model Complete Time and temperature zone control by arrangement of plumbing and electrical services Function Ecodesign class Manufacturer Model Minimum permitted light source efficacy 75 lm/W Minimum permitted light source efficacy 75 lm/W OK								
Secondary heating system: N/A Firuel N/A Efficiency N/A Commissioning 5 Hot water Cylinder/store - type: Cylinder Capacity 200 litres Declared heat loss 1.65 kWh/day Primary pipework insulated Yes Manufacturer Model Commissioning Waste water heat recovery system 1 - type: N/A Efficiency Manufacturer Model 6 Controls Main heating 1 - type: Time and temperature zone control by arrangement of plumbing and electrical services Function Ecodesign class Manufacturer Model Water heating - type: Cylinder thermostat and HW separately timed Manufacturer Model 7 Lighting Minimum permitted light source efficacy Minimum permitted light source efficacy 75 lm/W Lowest light source efficacy 76 lm/W Lowest light source efficacy 77 lm/W Lowest light source efficacy 78 lm/W Lowest light source efficacy 78 lm/W				neering (UK) Ltd			
Secondary heating system: N/A Fuel N/A Fuel N/A Efficiency N/A Commissioning 5 Hot water Cylinder/store - type: Cylinder Capacity 200 litres Declared heat loss 1.65 kWh/day Primary pipework insulated Yes Manufacturer Model Commissioning Waste water heat recovery system 1 - type: N/A Efficiency Manufacturer Model 6 Controls Main heating 1 - type: Time and temperature zone control by arrangement of plumbing and electrical services Function Ecodesign class Manufacturer Model Water heating - type: Cylinder thermostat and HW separately timed Manufacturer Model 7 Lighting Minimum permitted light source efficacy Minimum permitted light source efficacy T5 Im/W Lowest light source efficacy T5 Im/W OK			AERONA3					
Fuel N/A Efficiency N/A Commissioning 5 Hot water Cylinder/store - type: Cylinder Capacity 200 litres Declared heat loss 1.65 kWh/day Primary pipework insulated Yes Manufacturer Model Commissioning Waste water heat recovery system 1 - type: N/A Efficiency Manufacturer Model 6 Controls Main heating 1 - type: Time and temperature zone control by arrangement of plumbing and electrical services Function Ecodesign class Manufacturer Model Water heating - type: Cylinder thermostat and HW separately timed Manufacturer Model 7 Lighting Minimum permitted light source efficacy 75 lm/W Lowest light source efficacy 75 lm/W Lowest light source efficacy 75 lm/W OK								
Efficiency Commissioning 5 Hot water Cylinder/store - type: Cylinder Capacity Declared heat loss 1.65 kWh/day Primary pipework insulated Waste water heat recovery system 1 - type: N/A Efficiency Manufacturer Model 6 Controls Main heating 1 - type: Time and temperature zone control by arrangement of plumbing and electrical services Function Ecodesign class Manufacturer Model Water heating - type: Cylinder thermostat and HW separately timed Manufacturer Model 7 Lighting Minimum permitted light source efficacy 75 lm/W Lowest light source efficacy 75 lm/W OK		ting system: N/A	1					
S Hot water Cylinder/Store - type: Cylinder Capacity 200 litres								
5 Hot water Cylinder/store - type: Cylinder Capacity 200 litres Declared heat loss 1.65 kWh/day Primary pipework insulated Yes Manufacturer Model Commissioning Waste water heat recovery system 1 - type: N/A Efficiency Main heating 1 - type: Time and temperature zone control by arrangement of plumbing and electrical services Function Ecodesign class Manufacturer Model Water heating - type: Cylinder thermostat and HW separately timed Manufacturer Model Water heating - type: Cylinder thermostat and HW separately timed Manufacturer Model T Lighting Minimum permitted light source efficacy 75 lm/W Lowest light source efficacy 75 lm/W Lowest light source efficacy 75 lm/W Lowest light source efficacy 75 lm/W			N/A					
Cylinder/store - type: Cylinder Capacity 200 litres Declared heat loss 1.65 kWh/day Primary pipework insulated Yes Manufacturer Model Commissioning Waste water heat recovery system 1 - type: N/A Efficiency Manufacturer Model 6 Controls Main heating 1 - type: Time and temperature zone control by arrangement of plumbing and electrical services Function Ecodesign class Manufacturer Model Water heating - type: Cylinder thermostat and HW separately timed Manufacturer Model 7 Lighting Minimum permitted light source efficacy 75 lm/W Lowest light source efficacy 75 lm/W	Commissioning							
Capacity 200 litres Declared heat loss 1.65 kWh/day Primary pipework insulated Yes Manufacturer Model Commissioning Waste water heat recovery system 1 - type: N/A Efficiency Manufacturer Model 6 Controls Main heating 1 - type: Time and temperature zone control by arrangement of plumbing and electrical services Function Ecodesign class Manufacturer Model Water heating - type: Cylinder thermostat and HW separately timed Manufacturer Model 7 Lighting Minimum permitted light source efficacy Minimum permitted light source efficacy 75 lm/W Lowest light source efficacy 75 lm/W Lowest light source efficacy 75 lm/W OK	5 Hot water							
Capacity 200 litres Declared heat loss 1.65 kWh/day Primary pipework insulated Yes Manufacturer Model Commissioning Waste water heat recovery system 1 - type: N/A Efficiency Manufacturer Model 6 Controls Main heating 1 - type: Time and temperature zone control by arrangement of plumbing and electrical services Function Ecodesign class Manufacturer Model Water heating - type: Cylinder thermostat and HW separately timed Manufacturer Model 7 Lighting Minimum permitted light source efficacy Minimum permitted light source efficacy 75 lm/W Lowest light source efficacy 75 lm/W Lowest light source efficacy 75 lm/W OK	Cylinder/store -	type: Cylinder						
Declared heat loss 1.65 kWh/day Primary pipework insulated Yes Manufacturer Model Commissioning Waste water heat recovery system 1 - type: N/A Efficiency Manufacturer Model 6 Controls Main heating 1 - type: Time and temperature zone control by arrangement of plumbing and electrical services Function Ecodesign class Manufacturer Model Water heating - type: Cylinder thermostat and HW separately timed Manufacturer Model 7 Lighting Minimum permitted light source efficacy Minimum permitted light source efficacy Minimum permitted light source efficacy 75 lm/W Lowest light source efficacy 75 lm/W Lowest light source efficacy 75 lm/W OK		71 7	200 litres					
Primary pipework insulated Yes Manufacturer Model Commissioning Waste water heat recovery system 1 - type: N/A Efficiency Manufacturer Model 6 Controls Main heating 1 - type: Time and temperature zone control by arrangement of plumbing and electrical services Function Ecodesign class Manufacturer Model Water heating - type: Cylinder thermostat and HW separately timed Manufacturer Model 7 Lighting Minimum permitted light source efficacy 75 lm/W Lowest light source efficacy 75 lm/W OK	Declared heat lo	SS	1.65 kWh/c	lav				
Manufacturer Model Commissioning Waste water heat recovery system 1 - type: N/A Efficiency Manufacturer Model 6 Controls Main heating 1 - type: Time and temperature zone control by arrangement of plumbing and electrical services Function Ecodesign class Manufacturer Model Water heating - type: Cylinder thermostat and HW separately timed Manufacturer Model 7 Lighting Minimum permitted light source efficacy T5 Im/W Lowest light source efficacy T5 Im/W OK	Primary pipewor	k insulated						
Model Commissioning Waste water heat recovery system 1 - type: N/A Efficiency Manufacturer Model 6 Controls Main heating 1 - type: Time and temperature zone control by arrangement of plumbing and electrical services Function Ecodesign class Manufacturer Model Water heating - type: Cylinder thermostat and HW separately timed Manufacturer Model 7 Lighting Minimum permitted light source efficacy Minimum permitted light source efficacy Minimum permitted light source efficacy 75 Im/W Lowest light source efficacy 75 Im/W OK	Manufacturer							
Waste water heat recovery system 1 - type: N/A Efficiency Manufacturer Model 6 Controls Main heating 1 - type: Time and temperature zone control by arrangement of plumbing and electrical services Function Ecodesign class Manufacturer Model Water heating - type: Cylinder thermostat and HW separately timed Manufacturer Model 7 Lighting Minimum permitted light source efficacy Minimum permitted light source efficacy To Im/W To	Model							
Waste water heat recovery system 1 - type: N/A Efficiency Manufacturer Model 6 Controls Main heating 1 - type: Time and temperature zone control by arrangement of plumbing and electrical services Function Ecodesign class Manufacturer Model Water heating - type: Cylinder thermostat and HW separately timed Manufacturer Model 7 Lighting Minimum permitted light source efficacy Minimum permitted light source efficacy To Im/W To	Commissioning							
Manufacturer Model 6 Controls Main heating 1 - type: Time and temperature zone control by arrangement of plumbing and electrical services Function Ecodesign class Manufacturer Model Water heating - type: Cylinder thermostat and HW separately timed Manufacturer Model 7 Lighting Minimum permitted light source efficacy 75 lm/W Lowest light source efficacy 75 lm/W OK	Waste water he	at recovery system 1 -	type: N/A					
Model 6 Controls Main heating 1 - type: Time and temperature zone control by arrangement of plumbing and electrical services Function Ecodesign class Manufacturer Model Water heating - type: Cylinder thermostat and HW separately timed Manufacturer Model 7 Lighting Minimum permitted light source efficacy 75 lm/W Lowest light source efficacy 75 lm/W OK								
Main heating 1 - type: Time and temperature zone control by arrangement of plumbing and electrical services Function Ecodesign class Manufacturer Model Water heating - type: Cylinder thermostat and HW separately timed Manufacturer Model 7 Lighting Minimum permitted light source efficacy 75 lm/W Lowest light source efficacy 75 lm/W OK	Manufacturer							
Main heating 1 - type: Time and temperature zone control by arrangement of plumbing and electrical services Function Ecodesign class Manufacturer Model Water heating - type: Cylinder thermostat and HW separately timed Manufacturer Model 7 Lighting Minimum permitted light source efficacy 75 lm/W Lowest light source efficacy 75 lm/W OK	Model							
Main heating 1 - type: Time and temperature zone control by arrangement of plumbing and electrical services Function Ecodesign class Manufacturer Model Water heating - type: Cylinder thermostat and HW separately timed Manufacturer Model 7 Lighting Minimum permitted light source efficacy 75 lm/W Lowest light source efficacy 75 lm/W OK	6 Controls							
Function Ecodesign class Manufacturer Model Water heating - type: Cylinder thermostat and HW separately timed Manufacturer Model 7 Lighting Minimum permitted light source efficacy To Im/W Lowest light source efficacy To Im/W OK		- type: Time and tompore	ature zono o	ontrol by	arrangement of n	lumbing	and electrical	services
Ecodesign class Manufacturer Model Water heating - type: Cylinder thermostat and HW separately timed Manufacturer Model 7 Lighting Minimum permitted light source efficacy To Im/W Lowest light source efficacy To Im/W OK		- type. Time and tempera	ZUITE ZUITE C	orition by	anangement of p	rambing	and electrical	361 VIC63
Manufacturer Model Water heating - type: Cylinder thermostat and HW separately timed Manufacturer Model 7 Lighting Minimum permitted light source efficacy 75 lm/W Lowest light source efficacy 75 lm/W OK								
Model Water heating - type: Cylinder thermostat and HW separately timed Manufacturer Model 7 Lighting Minimum permitted light source efficacy 75 lm/W Lowest light source efficacy 75 lm/W OK		·						
Water heating - type: Cylinder thermostat and HW separately timed Manufacturer Model 7 Lighting Minimum permitted light source efficacy 75 lm/W Lowest light source efficacy 75 lm/W OK								
Manufacturer Model 7 Lighting Minimum permitted light source efficacy 75 lm/W Lowest light source efficacy 75 lm/W OK		type: Cylinder thermosts	at and HW s	enarately	timed.			
Model 7 Lighting Minimum permitted light source efficacy 75 lm/W Lowest light source efficacy 75 lm/W OK								
7 Lighting Minimum permitted light source efficacy 75 lm/W Lowest light source efficacy 75 lm/W OK								
Minimum permitted light source efficacy 75 lm/W Lowest light source efficacy 75 lm/W OK	IVIOUEI							
Lowest light source efficacy 75 lm/W OK	7 Lighting							
External lights control N/A								ОК
	External lights co	ontrol	N/A					

8 Mechanical ventilation					
System type: N/A					
Maximum permitted specific fan power	N/A				
Specific fan power	N/A		N/A		
Minimum permitted heat recovery	N/A		14/74		
efficiency	74/71				
Heat recovery efficiency	N/A		N/A		
Manufacturer/Model	14/71		1471		
Commissioning					
9 Local generation					
N/A					
10 Heat networks					
N/A					
11 Supporting documentary evidence					
Documentary evidence identified in 11.1					
calculations undertaken, manufacturer d		tests performed as reflected in this			
"As built" BREL Compliance Report are					
11.1 SAP Conventions, Appendix 1 (doc	cumentary evidence)	schedules the minimum			
documentary evidence required.					
11.2 Indicative photographic evidence o					
Document L, Volume 1 – Appendix					
		nanship is of sufficient quality to support			
the calculated values claimed in 2a	the calculated values claimed in 2a to 2d.				
12 Declarations					
a. Assessor Declaration					
This declaration by the assessor is co	onfirmation that the co	ontents of this BREL Compliance Report			
		nd construction information submitted for			
		nt, and that the supporting documentary			
evidence (identified in 11.1 and 11.2)					
amended) has been reviewed in the o					
	reales of propaining an	le Divide Compilation Reports			
Signed:		Assessor ID:			
Olginou.		7.6000001 12.			
Name:		Date:			
ramo.					
b. Client Declaration					
This declaration by the client is confirmation that the dwelling has been constructed and completed					
according to the specifications set out in this BREL Compliance Report, and that photographic					
	evidence of key stages, as described in 11.2, has been provided to the Assessor for this dwelling.				
Straction of Roy Stages, as described	11.2, Hao 500H pre	Traca to the rescoon for the awelling.	1		
Signed:	Organisation:				
3.g.13d.		- Organication.			

Date:

Name:

Approved Document L1 2021 Edition, England assessed by Array SAP 10 program, Array

Date: Sat 16 Mar 2024 13:25:36

Project Information			
Assessed By	Giovanni Maurizi	Building Type	Flat, Semi-detached
OCDEA Registration	EES/022694	Assessment Date	2024-03-16

Dwelling Details			
Assessment Type	As built	Total Floor Area	50 m ²
Site Reference	Flat 23	Plot Reference	Flat 23 Baseline
Address			•

Client Details	
Name	Abbas Datoo
Company	n/a
Address	1a , Croydon, CR2 6EA

This report covers items included within the SAP calculations. It is not a complete report of regulations compliance.

1a Target emission rate and dwelling emission rate				
Fuel for main heating system	Electricity			
Target carbon dioxide emission rate	16.86 kgCO ₂ /m ²			
Dwelling carbon dioxide emission rate	7.57 kgCO ₂ /m ²	OK		
1b Target primary energy rate and dwelling primary energy	ay			
Target primary energy	$90.36 \text{ kWh}_{PE}/m^2$			
Dwelling primary energy	79.1 kWh _{PE} /m ²	OK		
1c Target fabric energy efficiency and dwelling fabric energy efficiency				
Target fabric energy efficiency	41.6 kWh/m ²			
Dwelling fabric energy efficiency	78.4 kWh/m ²	FAIL		

2a Fabric U-values				
Element	Maximum permitted average U-Value [W/m²K]	Dwelling average U-Value [W/m²K]	Element with highest individual U-Value	
External walls	0.26	0.25	Walls (1) (0.26)	OK
Party walls	0.2	0	Party Wall (1) (0)	N/A
Curtain walls	1.6	0	N/A	N/A
Floors	0.18	N/A	N/A	N/A
Roofs	0.16	0.16	Roof (1) (0.16)	OK
Windows, doors,	1.6	1.6	West Windows/Door (1.6)	OK
and roof windows				
Rooflights	2.2	N/A	N/A	N/A

2b Envelope elements (better than typically expected values are flagged with a subsequent (!))				
Name	Net area [m ²]	U-Value [W/m ² K]		
Exposed wall: Walls (1)	31	0.26		
Sheltered wall: Walls (2)	10.11	0.22		
Party wall: Party Wall (1)	61.05	0 (!)		
Exposed roof: Roof (1)	50	0.16		

2c Openings (better than typically expected values are flagged with a subsequent (!))				
Name	Area [m ²]	Orientation	Frame factor	U-Value [W/m ² K]
West Windows/Door, Glazinf	23	East	0.7	1.6
Windows/Door				

2d Thermal bridging (better than typically expected values are flagged with a subsequent (!)) Building part 1 - Main Dwelling: SAP default y-value (0.2 W/m²K) used for thermal bridging

3 Air permeability (better than typically expected values are flagged with a subsequent (!))				
Maximum permitted air permeability at 50Pa	8 m³/hm²			
Dwelling air permeability at 50Pa 8 m³/hm², Measured value OK				
Air permeability test certificate reference				

4 Space heating	
Main heating system 1: Heat	pump with radiators or underfloor heating - Electricity
Efficiency	267.0%
Emitter type	Radiators
Flow temperature	45°C
System type	Heat Pump
Manufacturer	Grant Engineering (UK) Ltd
Model	AERONA3
Commissioning	
Secondary heating system:	N/A
Fuel	N/A
Efficiency	N/A
Commissioning	
5 Hot water	
Cylinder/store - type: Cylinde	
Capacity	200 litres
Declared heat loss	1.65 kWh/day

5 Hot water			
Cylinder/store - type: Cylinder	Cylinder/store - type: Cylinder		
Capacity	200 litres		
Declared heat loss	1.65 kWh/day		
Primary pipework insulated	Yes		
Manufacturer			
Model			
Commissioning			
Waste water heat recovery system 1 - type: N/A			
Efficiency			
Manufacturer			
Model			

6 Controls				
Main heating 1 - type: Time and tempera	Main heating 1 - type: Time and temperature zone control by arrangement of plumbing and electrical services			
Function				
Ecodesign class				
Manufacturer				
Model				
Water heating - type: Cylinder thermostat and HW separately timed				
Manufacturer				
Model				

7 Lighting			
Minimum permitted light source efficacy	75 lm/W		
Lowest light source efficacy	75 lm/W	OK	
External lights control	N/A		

8 Mechanical ventilation			
System type: N/A			
Maximum permitted specific fan power N/A			
Specific fan power	N/A N/A		
Minimum permitted heat recovery	N/A		
efficiency			
Heat recovery efficiency	N/A	N/A	
Manufacturer/Model			
Commissioning			

9 Local generation N/A

10 Heat networks N/A

11 Supporting documentary evidence Documentary evidence identified in 11.1 and 11.2 is needed to confirm the data values used for any calculations undertaken, manufacturer declarations made, and tests performed as reflected in this "As built" BREL Compliance Report are correct. 11.1 SAP Conventions, Appendix 1 (documentary evidence) schedules the minimum

documentary evidence required. 11.2 Indicative photographic evidence of key stages during construction (guidance within Approved

Document L, Volume 1 – Appendix B) that confirms the products identified in this BREL Compliance Report are used in this dwelling, and workmanship is of sufficient quality to support

the calculated values claimed in 2a to 2d.				
12 Declarations				
a. Assessor Declaration				
This declaration by the assessor is confirmation that the contents of this BREL Compliance Report are a true and accurate reflection based upon the design and construction information submitted for this dwelling for the purpose of carrying out the assessment, and that the supporting documentary evidence (identified in 11.1 and 11.2) pursuant to Part L of the Building Regulations 2010 (as amended) has been reviewed in the course of preparing this BREL Compliance Report.				
Signed: Assessor ID:				
Name:	Date:			
b. Client Declaration				
This declaration by the client is confirmation that the dwelling has been constructed and completed according to the specifications set out in this BREL Compliance Report, and that photographic evidence of key stages, as described in 11.2, has been provided to the Assessor for this dwelling.				
Signed:	Organisation:			
Name:	Date:			

Approved Document L1 2021 Edition, England assessed by Array SAP 10 program, Array

Date: Sat 16 Mar 2024 13:25:36

Project Information				
Assessed By	Giovanni Maurizi	Building Type	Flat, Semi-detached	
OCDEA Registration	EES/022694	Assessment Date	2024-03-16	

Dwelling Details				
Assessment Type	As built	Total Floor Area	50 m ²	
Site Reference	Flat 23	Plot Reference	Flat 23 Be Green	
Address		•		

Client Details	
Name	Abbas Datoo
Company	n/a
Address	1a , Croydon, CR2 6EA

1a Target emission rate and dwelling emission rate				
Fuel for main heating system	Electricity			
Target carbon dioxide emission rate	16.1 kgCO ₂ /m ²			
Dwelling carbon dioxide emission rate	3.29 kgCO ₂ /m ²	OK		
1b Target primary energy rate and dwelling primary energy				
Target primary energy	86.3 kWh _{PE} /m ²			
Dwelling primary energy	33.49 kWh _{PE} /m ²	OK		
1c Target fabric energy efficiency and dwelling fabric energy efficiency				
Target fabric energy efficiency	38.2 kWh/m ²			
Dwelling fabric energy efficiency	37.5 kWh/m ²	OK		

2a Fabric U-values					
Element	Maximum permitted average U-Value [W/m²K]	Dwelling average U-Value [W/m²K]	Element with highest individual U-Value		
External walls	0.26	0.12	Walls (1) (0.12)	OK	
Party walls	0.2	0	Party Wall (1) (0)	N/A	
Curtain walls	1.6	0	N/A	N/A	
Floors	0.18	N/A	N/A	N/A	
Roofs	0.16	0.12	Roof (1) (0.12)	OK	
Windows, doors,	1.6	0.9	West Windows/Door (0.9)	OK	
and roof windows					
Rooflights	2.2	N/A	N/A	N/A	

2b Envelope elements (better than typically expected values are flagged with a subsequent (!))			
Name	Net area [m ²]	U-Value [W/m ² K]	
Exposed wall: Walls (1)	31	0.12 (!)	
Sheltered wall: Walls (2)	10.11	0.11 (!)	
Party wall: Party Wall (1)	61.05	0 (!)	
Exposed roof: Roof (1)	50	0.12	

2c Openings (better than typically expected values are flagged with a subsequent (!))						
Name Area [m²] Orientation Frame factor U-Value [W/m²K						
West Windows/Door, Glazinf	23	East	0.7	0.9 (!)		
Windows/Door						

2d Thermal bridging (better than typically expected values are flagged with a subsequent (!))				
Building part 1 - Main Dwelling: Thermal bridging calculated from linear thermal transmittances for each junction				
Main element	ain element Junction detail Source Psi value Drawing / [W/mK]			
External wall	E1: Steel lintel with perforated steel base plate	Government-approved scheme	0.5	
External wall	E3: Sill	Government-approved scheme	0.04	
External wall	E4: Jamb	Government-approved scheme	0.05	
External wall	E7: Party floor between dwellings (in blocks of flats)	Government-approved scheme	0.07	

Main element	Junction detail	Source	Psi value [W/mK]	Drawing / reference
External wall	E16: Corner (normal)	Government-approved scheme	0.09	
External wall	E18: Party wall between dwellings	Government-approved scheme	0.06	

3 Air permeability (better than typically expected values are flagged with a subsequent (!))			
Maximum permitted air permeability at 50Pa	8 m ³ /hm ²		
Dwelling air permeability at 50Pa	4 m ³ /hm ² , Measured value	OK	
Air permeability test certificate reference			

4 Space heating		
Main heating system 1: Heat pump with radiators or underfloor heating - Electricity		
Efficiency	264.1%	
Emitter type	Radiators	
Flow temperature	45°C	
System type	Heat Pump	
Manufacturer	Grant Engineering (UK) Ltd	
Model	AERONA3	
Commissioning		
Secondary heating system: N/A		
Fuel	N/A	
Efficiency	N/A	
Commissioning		

5 Hot water	
Cylinder/store - type: Cylinder	
Capacity	200 litres
Declared heat loss	1 kWh/day
Primary pipework insulated	Yes
Manufacturer	
Model	
Commissioning	
Waste water heat recovery system 1 -	type: N/A
Efficiency	
Manufacturer	
Model	

6 Controls		
Main heating 1 - type: Time and temperature zone control by arrangement of plumbing and electrical services		
Function		
Ecodesign class		
Manufacturer		
Model		
Water heating - type: Cylinder thermostat and HW separately timed		
Manufacturer		
Model		

7 Lighting		
Minimum permitted light source efficacy	75 lm/W	
Lowest light source efficacy	75 lm/W	OK
External lights control	N/A	

8 Mechanical ventilation		
System type: N/A		
Maximum permitted specific fan power	N/A	
Specific fan power	N/A	N/A
Minimum permitted heat recovery	N/A	
efficiency		
Heat recovery efficiency	N/A	N/A
Manufacturer/Model		
Commissioning		

9 Local generation		
Technology type: Photovoltaic system		
Peak power	0.75 kWp	
Orientation	South	
Pitch	30°	
Overshading	None or very little	
Manufacturer		
MCS certificate		
10 Heat networks		
N/A		,
11 Supporting documentary evidence		
Documentary evidence identified in 11.1	and 11.2 is needed to confirm the data values used for any	
calculations undertaken, manufacturer de	eclarations made, and tests performed as reflected in this	
"As built" BREL Compliance Report are	correct.	
	umentary evidence) schedules the minimum	
documentary evidence required.	,	
1	key stages during construction (guidance within Approved	
	B) that confirms the products identified in this BREL	
	dwelling, and workmanship is of sufficient quality to support	
the calculated values claimed in 2a		
i i i caiculateu values cialificu ili za	10 Zu.	
12 Declarations		
a. Assessor Declaration		
a. Assessor Declaration This declaration by the assessor is co	nfirmation that the contents of this BREL Compliance Report	
a. Assessor Declaration This declaration by the assessor is co	nfirmation that the contents of this BREL Compliance Report ed upon the design and construction information submitted for	
a. Assessor Declaration This declaration by the assessor is coare a true and accurate reflection bas	·	
a. Assessor Declaration This declaration by the assessor is coare a true and accurate reflection bas this dwelling for the purpose of carrying	ed upon the design and construction information submitted for	
a. Assessor Declaration This declaration by the assessor is coare a true and accurate reflection bas this dwelling for the purpose of carrying evidence (identified in 11.1 and 11.2)	ed upon the design and construction information submitted for ng out the assessment, and that the supporting documentary pursuant to Part L of the Building Regulations 2010 (as	
a. Assessor Declaration This declaration by the assessor is coare a true and accurate reflection bas this dwelling for the purpose of carrying evidence (identified in 11.1 and 11.2)	ed upon the design and construction information submitted for gout the assessment, and that the supporting documentary	
a. Assessor Declaration This declaration by the assessor is coare a true and accurate reflection bas this dwelling for the purpose of carrying evidence (identified in 11.1 and 11.2)	ed upon the design and construction information submitted for ng out the assessment, and that the supporting documentary pursuant to Part L of the Building Regulations 2010 (as	
a. Assessor Declaration This declaration by the assessor is coare a true and accurate reflection bas this dwelling for the purpose of carrying evidence (identified in 11.1 and 11.2) amended) has been reviewed in the co	ed upon the design and construction information submitted for ng out the assessment, and that the supporting documentary pursuant to Part L of the Building Regulations 2010 (as	
a. Assessor Declaration This declaration by the assessor is coare a true and accurate reflection bas this dwelling for the purpose of carrying evidence (identified in 11.1 and 11.2)	ed upon the design and construction information submitted for agout the assessment, and that the supporting documentary pursuant to Part L of the Building Regulations 2010 (as ourse of preparing this BREL Compliance Report.	
a. Assessor Declaration This declaration by the assessor is coare a true and accurate reflection bas this dwelling for the purpose of carrying evidence (identified in 11.1 and 11.2) amended) has been reviewed in the co	ed upon the design and construction information submitted for agout the assessment, and that the supporting documentary pursuant to Part L of the Building Regulations 2010 (as ourse of preparing this BREL Compliance Report.	
a. Assessor Declaration This declaration by the assessor is coare a true and accurate reflection bas this dwelling for the purpose of carrying evidence (identified in 11.1 and 11.2) amended) has been reviewed in the co	ed upon the design and construction information submitted for ag out the assessment, and that the supporting documentary pursuant to Part L of the Building Regulations 2010 (as ourse of preparing this BREL Compliance Report. Assessor ID:	
a. Assessor Declaration This declaration by the assessor is coare a true and accurate reflection bas this dwelling for the purpose of carrying evidence (identified in 11.1 and 11.2) amended) has been reviewed in the co	ed upon the design and construction information submitted for agout the assessment, and that the supporting documentary pursuant to Part L of the Building Regulations 2010 (as ourse of preparing this BREL Compliance Report.	
a. Assessor Declaration This declaration by the assessor is coare a true and accurate reflection bas this dwelling for the purpose of carrying evidence (identified in 11.1 and 11.2) amended) has been reviewed in the co	ed upon the design and construction information submitted for ag out the assessment, and that the supporting documentary pursuant to Part L of the Building Regulations 2010 (as ourse of preparing this BREL Compliance Report. Assessor ID:	
a. Assessor Declaration This declaration by the assessor is coare a true and accurate reflection bas this dwelling for the purpose of carrying evidence (identified in 11.1 and 11.2) amended) has been reviewed in the co	ed upon the design and construction information submitted for ag out the assessment, and that the supporting documentary pursuant to Part L of the Building Regulations 2010 (as ourse of preparing this BREL Compliance Report. Assessor ID: Date:	
a. Assessor Declaration This declaration by the assessor is coare a true and accurate reflection bas this dwelling for the purpose of carrying evidence (identified in 11.1 and 11.2) amended) has been reviewed in the co	ed upon the design and construction information submitted for ag out the assessment, and that the supporting documentary pursuant to Part L of the Building Regulations 2010 (as ourse of preparing this BREL Compliance Report. Assessor ID: Date:	
a. Assessor Declaration This declaration by the assessor is considered as true and accurate reflection based this dwelling for the purpose of carrying evidence (identified in 11.1 and 11.2) amended) has been reviewed in the considered assessment of the considered according to the specifications.	ed upon the design and construction information submitted for ag out the assessment, and that the supporting documentary pursuant to Part L of the Building Regulations 2010 (as ourse of preparing this BREL Compliance Report. Assessor ID: Date: mation that the dwelling has been constructed and completed in this BREL Compliance Report, and that photographic	
a. Assessor Declaration This declaration by the assessor is considered as true and accurate reflection based this dwelling for the purpose of carrying evidence (identified in 11.1 and 11.2) amended) has been reviewed in the considered assessment of the considered according to the specifications.	ed upon the design and construction information submitted for ag out the assessment, and that the supporting documentary pursuant to Part L of the Building Regulations 2010 (as ourse of preparing this BREL Compliance Report. Assessor ID: Date:	
a. Assessor Declaration This declaration by the assessor is considered as true and accurate reflection based this dwelling for the purpose of carrying evidence (identified in 11.1 and 11.2) amended) has been reviewed in the considered assessment of the considered according to the specifications.	ed upon the design and construction information submitted for ag out the assessment, and that the supporting documentary pursuant to Part L of the Building Regulations 2010 (as ourse of preparing this BREL Compliance Report. Assessor ID: Date: mation that the dwelling has been constructed and completed in this BREL Compliance Report, and that photographic	
a. Assessor Declaration This declaration by the assessor is considered as true and accurate reflection based this dwelling for the purpose of carrying evidence (identified in 11.1 and 11.2) amended) has been reviewed in the considered assessment of the considered according to the specifications.	ed upon the design and construction information submitted for ag out the assessment, and that the supporting documentary pursuant to Part L of the Building Regulations 2010 (as ourse of preparing this BREL Compliance Report. Assessor ID: Date: mation that the dwelling has been constructed and completed in this BREL Compliance Report, and that photographic	

Date:

Name:

Approved Document L1 2021 Edition, England assessed by Array SAP 10 program, Array

Date: Sat 16 Mar 2024 13:25:36

Project Information			
Assessed By	Giovanni Maurizi	Building Type	Flat, Semi-detached
OCDEA Registration	EES/022694	Assessment Date	2024-03-16

Dwelling Details			
Assessment Type	As built	Total Floor Area	50 m ²
Site Reference	Flat 23	Plot Reference	Flat 23 Be Lean
Address			

Client Details	
Name	Abbas Datoo
Company	n/a
Address	1a , Croydon, CR2 6EA

1a Target emission rate and dwelling emission i	rate	
Fuel for main heating system	Electricity	
Target carbon dioxide emission rate	16.15 kgCO ₂ /m ²	
Dwelling carbon dioxide emission rate	5.0 kgCO ₂ /m ²	OK
1b Target primary energy rate and dwelling prim	nary energy	
Target primary energy	86.57 kWh _{PE} /m ²	
Dwelling primary energy	52.82 kWh _{PE} /m ²	OK
1c Target fabric energy efficiency and dwelling	fabric energy efficiency	
Target fabric energy efficiency	38.4 kWh/m ²	
Dwelling fabric energy efficiency	37.7 kWh/m ²	OK

2a Fabric U-values				
Element	Maximum permitted average U-Value [W/m²K]	Dwelling average U-Value [W/m²K]	Element with highest individual U-Value	
External walls	0.26	0.12	Walls (1) (0.12)	OK
Party walls	0.2	0	Party Wall (1) (0)	N/A
Curtain walls	1.6	0	N/A	N/A
Floors	0.18	N/A	N/A	N/A
Roofs	0.16	0.12	Roof (1) (0.12)	OK
Windows, doors,	1.6	0.9	West Windows/Door (0.9)	OK
and roof windows				
Rooflights	2.2	N/A	N/A	N/A

2b Envelope elements (better than typically expected values are flagged with a subsequent (!))			
Name	Net area [m ²]	U-Value [W/m ² K]	
Exposed wall: Walls (1)	31	0.12 (!)	
Sheltered wall: Walls (2)	10.11	0.11 (!)	
Party wall: Party Wall (1)	61.05	0 (!)	
Exposed roof: Roof (1)	50	0.12	

2c Openings (better than typically expected values are flagged with a subsequent (!))				
Name	Area [m ²]	Orientation	Frame factor	U-Value [W/m ² K]
West Windows/Door, Glazinf	23	East	0.7	0.9 (!)
Windows/Door				

	dging (better than typically expect			
Building part 1 - Main Dwelling: Thermal bridging calculated from linear thermal transmittances for each junction				
Main element	element Junction detail Source Psi value [W/mK] Drawing			
External wall	E1: Steel lintel with perforated steel base plate	Government-approved scheme	0.5	
External wall	E3: Sill	Government-approved scheme	0.04	
External wall	E4: Jamb	Government-approved scheme	0.05	
External wall	E7: Party floor between dwellings (in blocks of flats)	Government-approved scheme	0.07	

Main element	Junction detail	Source	Psi value [W/mK]	Drawing / reference
External wall	E16: Corner (normal)	Government-approved scheme	0.09	
External wall	E18: Party wall between dwellings	Government-approved scheme	0.06	

3 Air permeability (better than typically expected values are flagged with a subsequent (!))			
Maximum permitted air permeability at 50Pa 8 m³/hm²			
Dwelling air permeability at 50Pa	4 m ³ /hm ² , Measured value	OK	
Air permeability test certificate reference			

4 Space heating			
Main heating system 1: Heat pump wit	h radiators or underfloor heating - Electricity		
Efficiency	264.1%		
Emitter type	Radiators		
Flow temperature	45°C		
System type	Heat Pump		
Manufacturer	Grant Engineering (UK) Ltd		
Model	AERONA3		
Commissioning			
Secondary heating system: N/A	Secondary heating system: N/A		
Fuel	N/A		
Efficiency	N/A		
Commissioning			

5 Hot water		
Cylinder/store - type: Cylinder		
Capacity	200 litres	
Declared heat loss	1 kWh/day	
Primary pipework insulated	Yes	
Manufacturer		
Model		
Commissioning		
Waste water heat recovery system 1 - type: N/A		
Efficiency		
Manufacturer		
Model		

6 Controls			
Main heating 1 - type: Time and tempera	Main heating 1 - type: Time and temperature zone control by arrangement of plumbing and electrical services		
Function			
Ecodesign class			
Manufacturer			
Model			
Water heating - type: Cylinder thermostat and HW separately timed			
Manufacturer			
Model			

7 Lighting		
Minimum permitted light source efficacy	75 lm/W	
Lowest light source efficacy	75 lm/W	OK
External lights control	N/A	

8 Mechanical ventilation		
System type: N/A		
Maximum permitted specific fan power	N/A	
Specific fan power	N/A	N/A
Minimum permitted heat recovery	N/A	
efficiency		
Heat recovery efficiency	N/A	N/A
Manufacturer/Model		
Commissioning		

9 Local generation N/A

10 Heat networks N/A

11 Supporting documentary evidence Documentary evidence identified in 11.1 and 11.2 is needed to confirm the data values used for any calculations undertaken, manufacturer declarations made, and tests performed as reflected in this "As built" BREL Compliance Report are correct. 11.1 SAP Conventions, Appendix 1 (documentary evidence) schedules the minimum

documentary evidence required. 11.2 Indicative photographic evidence of key stages during construction (guidance within Approved

Document L, Volume 1 – Appendix B) that confirms the products identified in this BREL Compliance Report are used in this dwelling, and workmanship is of sufficient quality to support

the calculated values claimed in 2a to 2d.			
12 Declarations			
a. Assessor Declaration			
This declaration by the assessor is confirmation that the contents of this BREL Compliance Report are a true and accurate reflection based upon the design and construction information submitted for this dwelling for the purpose of carrying out the assessment, and that the supporting documentary evidence (identified in 11.1 and 11.2) pursuant to Part L of the Building Regulations 2010 (as amended) has been reviewed in the course of preparing this BREL Compliance Report.			
Signed:	Assessor ID:		
Name:	Date:		
b. Client Declaration			
This declaration by the client is confirmation that the dwelli according to the specifications set out in this BREL Compli evidence of key stages, as described in 11.2, has been pro	ance Report, and that photographic		
Signed:	Organisation:		
Name:	Date:		

Approved Document L1 2021 Edition, England assessed by Array SAP 10 program, Array

Date: Sat 16 Mar 2024 13:25:37

Project Information			
Assessed By	Giovanni Maurizi	Building Type	Flat, Semi-detached
OCDEA Registration	EES/022694	Assessment Date	2024-03-16

Dwelling Details			
Assessment Type	As built	Total Floor Area	81 m ²
Site Reference	Flat 24	Plot Reference	Flat 24 Baseline
Address			

Client Details	
Name	Abbas Datoo
Company	n/a
Address	1a , Croydon, CR2 6EA

This report covers items included within the SAP calculations. It is not a complete report of regulations compliance.

1a Target emission rate and dwelling emission r	ate	
Fuel for main heating system	Electricity	
Target carbon dioxide emission rate	13.76 kgCO ₂ /m ²	
Dwelling carbon dioxide emission rate	6.42 kgCO ₂ /m ²	OK
1b Target primary energy rate and dwelling primary energy		
Target primary energy	73.23 kWh _{PE} /m ²	
Dwelling primary energy	66.71 kWh _{PE} /m ²	OK
1c Target fabric energy efficiency and dwelling fabric energy efficiency		
Target fabric energy efficiency	39.1 kWh/m²	
Dwelling fabric energy efficiency	71.1 kWh/m ²	FAIL

2a Fabric U-values	•			
Element	Maximum permitted average U-Value [W/m²K]	Dwelling average U-Value [W/m²K]	Element with highest individual U-Value	
External walls	0.26	0.26	Walls (1) (0.26)	OK
Party walls	0.2	0	Party Wall (1) (0)	N/A
Curtain walls	1.6	0	N/A	N/A
Floors	0.18	N/A	N/A	N/A
Roofs	0.16	0.16	Roof (1) (0.16)	ОК
Windows, doors,	1.6	1.6	West Windows/Door (1.6)	OK
and roof windows				
Rooflights	2.2	N/A	N/A	N/A

2b Envelope elements (better than typically expected values are flagged with a subsequent (!))			
Name	Net area [m ²]	U-Value [W/m ² K]	
Exposed wall: Walls (1)	33.76	0.26	
Sheltered wall: Walls (2)	3.9	0.22	
Party wall: Party Wall (1)	53.34	0 (!)	
Exposed roof: Roof (1)	81	0.16	

2c Openings (better than typically expected values are flagged with a subsequent (!))				
Name	Area [m ²]	Orientation	Frame factor	U-Value [W/m ² K]
West Windows/Door, Glazinf	35	West	0.7	1.6
Windows/Door				

2d Thermal bridging (better than typically expected values are flagged with a subsequent (!)) Building part 1 - Main Dwelling: SAP default y-value (0.2 W/m²K) used for thermal bridging

3 Air permeability (better than typically expected values are flagged with a subsequent (!))		
Maximum permitted air permeability at 50Pa	8 m ³ /hm ²	
Dwelling air permeability at 50Pa	8 m ³ /hm ² , Measured value	OK
Air permeability test certificate reference		·

4 Space heating	
Main heating system 1: Heat pump	p with radiators or underfloor heating - Electricity
Efficiency	258.9%
Emitter type	Radiators
Flow temperature	45°C
System type	Heat Pump
Manufacturer	Grant Engineering (UK) Ltd
Model	AERONA3
Commissioning	
Secondary heating system: N/A	
Fuel	N/A
Efficiency	N/A
Commissioning	
5 Hot water	
Cylinder/store - type: Cylinder	
Capacity	200 litres
Declared heat loss	1.65 kWh/day
Primary pipework insulated	Yes

5 Hot water		
Cylinder/store - type: Cylinder		
Capacity	200 litres	
Declared heat loss	1.65 kWh/day	
Primary pipework insulated	Yes	
Manufacturer		
Model		
Commissioning		
Waste water heat recovery system 1 -	type: N/A	
Efficiency		
Manufacturer		
Model		

6 Controls		
Main heating 1 - type: Time and temperature zone control by arrangement of plumbing and electrical services		
Function		
Ecodesign class		
Manufacturer		
Model		
Water heating - type: Cylinder thermosta	at and HW separately timed	
Manufacturer		
Model		

7 Lighting		
Minimum permitted light source efficacy	75 lm/W	
Lowest light source efficacy	75 lm/W	OK
External lights control	N/A	

8 Mechanical ventilation		
System type: N/A		
Maximum permitted specific fan power	N/A	
Specific fan power	N/A	N/A
Minimum permitted heat recovery	N/A	
efficiency		
Heat recovery efficiency	N/A	N/A
Manufacturer/Model		
Commissioning		

9 Local generation N/A

10 Heat networks N/A

Documentary evidence identified in 11.1 and 11.2 is needed to confirm the data values used for any calculations undertaken, manufacturer declarations made, and tests performed as reflected in this "As built" BREL Compliance Report are correct. 11.1 SAP Conventions, Appendix 1 (documentary evidence) schedules the minimum documentary evidence required.

11.2 Indicative photographic evidence of key stages during construction (guidance within Approved Document L, Volume 1 – Appendix B) that confirms the products identified in this BREL Compliance Report are used in this dwelling, and workmanship is of sufficient quality to support the calculated values claimed in 2a to 2d.

12 Declarations		
a. Assessor Declaration		
This declaration by the assessor is confirmation that the contents of this BREL Compliance Report are a true and accurate reflection based upon the design and construction information submitted for this dwelling for the purpose of carrying out the assessment, and that the supporting documentary evidence (identified in 11.1 and 11.2) pursuant to Part L of the Building Regulations 2010 (as amended) has been reviewed in the course of preparing this BREL Compliance Report.		
Signed:	Assessor ID:	
Name:	Date:	
b. Client Declaration		
This declaration by the client is confirmation that the dwelling has been constructed and completed according to the specifications set out in this BREL Compliance Report, and that photographic evidence of key stages, as described in 11.2, has been provided to the Assessor for this dwelling.		
Signed:	Organisation:	
Name:	Date:	

Approved Document L1 2021 Edition, England assessed by Array SAP 10 program, Array

Date: Sat 16 Mar 2024 13:25:36

Project Information			
Assessed By	Giovanni Maurizi	Building Type	Flat, Semi-detached
OCDEA Registration	EES/022694	Assessment Date	2024-03-16

Dwelling Details			
Assessment Type	As built	Total Floor Area	81 m ²
Site Reference	Flat 24	Plot Reference	Flat 24 Be Green
Address			

Client Details	
Name	Abbas Datoo
Company	n/a
Address	1a , Croydon, CR2 6EA

1a Target emission rate and dwelling emission	rate			
Fuel for main heating system	Electricity			
Target carbon dioxide emission rate	13.3 kgCO ₂ /m ²			
Dwelling carbon dioxide emission rate	3.2 kgCO ₂ /m ²	OK		
1b Target primary energy rate and dwelling pri	mary energy	,		
Target primary energy	70.76 kWh _{PE} /m ²			
Dwelling primary energy	32.95 kWh _{PE} /m ²	ОК		
1c Target fabric energy efficiency and dwelling fabric energy efficiency				
Target fabric energy efficiency	37.1 kWh/m ²			
Dwelling fabric energy efficiency	36.6 kWh/m ²	ОК		

2a Fabric U-values	•			
Element	Maximum permitted average U-Value [W/m²K]	Dwelling average U-Value [W/m²K]	Element with highest individual U-Value	
External walls	0.26	0.12	Walls (1) (0.12)	OK
Party walls	0.2	0	Party Wall (1) (0)	N/A
Curtain walls	1.6	0	N/A	N/A
Floors	0.18	N/A	N/A	N/A
Roofs	0.16	0.12	Roof (1) (0.12)	OK
Windows, doors,	1.6	0.9	West Windows/Door (0.9)	OK
and roof windows				
Rooflights	2.2	N/A	N/A	N/A

2b Envelope elements (better than typically expected values are flagged with a subsequent (!))				
Name	Net area [m ²]	U-Value [W/m ² K]		
Exposed wall: Walls (1)	33.76	0.12 (!)		
Sheltered wall: Walls (2)	3.9	0.11 (!)		
Party wall: Party Wall (1)	53.34	0 (!)		
Exposed roof: Roof (1)	81	0.12		

2c Openings (better than typically expected values are flagged with a subsequent (!))				
Name Area [m ²] Orientation Frame factor U-Value [W/m				
West Windows/Door, Glazinf	35	West	0.7	0.9 (!)
Windows/Door				

	dging (better than typically expect				
Building part 1 - Main Dwelling: Thermal bridging calculated from linear thermal transmittances for each junction					
Main element	Psi value [W/mK]	Drawing / reference			
External wall	E1: Steel lintel with perforated steel base plate	Government-approved scheme	0.5		
External wall	E3: Sill	Government-approved scheme	0.04		
External wall	E4: Jamb	Government-approved scheme	0.05		
External wall	E7: Party floor between dwellings (in blocks of flats)	Government-approved scheme	0.07		

Main element	Junction detail	Source	Psi value [W/mK]	Drawing / reference
External wall	E16: Corner (normal)	Government-approved scheme	0.09	
External wall	E18: Party wall between dwellings	Government-approved scheme	0.06	

3 Air permeability (better than typically expected values are flagged with a subsequent (!))			
Maximum permitted air permeability at 50Pa	8 m ³ /hm ²		
Dwelling air permeability at 50Pa	4 m ³ /hm ² , Measured value	OK	
Air permeability test certificate reference			

4 Space heating		
Main heating system 1: Heat pump with radiators or underfloor heating - Electricity		
Efficiency	270.6%	
Emitter type	Radiators	
Flow temperature	45°C	
System type	Heat Pump	
Manufacturer	Grant Engineering (UK) Ltd	
Model	AERONA3	
Commissioning		
Secondary heating system: N/A		
Fuel	N/A	
Efficiency	N/A	
Commissioning		

5 Hot water		
Cylinder/store - type: Cylinder		
Capacity	200 litres	
Declared heat loss	1.65 kWh/day	
Primary pipework insulated	Yes	
Manufacturer		
Model		
Commissioning		
Waste water heat recovery system 1 - type: N/A		
Efficiency		
Manufacturer		
Model		

6 Controls		
Main heating 1 - type: Time and temperature zone control by arrangement of plumbing and electrical services		
Function		
Ecodesign class		
Manufacturer		
Model		
Water heating - type: Cylinder thermostat and HW separately timed		
Manufacturer		
Model		

7 Lighting		
Minimum permitted light source efficacy	75 lm/W	
Lowest light source efficacy	75 lm/W	OK
External lights control	N/A	

8 Mechanical ventilation		
System type: N/A		
Maximum permitted specific fan power	N/A	
Specific fan power	N/A	N/A
Minimum permitted heat recovery	N/A	
efficiency		
Heat recovery efficiency	N/A	N/A
Manufacturer/Model		
Commissioning		

9 Local generation		
Technology type: Photovoltaic system		
Peak power	0.75 kWp	
Orientation	South	
Pitch	30°	
Overshading	None or very little	
Manufacturer		
MCS certificate		
10 Heat networks		
N/A		,
11 Supporting documentary evidence		
Documentary evidence identified in 11.1	and 11.2 is needed to confirm the data values used for any	
calculations undertaken, manufacturer de	eclarations made, and tests performed as reflected in this	
"As built" BREL Compliance Report are	correct.	
	umentary evidence) schedules the minimum	
documentary evidence required.	,	
1	key stages during construction (guidance within Approved	
	B) that confirms the products identified in this BREL	
	dwelling, and workmanship is of sufficient quality to support	
the calculated values claimed in 2a		
i i i caiculateu values cialificu ili za	10 Zu.	
12 Declarations		
a. Assessor Declaration		
a. Assessor Declaration This declaration by the assessor is co	nfirmation that the contents of this BREL Compliance Report	
a. Assessor Declaration This declaration by the assessor is co	nfirmation that the contents of this BREL Compliance Report ed upon the design and construction information submitted for	
a. Assessor Declaration This declaration by the assessor is coare a true and accurate reflection bas	·	
a. Assessor Declaration This declaration by the assessor is coare a true and accurate reflection bas this dwelling for the purpose of carrying	ed upon the design and construction information submitted for	
a. Assessor Declaration This declaration by the assessor is coare a true and accurate reflection bas this dwelling for the purpose of carrying evidence (identified in 11.1 and 11.2)	ed upon the design and construction information submitted for ng out the assessment, and that the supporting documentary pursuant to Part L of the Building Regulations 2010 (as	
a. Assessor Declaration This declaration by the assessor is coare a true and accurate reflection bas this dwelling for the purpose of carrying evidence (identified in 11.1 and 11.2)	ed upon the design and construction information submitted for gout the assessment, and that the supporting documentary	
a. Assessor Declaration This declaration by the assessor is coare a true and accurate reflection bas this dwelling for the purpose of carrying evidence (identified in 11.1 and 11.2)	ed upon the design and construction information submitted for ng out the assessment, and that the supporting documentary pursuant to Part L of the Building Regulations 2010 (as	
a. Assessor Declaration This declaration by the assessor is coare a true and accurate reflection bas this dwelling for the purpose of carrying evidence (identified in 11.1 and 11.2) amended) has been reviewed in the co	ed upon the design and construction information submitted for ng out the assessment, and that the supporting documentary pursuant to Part L of the Building Regulations 2010 (as	
a. Assessor Declaration This declaration by the assessor is coare a true and accurate reflection bas this dwelling for the purpose of carrying evidence (identified in 11.1 and 11.2)	ed upon the design and construction information submitted for agout the assessment, and that the supporting documentary pursuant to Part L of the Building Regulations 2010 (as ourse of preparing this BREL Compliance Report.	
a. Assessor Declaration This declaration by the assessor is coare a true and accurate reflection bas this dwelling for the purpose of carrying evidence (identified in 11.1 and 11.2) amended) has been reviewed in the co	ed upon the design and construction information submitted for agout the assessment, and that the supporting documentary pursuant to Part L of the Building Regulations 2010 (as ourse of preparing this BREL Compliance Report.	
a. Assessor Declaration This declaration by the assessor is coare a true and accurate reflection bas this dwelling for the purpose of carrying evidence (identified in 11.1 and 11.2) amended) has been reviewed in the co	ed upon the design and construction information submitted for ag out the assessment, and that the supporting documentary pursuant to Part L of the Building Regulations 2010 (as ourse of preparing this BREL Compliance Report. Assessor ID:	
a. Assessor Declaration This declaration by the assessor is coare a true and accurate reflection bas this dwelling for the purpose of carrying evidence (identified in 11.1 and 11.2) amended) has been reviewed in the co	ed upon the design and construction information submitted for agout the assessment, and that the supporting documentary pursuant to Part L of the Building Regulations 2010 (as ourse of preparing this BREL Compliance Report.	
a. Assessor Declaration This declaration by the assessor is coare a true and accurate reflection bas this dwelling for the purpose of carrying evidence (identified in 11.1 and 11.2) amended) has been reviewed in the co	ed upon the design and construction information submitted for ag out the assessment, and that the supporting documentary pursuant to Part L of the Building Regulations 2010 (as ourse of preparing this BREL Compliance Report. Assessor ID:	
a. Assessor Declaration This declaration by the assessor is coare a true and accurate reflection bas this dwelling for the purpose of carrying evidence (identified in 11.1 and 11.2) amended) has been reviewed in the co	ed upon the design and construction information submitted for ag out the assessment, and that the supporting documentary pursuant to Part L of the Building Regulations 2010 (as ourse of preparing this BREL Compliance Report. Assessor ID: Date:	
a. Assessor Declaration This declaration by the assessor is coare a true and accurate reflection bas this dwelling for the purpose of carrying evidence (identified in 11.1 and 11.2) amended) has been reviewed in the co	ed upon the design and construction information submitted for ag out the assessment, and that the supporting documentary pursuant to Part L of the Building Regulations 2010 (as ourse of preparing this BREL Compliance Report. Assessor ID: Date:	
a. Assessor Declaration This declaration by the assessor is considered as true and accurate reflection based this dwelling for the purpose of carrying evidence (identified in 11.1 and 11.2) amended) has been reviewed in the considered assessment of the considered according to the specifications.	ed upon the design and construction information submitted for ag out the assessment, and that the supporting documentary pursuant to Part L of the Building Regulations 2010 (as ourse of preparing this BREL Compliance Report. Assessor ID: Date: mation that the dwelling has been constructed and completed in this BREL Compliance Report, and that photographic	
a. Assessor Declaration This declaration by the assessor is considered as true and accurate reflection based this dwelling for the purpose of carrying evidence (identified in 11.1 and 11.2) amended) has been reviewed in the considered assessment of the considered according to the specifications.	ed upon the design and construction information submitted for ag out the assessment, and that the supporting documentary pursuant to Part L of the Building Regulations 2010 (as ourse of preparing this BREL Compliance Report. Assessor ID: Date:	
a. Assessor Declaration This declaration by the assessor is considered as true and accurate reflection based this dwelling for the purpose of carrying evidence (identified in 11.1 and 11.2) amended) has been reviewed in the considered assessment of the considered according to the specifications.	ed upon the design and construction information submitted for ag out the assessment, and that the supporting documentary pursuant to Part L of the Building Regulations 2010 (as ourse of preparing this BREL Compliance Report. Assessor ID: Date: mation that the dwelling has been constructed and completed in this BREL Compliance Report, and that photographic	
a. Assessor Declaration This declaration by the assessor is considered as true and accurate reflection based this dwelling for the purpose of carrying evidence (identified in 11.1 and 11.2) amended) has been reviewed in the considered assessment of the considered according to the specifications.	ed upon the design and construction information submitted for ag out the assessment, and that the supporting documentary pursuant to Part L of the Building Regulations 2010 (as ourse of preparing this BREL Compliance Report. Assessor ID: Date: mation that the dwelling has been constructed and completed in this BREL Compliance Report, and that photographic	

Date:

Name:

Approved Document L1 2021 Edition, England assessed by Array SAP 10 program, Array

Date: Sat 16 Mar 2024 13:25:37

Project Information			
Assessed By	Giovanni Maurizi	Building Type	Flat, Semi-detached
OCDEA Registration	EES/022694	Assessment Date	2024-03-16

Dwelling Details			
Assessment Type	As built	Total Floor Area	81 m ²
Site Reference	Flat 24	Plot Reference	Flat 24 Be Lean
Address			

Client Details	
Name	Abbas Datoo
Company	n/a
Address	1a , Croydon, CR2 6EA

1a Target emission rate and dwelling emission	rate	
Fuel for main heating system	Electricity	
Target carbon dioxide emission rate	13.3 kgCO ₂ /m ²	
Dwelling carbon dioxide emission rate	4.25 kgCO ₂ /m ²	OK
1b Target primary energy rate and dwelling pri	mary energy	
Target primary energy	70.76 kWh _{PE} /m ²	
Dwelling primary energy	44.7 kWh _{PE} /m ²	OK
1c Target fabric energy efficiency and dwelling	g fabric energy efficiency	
Target fabric energy efficiency	37.1 kWh/m ²	
Dwelling fabric energy efficiency	36.6 kWh/m ²	OK

2a Fabric U-values				
Element	Maximum permitted average U-Value [W/m²K]	Dwelling average U-Value [W/m²K]	Element with highest individual U-Value	
External walls	0.26	0.12	Walls (1) (0.12)	OK
Party walls	0.2	0	Party Wall (1) (0)	N/A
Curtain walls	1.6	0	N/A	N/A
Floors	0.18	N/A	N/A	N/A
Roofs	0.16	0.12	Roof (1) (0.12)	OK
Windows, doors,	1.6	0.9	West Windows/Door (0.9)	OK
and roof windows				
Rooflights	2.2	N/A	N/A	N/A

2b Envelope elements (better than typically expected values are flagged with a subsequent (!))			
Name	Net area [m ²]	U-Value [W/m ² K]	
Exposed wall: Walls (1)	33.76	0.12 (!)	
Sheltered wall: Walls (2)	3.9	0.11 (!)	
Party wall: Party Wall (1)	53.34	0 (!)	
Exposed roof: Roof (1)	81	0.12	

2c Openings (better than typically expected values are flagged with a subsequent (!))					
Name Area [m²] Orientation Frame factor U-Value [W/m²K					
West Windows/Door, Glazinf	35	West	0.7	0.9 (!)	
Windows/Door					

	dging (better than typically expect			h junction
Building part 1 - Main Dwelling: Thermal bridging calculated from linear thermal transmittances for each junction Main element Junction detail Source Psi value [W/mK] reference				
External wall	E1: Steel lintel with perforated steel base plate	Government-approved scheme	0.5	
External wall	E3: Sill	Government-approved scheme	0.04	
External wall	E4: Jamb	Government-approved scheme	0.05	
External wall	E7: Party floor between dwellings (in blocks of flats)	Government-approved scheme	0.07	

Main element	Junction detail	Source	Psi value [W/mK]	Drawing / reference
External wall	E16: Corner (normal)	Government-approved scheme	0.09	
External wall	E18: Party wall between dwellings	Government-approved scheme	0.06	

3 Air permeability (better than typically expected values are flagged with a subsequent (!))			
Maximum permitted air permeability at 50Pa 8 m³/hm²			
Dwelling air permeability at 50Pa 4 m³/hm², Measured value OK			
Air permeability test certificate reference			

4 Space heating			
Main heating system 1: Heat pump with	radiators or underfloor heating - Electricity		
Efficiency	270.6%		
Emitter type	Radiators		
Flow temperature	45°C		
System type	Heat Pump		
Manufacturer	Grant Engineering (UK) Ltd		
Model	AERONA3		
Commissioning			
Secondary heating system: N/A			
Fuel	N/A		
Efficiency	N/A		
Commissioning			

5 Hot water				
Cylinder/store - type: Cylinder	Cylinder/store - type: Cylinder			
Capacity	200 litres			
Declared heat loss	1.65 kWh/day			
Primary pipework insulated	Yes			
Manufacturer				
Model				
Commissioning				
Waste water heat recovery system 1 - type: N/A				
Efficiency				
Manufacturer				
Model				

0.000				
6 Controls				
Main heating 1 - type: Time and tempera	ature zone control by arrangement of plumbing and electrical services			
Function				
Ecodesign class				
Manufacturer				
Model				
Water heating - type: Cylinder thermostat and HW separately timed				
Manufacturer				
Model				

7 Lighting		
Minimum permitted light source efficacy	75 lm/W	
Lowest light source efficacy	75 lm/W	OK
External lights control	N/A	

8 Mechanical ventilation			
System type: N/A			
Maximum permitted specific fan power N/A			
Specific fan power	N/A	N/A	
Minimum permitted heat recovery	N/A		
efficiency			
Heat recovery efficiency	N/A	N/A	
Manufacturer/Model			
Commissioning			

9 Local generation N/A

10 Heat networks N/A

Documentary evidence identified in 11.1 and 11.2 is needed to confirm the data values used for any calculations undertaken, manufacturer declarations made, and tests performed as reflected in this "As built" BREL Compliance Report are correct. 11.1 SAP Conventions, Appendix 1 (documentary evidence) schedules the minimum documentary evidence required.

11.2 Indicative photographic evidence of key stages during construction (guidance within Approved Document L, Volume 1 – Appendix B) that confirms the products identified in this BREL Compliance Report are used in this dwelling, and workmanship is of sufficient quality to support the calculated values claimed in 2a to 2d.

12 Declarations			
a. Assessor Declaration			
This declaration by the assessor is confirmation that the contents of this BREL Compliance Report are a true and accurate reflection based upon the design and construction information submitted for this dwelling for the purpose of carrying out the assessment, and that the supporting documentary evidence (identified in 11.1 and 11.2) pursuant to Part L of the Building Regulations 2010 (as amended) has been reviewed in the course of preparing this BREL Compliance Report.			
Signed:	Assessor ID:		
Name:	Date:		
b. Client Declaration			
This declaration by the client is confirmation that the dwelling according to the specifications set out in this BREL Complievidence of key stages, as described in 11.2, has been pro-	ance Report, and that photographic		
Signed:	Organisation:		
Name:	Date:		

Approved Document L1 2021 Edition, England assessed by Array SAP 10 program, Array

Date: Sat 16 Mar 2024 13:25:36

Project Information				
Assessed By	Giovanni Maurizi	Building Type	Flat, Semi-detached	
OCDEA Registration	EES/022694	Assessment Date	2024-03-16	

Dwelling Details			
Assessment Type	As built	Total Floor Area	77 m ²
Site Reference	Flat 25	Plot Reference	Flat 25 Baseline
Address			

Client Details	
Name	Abbas Datoo
Company	n/a
Address	1a , Croydon, CR2 6EA

1a Target emission rate and dwelling emission	rate			
Fuel for main heating system	Electricity			
Target carbon dioxide emission rate	16.7 kgCO ₂ /m ²			
Dwelling carbon dioxide emission rate	9.32 kgCO ₂ /m ²	OK		
1b Target primary energy rate and dwelling primary energy				
Target primary energy	89.08 kWh _{PE} /m ²			
Dwelling primary energy	96.65 kWh _{PE} /m ²	FAIL		
1c Target fabric energy efficiency and dwelling	fabric energy efficiency			
Target fabric energy efficiency	57.8 kWh/m ²			
Dwelling fabric energy efficiency	113.9 kWh/m ²	FAIL		

2a Fabric U-values				
Element	Maximum permitted average U-Value [W/m²K]	Dwelling average U-Value [W/m²K]	Element with highest individual U-Value	
External walls	0.26	0.26	Walls (1) (0.26)	OK
Party walls	0.2	0	Party Wall (1) (0)	N/A
Curtain walls	1.6	0	N/A	N/A
Floors	0.18	N/A	N/A	N/A
Roofs	0.16	0.16	Roof (1) (0.16)	ОК
Windows, doors,	1.6	1.6	West Windows/Door (1.6)	OK
and roof windows				
Rooflights	2.2	N/A	N/A	N/A

2b Envelope elements (better than typically expected values are flagged with a subsequent (!))			
Name	Net area [m ²]	U-Value [W/m ² K]	
Exposed wall: Walls (1)	39.135	0.26	
Sheltered wall: Walls (2)	3.9	0.22	
Party wall: Party Wall (1)	53.34	0 (!)	
Exposed roof: Roof (1)	77	0.16	

2c Openings (better than typically expected values are flagged with a subsequent (!))				
Name	Area [m ²]	Orientation	Frame factor	U-Value [W/m ² K]
West Windows/Door, Glazinf	6.25	West	0.7	1.6
Windows/Door				
West Windows/Door, Glazinf	3.75	West	0.7	1.6
Windows/Door				
West Windows/Door, Glazinf	3.75	West	0.7	1.6
Windows/Door				
West Windows/Door, Glazinf	8.375	West	0.7	1.6
Windows/Door				
East Windows/Door, Glazinf	3.75	East	0.7	1.6
Windows/Door				
East Windows/Door, Glazinf	3.75	East	0.7	1.6
Windows/Door				

2d Thermal bridging (better than typically expected values are flagged with a subsequent (!)) Building part 1 - Main Dwelling: SAP default y-value (0.2 W/m²K) used for thermal bridging

3 Air permeability (better than typically expected values are flagged with a subsequent (!))			
Maximum permitted air permeability at 50Pa 8 m³/hm²			
Dwelling air permeability at 50Pa	8 m ³ /hm ² , Measured value	OK	
Air permeability test certificate reference			

4 Space heating			
Main heating system 1: Heat pump with	radiators or underfloor heating - Electricity		
Efficiency	259.1%		
Emitter type	Radiators		
Flow temperature	45°C		
System type	Heat Pump		
Manufacturer	Grant Engineering (UK) Ltd		
Model	AERONA3		
Commissioning			
Secondary heating system: N/A			
Fuel	N/A		
Efficiency	N/A		
Commissioning			

5 Hot water		
Cylinder/store - type: Cylinder		
Capacity	200 litres	
Declared heat loss	1.65 kWh/day	
Primary pipework insulated	Yes	
Manufacturer		
Model		
Commissioning		
Waste water heat recovery system 1 - type: N/A		
Efficiency		
Manufacturer		
Model		

6 Controls		
Main heating 1 - type: Time and temperature zone control by arrangement of plumbing and electrical services		
Function		
Ecodesign class		
Manufacturer		
Model		
Water heating - type: Cylinder thermostat and HW separately timed		
Manufacturer		
Model		

7 Lighting		
Minimum permitted light source efficacy	75 lm/W	
Lowest light source efficacy	75 lm/W	OK
External lights control	N/A	

8 Mechanical ventilation		
System type: N/A		
Maximum permitted specific fan power	N/A	
Specific fan power	N/A	N/A
Minimum permitted heat recovery	N/A	
efficiency		
Heat recovery efficiency	N/A	N/A
Manufacturer/Model		
Commissioning		

9 Local generation
9 Local generation
N/A

10 Heat networks	
N/A	

11 Supporting documentary evidence Documentary evidence identified in 11.1 and 11.2 is needed to confirm the data values used for any calculations undertaken, manufacturer declarations made, and tests performed as reflected in this "As built" BREL Compliance Report are correct. 11.1 SAP Conventions, Appendix 1 (documentary evidence) schedules the minimum

documentary evidence required. 11.2 Indicative photographic evidence of key stages during construction (guidance within Approved

Document L, Volume 1 – Appendix B) that confirms the products identified in this BREL Compliance Report are used in this dwelling, and workmanship is of sufficient quality to support

the calculated values claimed in 2a to 2d.				
12 Declarations				
a. Assessor Declaration				
This declaration by the assessor is confirmation that the contents of this BREL Compliance Report are a true and accurate reflection based upon the design and construction information submitted for this dwelling for the purpose of carrying out the assessment, and that the supporting documentary evidence (identified in 11.1 and 11.2) pursuant to Part L of the Building Regulations 2010 (as amended) has been reviewed in the course of preparing this BREL Compliance Report.				
Signed:	Assessor ID:			
Name:	Date:			
b. Client Declaration				
This declaration by the client is confirmation that the dwelli according to the specifications set out in this BREL Compli evidence of key stages, as described in 11.2, has been pro	ance Report, and that photographic			
Signed:	Organisation:			
Name:	Date:			

Approved Document L1 2021 Edition, England assessed by Array SAP 10 program, Array

Date: Sat 16 Mar 2024 13:25:36

Project Information					
Assessed By	Giovanni Maurizi	Building Type	Flat, Semi-detached		
OCDEA Registration	EES/022694	Assessment Date	2024-03-16		

Dwelling Details	welling Details					
Assessment Type	As built	Total Floor Area	77 m ²			
Site Reference	Flat 25	Plot Reference	Flat 25 Be Green			
Address		•	•			

Client Details		
Name	Abbas Datoo	
Company	n/a	
Address	1a , Croydon, CR2 6EA	

1a Target emission rate and dwelling emission	rate			
Fuel for main heating system	Electricity			
Target carbon dioxide emission rate	13.58 kgCO ₂ /m ²			
Dwelling carbon dioxide emission rate	3.25 kgCO ₂ /m ²	OK		
1b Target primary energy rate and dwelling primary energy				
Target primary energy	72.33 kWh _{PE} /m ²			
Dwelling primary energy	33.48 kWh _{PE} /m ²	OK		
1c Target fabric energy efficiency and dwelling fabric energy efficiency				
Target fabric energy efficiency	37.3 kWh/m ²			
Dwelling fabric energy efficiency	36.7 kWh/m ²	OK		

2a Fabric U-values	a Fabric U-values						
Element	Maximum permitted average U-Value [W/m²K]	Dwelling average U-Value [W/m²K]	Element with highest individual U-Value				
External walls	0.26	0.12	Walls (1) (0.12)	OK			
Party walls	0.2	0	Party Wall (1) (0)	N/A			
Curtain walls	1.6	0	N/A	N/A			
Floors	0.18	N/A	N/A	N/A			
Roofs	0.16	0.12	Roof (1) (0.12)	ОК			
Windows, doors, and roof windows	1.6	0.9	West Windows/Door (0.9)	ОК			
Rooflights	2.2	N/A	N/A	N/A			

2b Envelope elements (better than typically expected values are flagged with a subsequent (!))			
Name	Net area [m ²]	U-Value [W/m ² K]	
Exposed wall: Walls (1)	35.76	0.12 (!)	
Sheltered wall: Walls (2)	3.9	0.11 (!)	
Party wall: Party Wall (1)	53.34	0 (!)	
Exposed roof: Roof (1)	77	0.12	

2c Openings (better than typically exp	c Openings (better than typically expected values are flagged with a subsequent (!))				
Name	Area [m ²]	Orientation	Frame factor	U-Value [W/m ² K]	
West Windows/Door, Glazinf	33	West	0.7	0.9 (!)	
Windows/Door					

2d Thermal bridging (better than typically expected values are flagged with a subsequent (!))					
Building part 1 - Main Dwelling: Thermal bridging calculated from linear thermal transmittances for each junction Main element Junction detail Source Psi value [W/mK] reference					
External wall	E1: Steel lintel with perforated steel base plate	Government-approved scheme	0.5		
External wall	E3: Sill	Government-approved scheme	0.04		
External wall	E4: Jamb	Government-approved scheme	0.05		
External wall	E7: Party floor between dwellings (in blocks of flats)	Government-approved scheme	0.07		

Main element	Junction detail	Source	Psi value [W/mK]	Drawing / reference
External wall	E16: Corner (normal)	Government-approved scheme	0.09	
External wall	E18: Party wall between dwellings	Government-approved scheme	0.06	

3 Air permeability (better than typically expected values are flagged with a subsequent (!))			
Maximum permitted air permeability at 50Pa	8 m ³ /hm ²		
Dwelling air permeability at 50Pa	4 m ³ /hm ² , Measured value	OK	
Air permeability test certificate reference			

4 Space heating		
Main heating system 1: Heat pump with radiators or underfloor heating - Electricity		
Efficiency	269.2%	
Emitter type	Radiators	
Flow temperature	45°C	
System type	Heat Pump	
Manufacturer	Grant Engineering (UK) Ltd	
Model	AERONA3	
Commissioning		
Secondary heating system: N/A		
Fuel	N/A	
Efficiency	N/A	
Commissioning		

5 Hot water		
Cylinder/store - type: Cylinder		
Capacity	200 litres	
Declared heat loss	1.65 kWh/day	
Primary pipework insulated	Yes	
Manufacturer		
Model		
Commissioning		
Waste water heat recovery system 1 - type: N/A		
Efficiency		
Manufacturer		
Model		

6 Controls		
Main heating 1 - type: Time and temperature zone control by arrangement of plumbing and electrical services		
Function		
Ecodesign class		
Manufacturer		
Model		
Water heating - type: Cylinder thermostat and HW separately timed		
Manufacturer		
Model		

7 Lighting		
Minimum permitted light source efficacy	75 lm/W	
Lowest light source efficacy	75 lm/W	OK
External lights control	N/A	

8 Mechanical ventilation		
System type: N/A		
Maximum permitted specific fan power	N/A	
Specific fan power	N/A	N/A
Minimum permitted heat recovery	N/A	
efficiency		
Heat recovery efficiency	N/A	N/A
Manufacturer/Model		
Commissioning		

9 Local generation		
Technology type: Photovoltaic system		
Peak power	0.75 kWp	
Orientation	South	
Pitch	30°	
Overshading	None or very little	
Manufacturer		
MCS certificate		
10 Heat networks		
N/A		,
11 Supporting documentary evidence		
Documentary evidence identified in 11.1	and 11.2 is needed to confirm the data values used for any	
calculations undertaken, manufacturer de	eclarations made, and tests performed as reflected in this	
"As built" BREL Compliance Report are	correct.	
	umentary evidence) schedules the minimum	
documentary evidence required.	,	
1	key stages during construction (guidance within Approved	
	B) that confirms the products identified in this BREL	
	dwelling, and workmanship is of sufficient quality to support	
the calculated values claimed in 2a		
i i i caiculateu values cialificu ili za	10 Zu.	
12 Declarations		
a. Assessor Declaration		
a. Assessor Declaration This declaration by the assessor is co	nfirmation that the contents of this BREL Compliance Report	
a. Assessor Declaration This declaration by the assessor is co	nfirmation that the contents of this BREL Compliance Report ed upon the design and construction information submitted for	
a. Assessor Declaration This declaration by the assessor is coare a true and accurate reflection bas	·	
a. Assessor Declaration This declaration by the assessor is coare a true and accurate reflection bas this dwelling for the purpose of carrying	ed upon the design and construction information submitted for	
a. Assessor Declaration This declaration by the assessor is coare a true and accurate reflection bas this dwelling for the purpose of carrying evidence (identified in 11.1 and 11.2)	ed upon the design and construction information submitted for ng out the assessment, and that the supporting documentary pursuant to Part L of the Building Regulations 2010 (as	
a. Assessor Declaration This declaration by the assessor is coare a true and accurate reflection bas this dwelling for the purpose of carrying evidence (identified in 11.1 and 11.2)	ed upon the design and construction information submitted for gout the assessment, and that the supporting documentary	
a. Assessor Declaration This declaration by the assessor is coare a true and accurate reflection bas this dwelling for the purpose of carrying evidence (identified in 11.1 and 11.2)	ed upon the design and construction information submitted for ng out the assessment, and that the supporting documentary pursuant to Part L of the Building Regulations 2010 (as	
a. Assessor Declaration This declaration by the assessor is coare a true and accurate reflection bas this dwelling for the purpose of carrying evidence (identified in 11.1 and 11.2) amended) has been reviewed in the co	ed upon the design and construction information submitted for ng out the assessment, and that the supporting documentary pursuant to Part L of the Building Regulations 2010 (as	
a. Assessor Declaration This declaration by the assessor is coare a true and accurate reflection bas this dwelling for the purpose of carrying evidence (identified in 11.1 and 11.2)	ed upon the design and construction information submitted for agout the assessment, and that the supporting documentary pursuant to Part L of the Building Regulations 2010 (as ourse of preparing this BREL Compliance Report.	
a. Assessor Declaration This declaration by the assessor is coare a true and accurate reflection bas this dwelling for the purpose of carrying evidence (identified in 11.1 and 11.2) amended) has been reviewed in the co	ed upon the design and construction information submitted for agout the assessment, and that the supporting documentary pursuant to Part L of the Building Regulations 2010 (as ourse of preparing this BREL Compliance Report.	
a. Assessor Declaration This declaration by the assessor is coare a true and accurate reflection bas this dwelling for the purpose of carrying evidence (identified in 11.1 and 11.2) amended) has been reviewed in the co	ed upon the design and construction information submitted for ag out the assessment, and that the supporting documentary pursuant to Part L of the Building Regulations 2010 (as ourse of preparing this BREL Compliance Report. Assessor ID:	
a. Assessor Declaration This declaration by the assessor is coare a true and accurate reflection bas this dwelling for the purpose of carrying evidence (identified in 11.1 and 11.2) amended) has been reviewed in the co	ed upon the design and construction information submitted for agout the assessment, and that the supporting documentary pursuant to Part L of the Building Regulations 2010 (as ourse of preparing this BREL Compliance Report.	
a. Assessor Declaration This declaration by the assessor is coare a true and accurate reflection bas this dwelling for the purpose of carrying evidence (identified in 11.1 and 11.2) amended) has been reviewed in the co	ed upon the design and construction information submitted for ag out the assessment, and that the supporting documentary pursuant to Part L of the Building Regulations 2010 (as ourse of preparing this BREL Compliance Report. Assessor ID:	
a. Assessor Declaration This declaration by the assessor is coare a true and accurate reflection bas this dwelling for the purpose of carrying evidence (identified in 11.1 and 11.2) amended) has been reviewed in the co	ed upon the design and construction information submitted for ag out the assessment, and that the supporting documentary pursuant to Part L of the Building Regulations 2010 (as ourse of preparing this BREL Compliance Report. Assessor ID: Date:	
a. Assessor Declaration This declaration by the assessor is coare a true and accurate reflection bas this dwelling for the purpose of carrying evidence (identified in 11.1 and 11.2) amended) has been reviewed in the co	ed upon the design and construction information submitted for ag out the assessment, and that the supporting documentary pursuant to Part L of the Building Regulations 2010 (as ourse of preparing this BREL Compliance Report. Assessor ID: Date:	
a. Assessor Declaration This declaration by the assessor is considered as true and accurate reflection based this dwelling for the purpose of carrying evidence (identified in 11.1 and 11.2) amended) has been reviewed in the considered assessment of the considered according to the specifications.	ed upon the design and construction information submitted for ag out the assessment, and that the supporting documentary pursuant to Part L of the Building Regulations 2010 (as ourse of preparing this BREL Compliance Report. Assessor ID: Date: mation that the dwelling has been constructed and completed in this BREL Compliance Report, and that photographic	
a. Assessor Declaration This declaration by the assessor is considered as true and accurate reflection based this dwelling for the purpose of carrying evidence (identified in 11.1 and 11.2) amended) has been reviewed in the considered assessment of the considered according to the specifications.	ed upon the design and construction information submitted for ag out the assessment, and that the supporting documentary pursuant to Part L of the Building Regulations 2010 (as ourse of preparing this BREL Compliance Report. Assessor ID: Date:	
a. Assessor Declaration This declaration by the assessor is considered as true and accurate reflection based this dwelling for the purpose of carrying evidence (identified in 11.1 and 11.2) amended) has been reviewed in the considered assessment of the considered according to the specifications.	ed upon the design and construction information submitted for ag out the assessment, and that the supporting documentary pursuant to Part L of the Building Regulations 2010 (as ourse of preparing this BREL Compliance Report. Assessor ID: Date: mation that the dwelling has been constructed and completed in this BREL Compliance Report, and that photographic	
a. Assessor Declaration This declaration by the assessor is considered as true and accurate reflection based this dwelling for the purpose of carrying evidence (identified in 11.1 and 11.2) amended) has been reviewed in the considered assessment of the considered according to the specifications.	ed upon the design and construction information submitted for ag out the assessment, and that the supporting documentary pursuant to Part L of the Building Regulations 2010 (as ourse of preparing this BREL Compliance Report. Assessor ID: Date: mation that the dwelling has been constructed and completed in this BREL Compliance Report, and that photographic	

Date:

Name:

Approved Document L1 2021 Edition, England assessed by Array SAP 10 program, Array

Date: Sat 16 Mar 2024 13:25:36

Project Information			
Assessed By	Giovanni Maurizi	Building Type	Flat, Semi-detached
OCDEA Registration	EES/022694	Assessment Date	2024-03-16

Dwelling Details			
Assessment Type	As built	Total Floor Area	77 m ²
Site Reference	Flat 25	Plot Reference	Flat 25 Be Lean
Address			

Client Details	
Name	Abbas Datoo
Company	n/a
Address	1a , Croydon, CR2 6EA

1a Target emission rate and dwelling emission	rate	
Fuel for main heating system	Electricity	
Target carbon dioxide emission rate	13.58 kgCO ₂ /m ²	
Dwelling carbon dioxide emission rate	4.35 kgCO ₂ /m ²	OK
1b Target primary energy rate and dwelling prin	nary energy	
Target primary energy	72.33 kWh _{PE} /m ²	
Dwelling primary energy	45.83 kWh _{PE} /m ²	OK
1c Target fabric energy efficiency and dwelling	fabric energy efficiency	
Target fabric energy efficiency	37.3 kWh/m ²	
Dwelling fabric energy efficiency	36.7 kWh/m ²	OK

2a Fabric U-values				
Element	Maximum permitted average U-Value [W/m²K]	Dwelling average U-Value [W/m²K]	Element with highest individual U-Value	
External walls	0.26	0.12	Walls (1) (0.12)	OK
Party walls	0.2	0	Party Wall (1) (0)	N/A
Curtain walls	1.6	0	N/A	N/A
Floors	0.18	N/A	N/A	N/A
Roofs	0.16	0.12	Roof (1) (0.12)	OK
Windows, doors,	1.6	0.9	West Windows/Door (0.9)	OK
and roof windows				
Rooflights	2.2	N/A	N/A	N/A

2b Envelope elements (better than typically expected values are flagged with a subsequent (!))		
Name	Net area [m ²]	U-Value [W/m ² K]
Exposed wall: Walls (1)	35.76	0.12 (!)
Sheltered wall: Walls (2)	3.9	0.11 (!)
Party wall: Party Wall (1)	53.34	0 (!)
Exposed roof: Roof (1)	77	0.12

2c Openings (better than typically expected values are flagged with a subsequent (!))				
Name	Area [m ²]	Orientation	Frame factor	U-Value [W/m ² K]
West Windows/Door, Glazinf	33	West	0.7	0.9 (!)
Windows/Door				

	dging (better than typically expect Main Dwelling: Thermal bridging ca			hiunation
Main element	Junction detail	Source	Psi value [W/mK]	Drawing / reference
External wall	E1: Steel lintel with perforated steel base plate	Government-approved scheme	0.5	
External wall	E3: Sill	Government-approved scheme	0.04	
External wall	E4: Jamb	Government-approved scheme	0.05	
External wall	E7: Party floor between dwellings (in blocks of flats)	Government-approved scheme	0.07	

Main element	Junction detail	Source	Psi value [W/mK]	Drawing / reference
External wall	E16: Corner (normal)	Government-approved scheme	0.09	
External wall	E18: Party wall between dwellings	Government-approved scheme	0.06	

3 Air permeability (better than typically expected values are flagged with a subsequent (!))		
Maximum permitted air permeability at 50Pa	8 m ³ /hm ²	
Dwelling air permeability at 50Pa	4 m ³ /hm ² , Measured value	OK
Air permeability test certificate reference		

4 Space heating			
Main heating system 1: Heat pump wit	Main heating system 1: Heat pump with radiators or underfloor heating - Electricity		
Efficiency	269.2%		
Emitter type	Radiators		
Flow temperature	45°C		
System type	Heat Pump		
Manufacturer	Grant Engineering (UK) Ltd		
Model	AERONA3		
Commissioning			
Secondary heating system: N/A			
Fuel	N/A		
Efficiency	N/A		
Commissioning			

5 Hot water		
Cylinder/store - type: Cylinder		
Capacity	200 litres	
Declared heat loss	1.65 kWh/day	
Primary pipework insulated	Yes	
Manufacturer		
Model		
Commissioning		
Waste water heat recovery system 1 - type: N/A		
Efficiency		
Manufacturer		
Model		

6 Controls			
Main heating 1 - type: Time and tempera	Main heating 1 - type: Time and temperature zone control by arrangement of plumbing and electrical services		
Function			
Ecodesign class			
Manufacturer			
Model			
Water heating - type: Cylinder thermostat and HW separately timed			
Manufacturer			
Model			

7 Lighting		
Minimum permitted light source efficacy	75 lm/W	
Lowest light source efficacy	75 lm/W	OK
External lights control	N/A	

8 Mechanical ventilation		
System type: N/A		
Maximum permitted specific fan power	N/A	
Specific fan power	N/A	N/A
Minimum permitted heat recovery	N/A	
efficiency		
Heat recovery efficiency	N/A	N/A
Manufacturer/Model		
Commissioning		

9 Local generation N/A

10 Heat networks N/A

11 Supporting documentary evidence Documentary evidence identified in 11.1 and 11.2 is needed to confirm the data values used for any calculations undertaken, manufacturer declarations made, and tests performed as reflected in this "As built" BREL Compliance Report are correct. 11.1 SAP Conventions, Appendix 1 (documentary evidence) schedules the minimum

documentary evidence required. 11.2 Indicative photographic evidence of key stages during construction (guidance within Approved

Document L, Volume 1 – Appendix B) that confirms the products identified in this BREL Compliance Report are used in this dwelling, and workmanship is of sufficient quality to support

the calculated values claimed in 2a to 2d.		
12 Declarations		
a. Assessor Declaration		
This declaration by the assessor is confirmation that the contents of this BREL Compliance Report are a true and accurate reflection based upon the design and construction information submitted for this dwelling for the purpose of carrying out the assessment, and that the supporting documentary evidence (identified in 11.1 and 11.2) pursuant to Part L of the Building Regulations 2010 (as amended) has been reviewed in the course of preparing this BREL Compliance Report.		
Signed:	Assessor ID:	
Name:	Date:	
b. Client Declaration		
This declaration by the client is confirmation that the dwelling has been constructed and completed according to the specifications set out in this BREL Compliance Report, and that photographic evidence of key stages, as described in 11.2, has been provided to the Assessor for this dwelling.		
Signed:	Organisation:	
Name:	Date:	