


EXISTING FIRST FLOOR PLAN
1:50

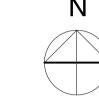


Notes	Responsibility is not accepted for errors made by others in scaling from this drawing. All construction information should be taken from figured dimensions only.      Note: Any discrepancies are to be reported to the architect.      This drawing is copyright.      Existing live above and below ground services unknown. Contractor to establish location of existing live services prior to commencement.
Existing Materials	Concrete double roman roof tiles Roof lights Stone & render walls Reconstituted stone garden walls Closed board timber fence White uPVC windows and doors



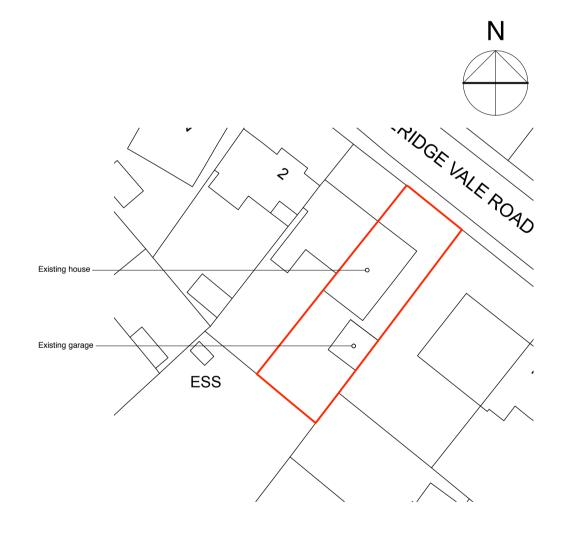
0 5 10 15 20 25 M

0 10 20 30 40 50 M Scale 1:1250





EXISTING LOCATION PLAN
1:1250



EXISTING SITE LAYOUT PLAN
1:500

