

EXISTING

PROPOSED

JOHANNA MOLINEUS ARCHITECTS	© 2024 Johanna Molineus Architects Ltd	revisions	scale	drawn / checked by	date
22 GREAT CHAPEL STREET	Do not scale dimensions from drawing. Check all dimensions on site prior to commencement of work. Do not copy or use this drawing without written consent.	P1: 240408: Planning 1	1:50 @A3	SM/JM	April
LONDON W1F 8FR	Issue or publication does not convey or imply grant of licence. If the drawing exceeds the quantities in any way the architects		0 1000 2000	issue	revision
0207 734 8320	are to be informed before work is commenced. Drawing to be read in conjunction with structural engineer's			Information	P1
info@johannamolineus.com	drawings and specification.		Millimeters (mm)		

Timber panelled french door with double glazing and fixed, side lights. Painted white.

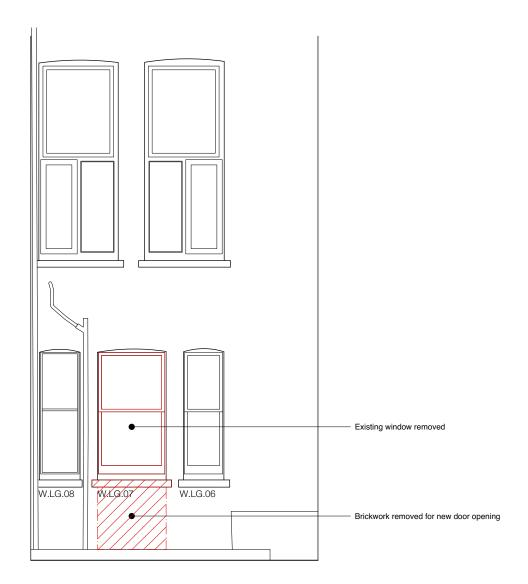
pril 2024

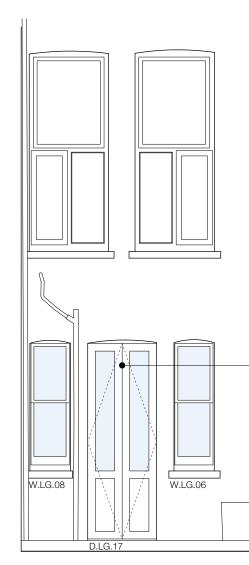
/ision

project 20 Palace Court

client S. Stewart drawing title Elevation E - D.LG.18

drawing no. 344.20 900






EXISTING

PROPOSED

JOHANNA MOLINEUS ARCHITECTS	© 2024 Johanna Molineus Architects Ltd	revisions	scale	drawn / checked by	date
	Do not scale dimensions from drawing. Check all dimensions on site prior to commencement of work.	P1: 240408: Planning 1	1:50	SM/JM	April 2024
22 GREAT CHAPEL STREET	Do not copy or use this drawing without written consent.		@A3		
LONDON W1F 8FR	Issue or publication does not convey or imply grant of licence. If the drawing exceeds the quantities in any way the architects		0 1000 2000	issue	revision
0207 734 8320	are to be informed before work is commenced.			Information	P1
info@johannamolineus.com	drawings and specification.		Millimeters (mm)		

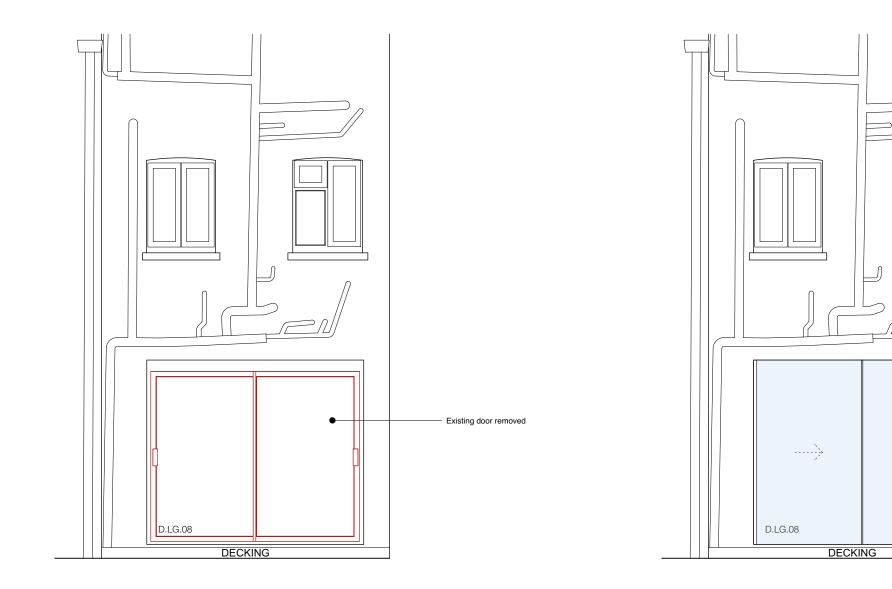


ril 2024

project 20 Palace Court

client S. Stewart drawing title Elevation G - D.LG.17

drawing no. 344.20 901



EXISTING

PROPOSED

JOHANNA MOLINEUS ARCHITECTS	© 2024 Johanna Molineus Architects Ltd	revisions	scale	drawn / checked by	date
	Do not scale dimensions from drawing. Check all dimensions on site prior to commencement of work.	P1: 240408: Planning 1	1:50	SM/JM	April 2024
22 GREAT CHAPEL STREET	Do not copy or use this drawing without written consent.		@A3		
LONDON W1F 8FR	Issue or publication does not convey or imply grant of licence. If the drawing exceeds the quantities in any way the architects		0 1000 2000	issue	revision
0207 734 8320	are to be informed before work is commenced. Drawing to be read in conjunction with structural engineer's			Information	P1
info@johannamolineus.com	drawings and specification.		Millimeters (mm)		



- New 2 part glazed sliding door to existing opening

oril 2024

20 Palace Court

client S. Stewart

project

drawing title Elevation F - D.LG.08

> drawing no. 344.20 902